

### भारत सरकार Government of India विद्र्युत मंत्रालय Ministry of Power उत्तर क्षेत्रीय विद्र्युत समिति Northern Regional Power Committee

सं. उक्षेविस/ वाणिज्यिक/ 209/ आर पी सी (61वीं)/2022/ 568-615

दिनाँक: 19, जनवरी, 2023

सेवा में / То,

उ.क्षे.वि.स. के सभी सदस्य (संलग्न सूचीनुसार) Members of NRPC (As per List)

### विषय: उत्तर क्षेत्रीय विद्युत समिति की 61<sup>वीं</sup> बैठक का कार्यवृत । Subject: 61<sup>st</sup> meeting of Northern Regional Power Committee – MoM

महोदय / Sir,

उत्तर क्षेत्रीय विद्युत समिति की 61<sup>वीं</sup> बैठक दिनांक **26<sup>th</sup> दिसंबर , 2022** को **1100** बजे विडियो कोंफ्रेंसिंग के माध्यम से आयोजित की गयी थी । बैठक का कार्यवृत संलग्न है। यह उ.क्षे.वि.स. की वेबसाइट (http://164.100.60.165/) पर भी उपलब्ध है।

The 61<sup>st</sup> meeting of Northern Regional Power Committee (NRPC) was held at **1100 Hrs** on **26<sup>th</sup> December, 2022** via video conferencing. MoM of the same is attached herewith. The same is also available on NRPC Sectt. website (<u>http://164.100.60.165/</u>).

> भवदीय Yours faithfully,

(नरेश भंडारी) (Naresh Bhandari) सदस्य सचिव Member Secretary

#### List of NRPC Members

- 1. Chairperson, Northern Regional Power Committee & CMD, Delhi Transco Limited (DTL), Shakti Sadan, Kotla Marg, New Delhi-110002
- 2. MD, PTCUL, Dehradun-248001, (Fax- 0135-2764496)
- 3. MD, UPPTCL, Lucknow-226001, (Fax-0522-2287792)
- 4. CMD, RRVPNL, Jaipur-302005, (Fax -01412740168)
- 5. Member (GO&D), CEA, New Delhi, (Fax-011-26108834)
- 6. CMD, PSTCL, Patiala-147001, (Fax-0175-2307779)
- 7. Commissioner/Secretary, PDD, J&K, Jammu, (Fax-0191- 2545447/ 01942452352)
- 8. Managing Director, HVPN Ltd, Panchkula -134109 (Fax-0172-2560640)
- 9. Chairman, BBMB, Chandigarh-160019, (Fax-0172-2549857/2652820)
- 10. Chief Engineer, UT of Chandigarh, Chandigarh-160066, (Fax-0172-2637880)
- 11. Managing Director, DTL, New Delhi-110002, (Fax-011-23234640)
- 12. General Manager, SLDC, DTL, New Delhi-110002, (Fax-011-23221069)
- 13. Managing Director, IPGCL, New Delhi-110002, (Fax-011-23275039)
- 14. Chief Engineer (SO&C), SLDC, HVPNL, Panipat, (Fax-0172-2560622/2585266)
- 15. Managing Director, HPGCL, Panchkula-134109, (Fax-0172-5022400)
- 16. Representative of DHBVNL (Haryana Discom)
- 17. Managing Director, HPSEB Ltd, Shimla -171004 (Fax-0177-2658984)
- 18. Managing Director, HPPTC Ltd, Himfed Bhawan, Shimla-171005, (Fax-0177-2832384)
- 19. Managing Director, HPSLDC, HP State Load Despatch Authority, Totu, Shimla, (Fax-0177-2837649)
- 20. Managing Director, J&K State Power Dev. Corp., Srinagar, J&K, (Fax-0194-2500145)
- 21. Chairman and Managing Director, PSPCL, Patiala-147001, (Fax-0175-2213199)
- 22. Chief Engineer (LD), SLDC, Heerapur, Jaipur-302024, (Fax-0141-2740920)
- 23. CMD, RRVUNL, Jaipur-302005, (Fax-0141-2740633)
- 24. Representative of JVVNL (Rajasthan Discom)
- 25. Managing Director, SLDC, UPPTCL, Lucknow-226001, (Fax-0522-2287792)
- 26. Managing Director, UPRVUNL, Lucknow-226001, (Fax-0522-2288410)
- 27. Representative of MVVNL (UP Discom)
- 28. Managing Director, SLDC, PTCUL, Rishikesh, (Fax-0135-2451160)
- 29. Managing Director, UJVNL, Dehradun-248001, (Fax-0135-2763507)
- 30. Managing Director, UPCL, Dehradun-248001, (Fax-0135-2768867/2768895)
- 31. Director (Technical), NHPC, Faridabad-121003, (Fax-0129-2258025)
- 32. Director (Finance), NPCIL, Mumbai-400094, (Fax-022-25563350)
- 33. Director (Commercial), NTPC, New Delhi-110003, (Fax-011-24368417)
- 34. Representative of CTUIL, Gurgaon-122001
- 35. CMD, SJVNL, New Delhi, (Fax-011-41659218/0177-2660011)
- 36. Director (Technical), THDC, Rishikesh-249201, (Fax-0135-2431519)
- 37. Director (Commercial), POSOCO, New Delhi-110016, (Fax-011-26560190)
- 38. ED, NRLDC, New Delhi-110016, (Fax-011-26853082)
- 39. CEO, Aravali Power Company Pvt. Ltd., NOIDA, (Fax-0120-2591936)
- 40. CEO, Jhajjar Power Ltd., Haryana, (Fax-01251-270105)
- 41. Representative of Lanco Anpara Power Ltd., (Fax-124-4741024)
- 42. Station Director, Rosa Power Supply Company Ltd., (Fax-05842-300003)
- 43. Director and head regulatory and POWER Sale, JSW Energy Ltd., New Delhi (Fax- 48178740)
- 44. COO, Adani Power Rajasthan Ltd., Ahmedabad-380006 (Fax No- 07925557176)
- 45. COO, Talwandi Sabo Power Ltd. Distt: Mansa, Punjab-151302(Fax: 01659248083)
- 46. MD, Lalitpur Power Generation Company Ltd., Noida-201301(Fax: 01204045100/555, 2543939/40)
- 47. Director (Commercial & Operations), PTC India Ltd., New Delhi (Fax- 01141659144,41659145)
- 48. CEO, Nabha Power Limited, (Fax: 01762277251 / 01724646802)
- 49. Representative of Prayagraj Power Generation Co. Ltd.
- 50. Representative of Greenko Budhil Hydro Power Private Limited (Member IPP<1000 MW)
- 51. Representative of TPDDL (Delhi Private Discom)

#### **Special Invitee:**

- i. Member Secretary, WRPC, Mumbai-400 093.
- ii. Member Secretary, SRPC, Bangalore-560 009
- iii. Member Secretary, ERPC, Kolkata-700 033.
- iv. Member Secretary, NERPC, Shillong-793 003.
  - v. RE generators/Holding companies as per mail list.

### Content

A.1	Approval of MoM of 60th NRPC meeting 1
A.2	Disbursement of encashed CBG amount to DICs pending settlement of legal disputes on relinquishment charges (agenda by CTUIL)
A.3	Draft guidelines on manpower adequacy for SLDCs (agenda by GM Division, CEA)
A.4	Transmission system for evacuation of power from Rajasthan REZ Ph-IV (Part-2:7.5GW) (Jaisalmer/Barmer Complex) (agenda by CTU)
A.5	Installation/reshuffling programme of 33 KV shunt capacitor banks at various GSS of RVPN (agenda by RVPN)
A.6	Insulator cleaning and replacement of damaged insulators/porcelain insulator with polymer insulators (agenda by NRLDC)
A.7	Large forecast errors and deviations in NR solar generation due to fog (agenda by NRLDC)

### <u>उत्तरी क्षेत्रीय विद्युत समिति की 61<sup>वीं</sup> बैठक</u> <u>61<sup>st</sup> MEETING OF NORTHERN REGIONAL POWER COMMITTEE</u>

### Time & Date of NRPC meeting: 11:00 HRS; 26 December 2022

### Venue: Video Conferencing

### **Minutes of Meeting**

The meeting was started with an opening remark from Chairperson, NRPC & CMD DTL. Chairperson, NRPC emphasised that the need of the hour is to prepare for the ongoing foggy and winter season and to maintain the voltage profile and reactive power management. He also instructed the state utilities to take necessary steps to minimise tripping due to fog and smog in this winter season.

Adding to it, MS NRPC highlighted that a number of lines are opened due to high voltage conditions. He also emphasised to take adequate measures to prevent unprecedented tripping due to fog. He also informed the forum that NRLDC/Grid-India had already issued letter in this regard to member utilities to take precautionary measures in this regard.

MS, NRPC touched upon the issue of curtailment in western Rajasthan for around 3 weeks due to delay in commissioning of transmission network with generation in place. He appreciated CTU for their efforts in taking up the issue and their proposal for SPS. He also thanked CMD, RVPN for efforts done by RVPN in implementation of SPS at Bikaner.

MS, NRPC also touched upon the new DSM Regulations came into effect from 05.12.2022. He highlighted that the DSM Regulations, 2022 aims at ensuring that all grid connected entities adhere to schedules and that deviations should only be inadvertent to be managed by the system operator through Ancillary Services.

### A.1 Approval of MoM of 60th NRPC meeting

- A.1.1 EE (P&SS), NRPC apprised the forum that minutes of 60<sup>th</sup> NRPC meeting (held on 30.11.2022) has been issued vide letter dtd. 08.12.2022. No comment has been received till the date.
- A.1.2 Hence, forum approved the minutes as issued.

# A.2 Disbursement of encashed CBG amount to DICs pending settlement of legal disputes on relinquishment charges (agenda by CTUIL)

- A.2.1 EE (P&SS), NRPC apprised the forum that CTUIL, in his letter dated 14.12.2022 (Annexure-I) apprised to NRPC Sectt. that in line with CERC order dated 08.03.2019 passed in petition No. 92/MP/ 2015, CTU calculated relinquishment charges for LTAs relinquished by various generators and uploaded the same on its website from time to time. However, the relinquishment charges computed and notified by CTU in line with above CERC Order dated 08.03.2019 in Petition No. 92/MP/2015 was disputed by more than 20 relinquishing IPPs, who had filed appeals in APTEL which are pending adjudication. In view of pending disputes and GST issues concerning the raising invoices, CTU issued demand letters to concerned relinquishing LTA customers pending disposal of appeals in APTEL.
- A.2.2 During the proceedings in the matter, APTEL vide its order dated 08.10.2020 in appeal no. 251 of 2019, had restrained CTU from raising invoices with respect to the relinquishment charges during pendency of similar appeals except where insolvency proceedings are faced by the generators. All the appeals on the relinquishment charges are yet to be decided as on date and matter is being pursued by CTU. Further, where the IPPs are undergoing insolvency proceedings, CTU had filed claims before RPs/Liquidators for recovery of relinquishment charges.
- A.2.3 Meanwhile, CTU encashed the CBGs of some of the IPPs who have abandoned their projects or undergoing insolvency proceedings and the encashed BG amount of approx. Rs 400 Crores was kept in FDs since the legal proceedings on relinquishment charges are still to be concluded and the BG amount may have to be refunded to IPPs along with interest in case of judgements in their favour in future.
- A.2.4 The status of relinquishment charges and treatment of encashed BG amount has been reviewed in recent 42<sup>nd</sup> SRPC meeting held in Jun'22 and it was desired by the state utilities of SRPC that the BG amount be disbursed to all the DICs pending settlement of disputes on relinquishment charges. CTU informed that it is common money of all the five regions and cannot be given state-wise or region-wise and hence it needs to be taken up with all the RPCs for their consent. CTU further informed that, in case the BG amount is disbursed to the DICs in the pool and disputes are settled in favour of the relinquishing IPPs later, the amount so disbursed in the pool shall be collected from respective DICs along with interest to refund to the IPPs. Hence, CTU requested for deliberation on the above and provide consent on disbursing the encashed BG amount to the DICs in the pool with the conditions mentioned above.
- A.2.5 CTU representative apprised the forum that the matter has been deliberated in 59th NRPC meeting wherein it was decided that DICs of NR may submit comments regarding the agenda to CTU with copy to NRPC in one month (i.e by 30 November 2022). However, no comments have been received from DICs of NR in this regard.

- A.2.6 He added that the issue was already deliberated in ERPC, NERPC and WRPC meetings apart from SRPC. In NERPC meeting, all the NERPC constituents opined that this particular encashed CBG amount may be retained with the CTU for the time being, until the outcome of appeal filed by various generators in APTEL come wherein ERPC and WRPC in their meetings opined that the matter may be discussed in respective CCM (Commercial Sub-Committee).
- A.2.7 In the meeting, views were asked from states, however, no comment received.
- A.2.8 MS, NRPC stated that since the matter is subjudice to APTEL, any decision on the instant matter may not be tenable. He added that since the matter pertains to all pan India level, the same may be taken up by CTU as an agenda in NPC Forum.
- A.2.9 SE, NRPC endorsed the views of MS, NRPC and suggested that status quo may be maintained.
- A.2.10 CTU accepted the views of MS, NRPC and stated that in case the BG amount is disbursed to the DICs in the pool and disputes are settled in favour of the relinquishing IPPs later, then return of amount with interest may be difficult.
- A.2.11 Accordingly, it was decided to maintain status quo. CTU was requested to take up the agenda in next NPC meeting.

### A.3 Draft guidelines on manpower adequacy for SLDCs (agenda by GM Division, CEA)

- A.3.1 EE (P&SS), NRPC apprised the forum that GM Division, CEA in its letter dated 14.12.2022 informed that the meeting was taken by Secretary (P) with CEA and GCI (erstwhile POSOCO) on 30.11.2022 to discuss draft guidelines on manpower adequacy for SLDCs. Draft guidelines for strengthening of SLDCs in India is attached as Annexure-II.
- A.3.2 MS, NRPC stated that since the matter pertains to all RPCs, the same could be taken up as an agenda and to be discussed on NPC Forum.
- A.3.3 Representative from Punjab deliberated that provision regarding performance based incentive as well as Certification Retainer-ship Amount to the employees of SLDCs is missing in the draft guidelines and need to be included. He also added that cyber security is a crucial issue of the hour, however, the manpower strength (2-4 personnel) mentioned in guideline is quite less. He also suggested that certification exam should be conducted twice a year.
- A.3.4 In response to this, MS NRPC stated that the incentive to system operators will surely boost their morale. He highlighted that NRLDC gets performance based incentive. As the work of SLDCs are similar to NRLDC, SLDCs may also have performance based incentive. He further added that manpower requirement for cyber security could be increased.

- A.3.5 In charge, NRLDC stated that earlier a letter was sent to states for short term posting in different SLDCs/RLDCs. However, states have not shown much interest in this regard. He emphasized that the constituent SLDCs may comment on the recommended number-of human resources in a SLDC and deployment of system operators from one SLDC to other for short term exposure. Regarding performance linked incentives, he suggested that states may approach their respective SERCs. He mentioned that certificate link incentive is not provided in NRLDC. However, NRLDC employees get performance based incentive.
- A.3.6 MS, NRPC suggested to change the categories of SLDCs (Large, Medium and Small) to Established SLDCs (Large+Medium) and Emerging SLDCs.
- A.3.7 UPSLDC representative apprised the forum that due to lack of ring-fencing in SLDCs, the system operators are usually transferred /promoted to other sub-companies despite possessing certification of Basic/Specialist/Intermediate/Advance level which leads to shortage of experienced manpower in SLDCs. He further added that due to the large transmission network under big states, a large manpower is required to coordinate with RLDC, related litigations, SCADA mapping, energy and accounting of injecting entities, tripping analysis and facilitating shutdowns in real-time. He requested that minimum posting for a tenure of three years should be made mandatory for any official posted in SLDC.
- A.3.8 MS, NRPC endorsed the opinion of UPSLDC. He further added that certification is must within 6 months and retention of 3 years should be mandatory.
- A.3.9 After deliberation, GM Division, CEA was requested to take up the agenda in next NPC meeting.
- A.3.10 It was also decided that this agenda may be discussed in upcoming OCC meeting also.
   If any other additional view comes there, same shall be communicated to GM Division, CEA.

### A.4 Transmission system for evacuation of power from Rajasthan REZ Ph-IV (Part-2:7.5GW) (Jaisalmer/Barmer Complex) (agenda by CTU)

- A.4.1 EE (P&SS), NRPC apprised the forum that CTU vide mail dtd. 19.12.2022 has proposed scheme for transmission system for evacuation of power from Rajasthan REZ Ph-IV (Part-2:7.5GW) (Jaisalmer/ Barmer Complex). The scheme is attached as Annexure-III.
- A.4.2 CTU representative apprised that the above scheme has been discussed in NR Joint study meeting held on 05.12.2022, and 13th CMETS-WR meeting held on 07.12.2022.
- A.4.3 The scheme is also discussed & agreed in the 14<sup>th</sup> CMETS-NR meeting held on 23.12.2022.

- A.4.4 He apprised that northern region remain surplus in winters and particularly in afternoon.
   Therefore, scheme has been proposed for power evacuation to WR along with BESS.
   50% wind generation has been assumed in the planning.
- A.4.5 MS, NRPC enquired regarding the reason behind the high cost required for the transmission system and cost breakup. He also added that since the transmission system is designed to supply power to WR from NR, the same could have been planned by HVDC system with better controllability and comparatively lesser cost.
- A.4.6 Rajasthan representative also emphasized the need of HVDC in inter-regional power flow.
- A.4.7 CTU representative clarified that the transmission system which were planned in Phase-III were in hybrid mode (AC+DC). A similar kind of phasing is being done in Phase-IV also. He added that AC system have lesser gestation period (24 months) than HVDC system (42 months). In first part of Ph-IV, AC system is envisaged for RE generation envisaged by 2025, which is about 24 months from now/stage of award. In Ph-IV subsequent parts, HVDC is planned for next phase Hybrid RE generation (2026-27) from Barmer complex.
- A.4.8 MS, NRPC also touched upon the 50 percent wind dispatch in planning by CTU. He also enquired the possible evacuation constraints and the issues that may arise in case BESS doesnot come up.
- A.4.9 CTU representative clarified that the 50 percent dispatch for wind was kept considering past trends of the wind in the region. However, an inherent margin is kept to take care of the eventualities. Further, proposed transmission system is planned for net dispatch RE capacity (7.5 GW) after accounting for BESS. In case BESS (3 GWh) as planned comes up, more RE can be integrated (about 10.5 GW).
- A.4.10 In charge, NRLDC requested that commissioning of STATCOMS may also be done in matching with RE generation.
- A.4.11 With above deliberation, forum approved the scheme as proposed by CTU with a note that for future inter-regional projects may be planned in hybrid mode (AC+DC) for better control.

# A.5 Installation/reshuffling programme of 33 KV shunt capacitor banks at various GSS of RVPN (agenda by RVPN)

A.5.1 EE (P&SS), NRPC apprised that RVPN has submitted DPR along with justification note and methodology to NRPC Sectt. vide letter dtd. 10.11.2022 for technical approval for PSDF grant for installation/re-shuffling of 33 KV shunt capacitor banks at various GSS of RVPN in Ajmer (22 X 5.43 MVAR), Jaipur (29 x 5.43 MVAR) and Jodhpur (50 x 5.43 MVAR) zones. Proposal is attached as **Annexure-IV.** 

- A.5.2 He added that installation of 548.43 MVAR (101 X 5.43 MVAR) capacitor banks and diversion of 59.73 MVAR (11X 5.43 MVAR) capacitor banks to newly identified locations has been proposed by RVPN. The proposal has been discussed on 03.11.2022 in a meeting with RVPN, NRPC Officials and NRLDC and in physical meeting dated 21.12.2022 of NRPC Sectt. with RVPN.
- A.5.3 MS, NRPC asked RVPN regarding the utilisation of already installed capacitors in Rajasthan. RVPN representative stated that nearly 95% of capacitors are in use. Some capacitors are being shifted to upcoming GSS substations.
- A.5.4 Forum accorded technical approval to RVPN for the above proposal.

# A.6 Insulator cleaning and replacement of damaged insulators/porcelain insulator with polymer insulators (agenda by NRLDC)

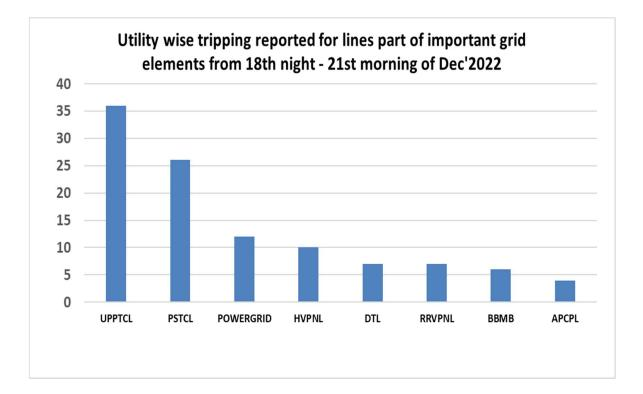
- A.6.1 NRLDC representative stated that the importance of carrying out insulator cleaning and replacement of damaged insulators was discussed in the 199th 202nd OCC meetings and 58th -60th NRPC meetings. Northern Regional power transmission lines especially those close to NCR are exposed to the high pollution levels along their routes. Such pollution levels with the onset of the winter season and foggy weather conditions lead to the frequent tripping and finally to breakdown and long outages of the transmission lines. These outages make the grid vulnerable, thereby endangering the grid reliability and security.
- A.6.2 Therefore, in order to avoid/mitigate tripping of lines during foggy (smog) weather in winter season, preventive actions like cleaning/washing of insulators, replacement of conventional insulators with polymer insulators have been recommended and are being taken every year.
- A.6.3 This being a regular activity, all the transmission licensees in the Northern Region are being requested in monthly OCC and NRPC meetings to update line wise data for insulator replacement and cleaning in the format attached as **Annexure-V**. Same has also been requested vide NRLDC mail dated 09.11.2022 and 14.11.2022 to provide the latest status.
- A.6.4 Details have been received from some of the utilities such as POWERGRID, HP, PSTCL, RVPN, DTL (Annexure-VI). However, no details received from UPPTCL, HVPNL, BBMB, etc.
- A.6.5 Even after insulator cleaning and replacement work carried out by utilities, number of tripping are also being observed in real-time especially during pre-dominant fog hours especially of lines for which insulator cleaning has not been reported to NRLDC. Such frequent tripping are big challenge in ensuring safe and secure operation of grid and also reduce life of transmission lines due to frequent flashovers/ trippings.
- A.6.6 NRLDC representative highlighted that these line tripping are apart from the lines already opened to manage high voltage. Since around 40-60 EHV lines are opened to control high voltage on daily basis and further 40-50 lines are tripping during fog timings, it becomes really challenging for the system operator to ensure safe and reliable grid operation. Moreover, these figures are only for lines for which switching codes are issued

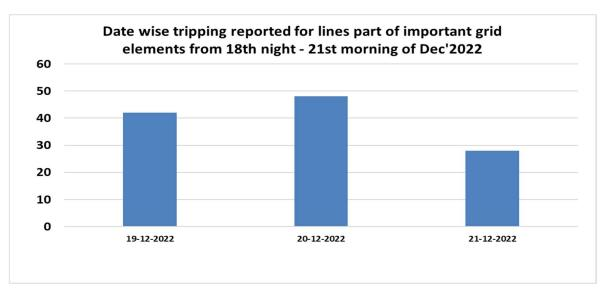
by NRLDC. Apart from these lines, there are numerous other intrastate lines which are opened on high voltage or trip during fog conditions which are not monitored at RLDC level.

A.6.7 Snapshot of fog observed on 20.12.2022 at 05:00hrs as presented in the meeting is shown below:



A.6.8 It was mentioned that on 20.12.2022, due to tripping of EHV lines on fog, generation at Bara (UP) (Around 350 MW: 01 Unit tripped) and Jhajjar (APCPL) (All 03 Units Tripped) was effected. Moreover, around 150 MW Load loss in Haryana was reported due to multiple element tripping at 220kV Panipat.



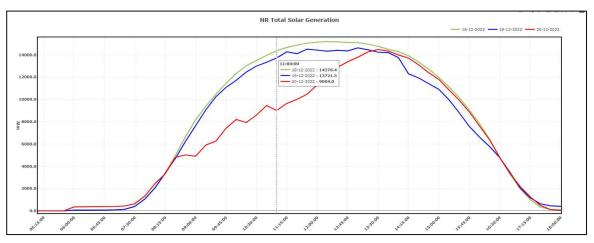


- A.6.9 Further, following lines have tripped for three times during last 3 days (18th night 21st morning):
  - 220 KV Mandola(PG)-Gopalpur(DTL) (DTL) Ckt-1
  - 400 KV Aligarh-Muradnagar\_1 (UP) Ckt-1
  - 400 KV Muktsar-Makhu (PS) Ckt-2
  - 400 KV Aligarh-Sikandrabad (UP) Ckt-1
  - 400 KV Harduaganj -Sikandrabad (UP) Ckt-1
  - 400 KV Muktsar-Makhu (PS) Ckt-1
  - 400 KV Jhajjar(APCPL)-Mundka(DV) (APCL) Ckt-2
  - 400 KV Bawana(DV)-Maharanibagh(PG) (DTL) Ckt-2
- A.6.10 CGM (I/C), NRLDC stated that numerous tripping were reported in Northern region during last one-two week during fog timings. Such tripping also lead to generation loss at Bara (SPS operation on two days), IGSTPP Jhajjar and load loss as well. During last two winter seasons, fog related tripping were slightly on the lower side, however number of tripping are being reported this year especially in Punjab and UP.
- A.6.11 Since this phenomenon is observed every year, therefore actions are required at utility level on long-term basis such as insulator replacement from porcelain insulator to polymer insulator apart from short term activity such as washing and cleaning of insulators.
- A.6.12 APCPL lines were taken under shutdown for diversion works, and it was expected that cleaning/ washing activity would have been carried out, but still lines have tripped during fog hours.
- A.6.13 All concerned transmission licensees were once again requested to review insulator cleaning/ washing activities and replacement of porcelain insulators by polymer insulators at their end and further plan for such activities on priority in the lines reportedly tripping during fog hours.
- A.6.14 PSTCL representative stated that they have carried out maintenance activity for 400kV Makhu-Muktsar ckt-2, however insulator damage are being observed near fault location and the same is being investigated.

- A.6.15 POWERGRID representative stated that for lines which are opened on high voltage, code may be provided so that maintenance activities can be carried out during day-time.
- A.6.16 NRLDC representative stated that all the maintenance activities are planned activities therefore, shutdown as well as maintenance including manpower allocation should be planned well in advance. NRLDC is also issuing shutdown on opportunity basis to other utility in case shutdown is availed by one utility. It was also highlighted that generally lines are opened during night and taken back in service during morning hours when voltages are in limits.
- A.6.17 MS NRPC stated that NRLDC is already providing shutdown on opportunity basis. However, as POWERGRID has mentioned that there are some lines which remain opened for full day, POWERGRID may identify such lines which remained open full day frequently and the matter may be further discussed.
- A.6.18 All the members were requested to prioritize line cleaning/ washing activities and furnish status on monthly basis to NRPC/ NRLDC.

# A.7 Large forecast errors and deviations in NR solar generation due to fog (agenda by NRLDC)

- A.7.1 NRLDC representative stated that Scheduling for renewable energy sources at NRLDC level is being done as per CERC 'Procedure for implementation of framework on Forecasting, Scheduling and Imbalance Handling for Renewable Energy generating station including power parks based on wind and solar at inter-state level'.
- A.7.2 RE generators need to provide the forecast to the concerned RLDC which may be based on their own forecast or RLDCs forecast as per the format mentioned as 'Annex-II' in the CERC procedure. RE Generators may prepare their schedule based on the forecast done by RLDC or their own forecast. Any commercial impact on account of deviation from schedule based on the forecast chosen by the wind and solar generator shall be borne by the respective generator. RE generators supplying power under LTA/MTOA are allowed to revise their schedule effective from 4th time block, the first being the time-block in which notice was given.
- A.7.3 On 20.12.2022, the solar generation in Northern region was on the lower side as compared to previous days. From the plot shown below it can be seen that there was maximum difference of around 4-5GW in solar generation w.r.t. previous two days.



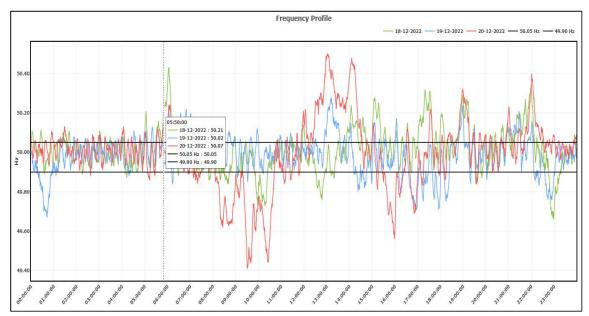
A.7.4 From the table shown below, it can also be seen that the % error was on the higher side during morning time (0800-1400 hrs) on 20.12.2022. Such large errors in forecast are big challenge to system operators in managing the frequency within the prescribed IEGC band.

Installed Capacit y (MW)	Average Error as compared with schedule (Act-Schd) *100/AVC	% of time error is more than 15% as compared with schedule	Average Error as compared with forecast (Act-Frcst) *100/AVC	% of time error is more than 15% as compared with forecast
11300.5	22.12%	52.97%	22.23%	52.08%

Note: above error data is average data for 0800-1400hrs of 20.12.2022.

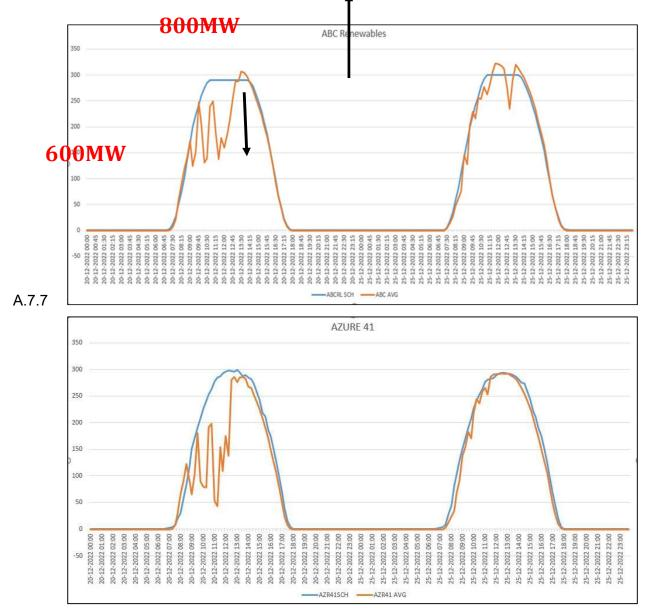
Details are attached as Annexure-VII.

A.7.5 Due to such large differences in actual generation w.r.t. scheduled generation, continuous low frequency operation of grid (minimum of 49.41Hz) was observed on 20.12.2022 during morning hours (09:31 hrs) as shown below. Moreover, as the generation reached its maximum value around 1300 hrs, high frequency (50.50Hz) operation was also observed on the same day as shown below:

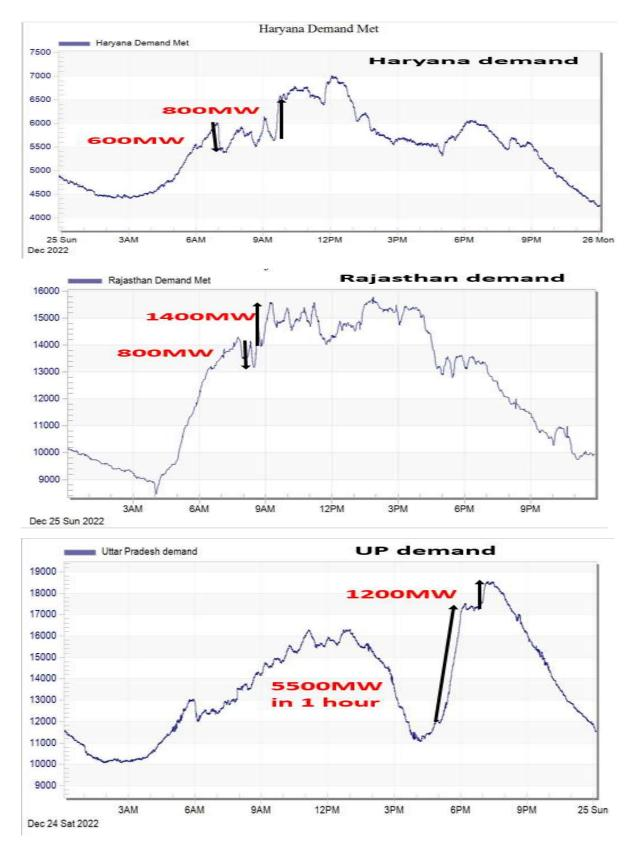


A.7.6 With increasing renewable penetration such large forecast errors may prove to be detrimental for secure grid operation and requires preventive actions. Some plots of difference between actual generation and day head forecast of different plants was presented in the meeting and shown below:

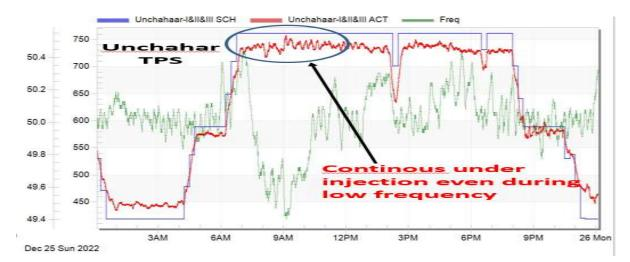
#### 61st NRPC Meeting (26th December 2022)–MoM

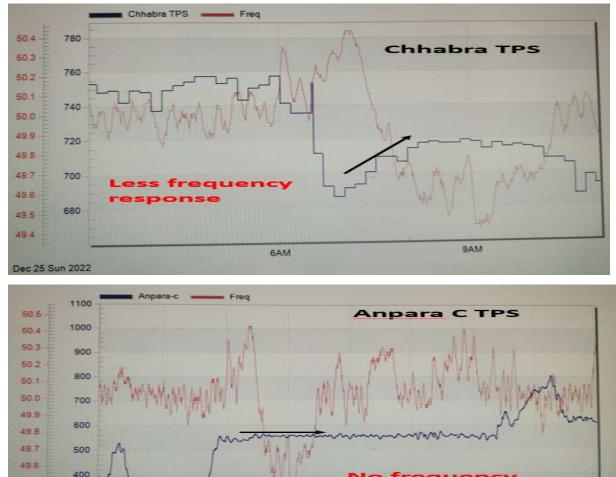


- A.7.8 As per latest information available with NRLDC, solar developers are not including fog forecast in their generation forecast which is leading to huge difference on fog days. NRLDC representative added that NRLDC would be taking up the matter separately with ISTS solar developers.
- A.7.9 CGM(I/C), NRLDC stated that two actions are required from solar developer end i.e. better forecasting of solar generation including for foggy days and also quick revision in schedule in case of any change in weather scenario so that system operator has sufficient time margin for taking necessary generation balancing action.
- A.7.10 No solar developer was available for comments in NRPC meeting.
- A.7.11 It was also discussed that in real-time also, drawing utilities should try and maintain their drawls as close to schedule as possible, avoid large connection/ disconnection of loads and generators should provide primary frequency response mandated as per IEGC regulation 5.2(g).
- A.7.12 Plots were presented for Haryana, Rajasthan and UP for 25 Dec 2022 and it was mentioned that there is margin for further reduction in sudden connection/ disconnection of demand for these states.



A.7.13 It was also mentioned that some generators are not providing desired primary frequency response which is desirable to ensure that the grid frequency remains within IEGC band. Sample plots for Unchahar TPS, Anpara-C and Chhabra TPS were presented in the meeting.





A.7.14 CGM(I/C) NRLDC representative that following actions are required at utility level for ensuring safe and secure operation of grid:

9AM

6AM

49.5

49.4

300

25 Sun

3AM

• Generators should provide primary frequency response mandated as per IEGC regulation

12PM

3PM

6PM

9PM

26 Mo

• Drawing utilities should try and maintain their drawls as close to schedule as possible, avoid large connection/ disconnection of loads

- UFR load shedding set at 49.4 Hz was reported on 20th Dec 2022 against the actual minimum frequency of 49.41 Hz. All states need to share the UFR load shedding details and check for any mal-operation.
- For timing generally for which ancillary support is provided, utilities try and avoid any overdrawl, which is collectively leading to underdrawl from the grid and high frequency operation of the grid during ancillary support time. Such actions should be avoided.

There was discussion in NRPC forum regarding the changes in grid operation activity at generator and SLDC level with newly implemented DSM regulations. Generators and SLDCs expressed concerns being faced at their end since effectiveness of new DSM regulations.

- A.7.15 CGM(I/C) NRLDC stated that Grid-India would be submitting their feedback with Hon'ble CERC regarding issues being observed in grid operation with new DSM regulations.
- A.7.16 NRPC forum noted concerns highlighted by members.

\*\*\*\*\*

Annexure I

### सेंट्रल ट्रांसमिशन यूटिलिटी ऑफ इंडिया लिमिटेड CENTRAL TRANSMISSION UTILITY OF INDIA LIMITED

(Wholly Owned Subsidiary of Power Grid Corporation of India Limited) (A Government of India Enterprise)

### Date:14-12-2022

To, Member Secretary, 18-A, Qutab Institutional Area, Shaheed Jeet Singh Marg, Katwaria Sarai, New Delhi-110 016

Sub: Agenda from CTUIL for 61<sup>st</sup> NRPC meeting on "Disbursement of encashed CBG amount to DICs pending settlement of legal disputes on relinquishment charges"

Sir,

Please find enclosed Agenda from CTUIL on "Disbursement of encashed CBG amount to DICs pending settlement of legal disputes on relinquishment charges" and the same may be included for 61<sup>st</sup> NRPC meeting to be held on 23.12.2022.

Thanking you,

Yours faithfully,

(V. Srinivas)

(V. Srinivas) Chief General Manager (Commercial) For & on behalf of CTUIL

CC: COO, CTUIL, Gurgaon

### Agenda

### on

## Disbursement of encashed CBG amount to DICs pending settlement of legal disputes on relinquishment charges

In line with CERC Order dated 8.3.2019 passed in Petition No.92/MP/2015, CTU calculated relinquishment charges for LTAs relinquished by various generators and uploaded the same on its website from time to time. However, the relinquishment charges computed and notified by CTU in line with above CERC Order 08.03.2019 in Petition No. 92/MP/2015 was disputed by more than 20 relinquishing IPPs, who had filed appeals in APTEL which are pending adjudication. In view of pending disputes and GST issues concerning the raising of invoices, CTU issued demand letters to concerned relinquishing LTA customers pending disposal of appeals in APTEL.

During the proceedings in the matter, APTEL vide its order dated 08.10.2020 in appeal no 251 of 2019, had restrained CTU from raising invoices with respect to the relinquishment charges during pendency of similar Appeals except where insolvency proceedings are faced by the generators. All the appeals on relinquishment charges are yet to be decided as on date and matter is being pursued by CTU. Further, where the IPPs are undergoing insolvency proceedings, CTU had filed claims before RPs/Liquidators for recovery of relinquishment charges.

Meanwhile, CTU encashed the CBGs of some of the IPPs who have abandoned their projects or undergoing insolvency proceedings and the encashed BG amount of approx. Rs 400 Crores was kept in FDs since the legal proceedings on relinquishment charges are still to be concluded and the BG amount may have to be refunded to IPPs along with interest in case of judgements in their favour in future.

The status of relinquishment charges and treatment of encashed BG amount has been reviewed in recent 42<sup>nd</sup> SRPC meeting held in Jun'22 and it was desired by the state utilities of SRPC that the BG amount be disbursed to all the DICs pending settlement of disputes on relinquishment charges. CTU informed that it is common money of all the five regions and cannot be given state-wise or region-wise and hence it needs to be taken up with all the RPCs for their consent. CTU further informed that, in case the BG amount is disbursed to the DICs in the pool and the disputes are settled in favor of the relinquishing IPPs later, the amount so disbursed in the pool shall be collected from respective DICs along with interest to refund to the IPPs. Hence, CTU requested for deliberation on the above and provide consent on disbursing the encashed BG amount to the DICs in the pool with the conditions mentioned above.

Subsequently, the matter has been deliberated by CTU in recent 59<sup>th</sup> NRPC meeting held in Oct'22. The same has been reviewed and decided that, DICs of NR may submit comments regarding the agenda to CTU with copy to NRPC in one month (i.e by 30 November 2022). However, comments are yet to be received from DICs of NR. Copy of relevant extract of MOM of 59<sup>th</sup> NRPC meeting is enclosed.

\*\*\*\*

The status of consent from DICs may be reviewed.

### केन्द्रीय विद्युत प्राधिकरण Central Electricity Authority ग्रिड प्रबंधन प्रभाग Grid Management Division

### Sub : Guidelines on manpower adequacy for SLDCs

It is to inform that the meeting was taken by Secretary(P) with CEA & GCI (erstwhile POSOCO) on 30.11.2022 to discuss draft guidelines on manpower adequacy for SLDCs. The draft circulated by MoP on 29.11.2022 was discussed (copy enclosed).

It was decided for restructuring of the draft report including organogram of typical SLDC & capturing new areas like cyber security, resource adequacy, disturbances etc.

For the above activity the list of documents to be referred are as below:

- Pradhan Committee Report 2008-Gol (Report of the Combined Committee on Manpower Certification, Incentives for System Operators and Ring Fencing Load Despatch Centres)
- (2) Detailed organogram
- (3) Model distribution structure
- (4) GCI (erstwhile POSOCO) report filed to CERC
- (5) Other documents as mentioned under references of the draft circulated by MoP on 29.11.2022.

It is requested to submit views/inputs of all stakeholders of the RPCs for preparation/ restructuring of above cited draft report. It is also requested that the views/inputs may be discussed in some forum of RPCs and compiled views may be submitted to this Division.

This issues with the approval of Member(GO&D)/Chairperson, CEA

(M M Dhakate) Chief Engineer

<u>Member Secretary (NRPC/WRPC/SRPC/ERPC/NERPC)</u> No: CEA-GO-12-29/2/2022-GM Division दिनांक:14.12.2022

### <u>Draft</u>

# Guidelines for Strengthening of

### State Load Despatch Centres in India

### Table of Contents

Content	Page
1. Background	1
2. Categorization of State Load Despatch Centres	1
3, Functional areas within State Load Despatch Centre.	1
4 Recommended deployment of human resources	2-3
5. Training of System Operators	3-4
6. Certification of System Operators	4
7. Short term exposure Programme for System Operators	4
8. Tenure of Posting in SLDCs	4
Annexure-I: Functional areas in a Load Despatch Centre .	
1. System Operation functions	5-6
2. Market Operation functions	6
3. System Logistics functions	6
Annexure — II: Training and Certification Program for capacity building	7
Annexure – III Short Term Exposure Program	8-9
References	10

### List of Figures

Figure 1 : Typrcal Organization of Real Time Team for LDC	3
---	---

### Guidelines For Strengthening of State Load Despatch Centres in India

### 1. Background

The Electricity Act 2003 designates the Load Despatch Centres (LDCs) as apex bodies to ensure integrated, secure, reliable, economic, and efficient operation of power system under their jurisdiction. The LDCs would play an important rote in facilitating the energy transition towards a sustainable and decarbonised electricity grid. The availability of human resources in the State Load Despatch Centres was reviewed by, Secretary (Power), Ministry of Power, Government of India on 16th September 2022. These guidelines have been formulated to provide a benchmark to the State governments / utilities for strengthening -the State Load Despatch Centres by ensuring adequacy of trained and certified human resources.

### 2. Categorization of State Load Despatch Centres

Considering the diversity of power system profile of different states in terms of their peak demand met, energy consumption and installed capacity of Renewable Energy Sources, the thirty-five SLDCs could be grouped into three categories —Large SLDCs{Medium SLDCs, Emerging SLDCs.

No.	Large SLDCs	Medium SLDCs	Emerging SLDCs
1	Andhra Pradesh	Assam	Arunachal Pradesh
2	Gujarat	Bihar	Chandigarh
3	Haryana	Chhattisgarh	*Dadra and Nagar Haveli
4	Karnataka	Damodar Valley Corporation	Daman & Diu
5	Maharashtra	Delhi	Goa
6	Madhya Pradesh	Himachat Pradesh	Manipúr
7	Punjab	'Jammu & Kashmir and Ladakh	Meghataya
8	Rajasthan	Jharkhand	Mizoram
9	Tamil Nadu	Kerala	Nagaland
10	Telangana	Odisha	Puducherry
11	Uttar Ptadesh	Uttarakhand	Sikkim
12	West Bengal		Tripura

#### 3. Functional areas within State Load Despatch Centre

The functions discharged by SLDCs could be broadly classified into following categories System Operation (SO), Market Operation (MO), System Logistics, and Support services. The System Operation function covers operational planning, real-time operation and post despatch analysis. The market operation function covers open access administration, day ahead market, real-time market, energy accounting and settlement activities. System logistics covers decision support, Information technology and cyber security related activities. The regulatory and legal affairs; human resource management contract services, finance and account, establishment, administration are support services. Further details regarding these functions are enclosed as <u>Annexure-I.</u>

There are Thirteen Renewable Energy Management Centre (REMC) in India which includes the REMCs in Rajasthan, Gujarat, Madhya Pradesh, Maharashtra Telangana Tamil Nadu: Karnataka and Uttar Pradesh which are collocated with SLDCs. The REMCs are also envisaged for UT Ladakh and UT Andaman Nicobar. takes care of forecasting, scheduling and real-time monitoring renewable energy resources

### 4. Recommended deployment of human resources

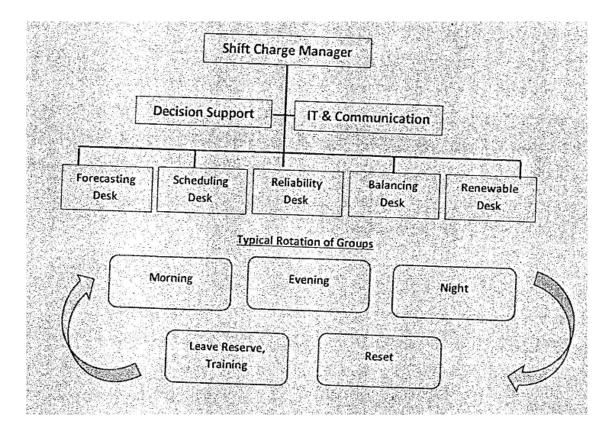
The recommended number-of human resources in a SLDC would vary depending upon whether the SLDC is large, medium', or emerging. The SLDCs where REMC is colocated would require additionaL18-24 nos. of executives. SLDCs should staff 2- 4 nos of experts for ensuring compliance to cyber security protocols and guidelines. Typically, the number of personnel in any SLDC, REMC and Cyber Security functions should be in the range as indicated in the table below. These numbers include only the executive staff including Supervisors but- excluding- staff for physical infrastructure security and sub-LDCs. It may further be noted that the SLDCs where a dedicated Cyber Security operation Centre is established would require additional human resources

Category of SLDCs	Total personnel required for SO, MO, Sys- Logistics	Personnel for REMC	Personnel for Cyber Security
Large	& Support services 100 - 150	18-24	2-4
Medium	70- 100		
Emerging	30 - 50		

Table 1:- HR Requirement in Diff. Categories of SLDCs

In order to maintain an optimum balance of staff in critical functions, it is recommended that the proportion of executive staff in System Operation, Market Operation, System Logistics, Support services is maintained in the range of (35 - 45) %: (20 - 30) %: (15 - 20) %:  $(10 \ 15) \%$  of the total strength. The ratio of (Executive + Supervisors) to Nonexecutive must be endeavored to be maintained at around 95%: 5%. The regular personnel deployed in non-core, non-critical functions may be optimized by out-sourcing and automation of routine activities.

Real-Time operation is at the heart of any SLDC. Thereforet adequate deployment of trained and certified personnel is required. Each control room must operate in five shift groups with 3-8 Nos. per shift.' The fifth group is recommended to factor leave reserves and training needs of real-time operations personnel: Thus the HR budget for real-time operations should take •into account round-the clock operationst entitled leaves, public holidays, festivalst business travely training, special assignments etc. making a total of 15-40 Nos. Overall for control room shift operation.



### Figure 1:- Typical Organization of Rea/ Time Team for LDC

### 5. Training of System Operators

System operators need to be up-to-date with the evolving technology, policies, rules standards, regulations, procedures and best practices. Therefore, capacity building through training and refresher programme has been implemented through National Power Training Institute (NPTI) for Load Despatchers. It is categorized into 3 levels - Basic Level Specialist Level and Management Level. Basic Level System Operation programme is the foundation course required for all System Operators and can also be attended by those

posted in other functional areas in LDCs. Basic Level Course on Cyber Security is required for those posted in IT & OT functions. The specialist courses on topics such as Reliability, Regulatory Framework in Power Sector, and Advanced course on Cyber Security are available for experienced specialist professionals employed in these respective fields in LDCs,, The payment of Tuition fee for these courses is exempt for employees of SLDCs. Detailed list of Training Courses for LDC personnel is given at Annexure-II.

#### 6. Certification of System Operators

National Power Training Institute has been entrusted as Nodal Agency for certification of System Operators and various certification exams for Basic and Specialist Level are being conducted by NPTI. List of training/certification programs is given at Annexure-II. Basic Level Certifications are mandatory to work in critical area of System Operation in an LDC. Guidelines regarding mandatory certification are being separately notified vide Central Electricity Authority (Measures relating to Safety and Electric Supply) Regulationsó2022: Specialist level certification is optional. Each certificate has a validity of 03 years and must be renewed thereafter.

#### 7. Short term exposure Programme for System Operators

A Short Term Exposure Programme has been envisaged provide opportunity the system operators to learn from each other and to propagate best-practices Rotation of System Operators would also enhance cohesive working and coordination in operations. The programme Will include 2-10 days' duration rotational assignments to other LDCs. The officials from one LDC will be rotated to other LDCs in System Operation, Market Operation and Logistics functions.' Detailed modalities of the Short-Term Exposure Programme ate given as Annexure- III.

### 8. Tenure of Posting in SLDCs

Reliable and safe operation of power systems is critical to the country. Tacit knowledge gained through practical experience is essential for handling minute to minute challenges and entrants. Therefore, a minimum posting for a period of three years is recommended for any Official posted in SLDC. Any person posted in an CDC shall be provided training -and must acquire relevant basic level certificate within six months of being posted in the LDC.

### Annexure-I: Functional areas in a Load Despatch Centre

### 1. System Operation functions

System Operation function includes but shall not be limited to the following functions:

### a) Operational Planning;

i) Load Forecasting ii) RE forecasting iii) Fuel security assessment iv) Production cost optimization studies v) Generating outage planning vi) Transmission outage planning vii) Assessment of Transfer Capability víii) Reactive Power studies ix) Short circuit and transient stability studies x) Small Signal stability studies xi) Electromagnetic transient studies xii) Mock black start drills xiii) Operation of back up control centre xiv) Preparations for special events like festivals, natural calamities like cyclone, floods etc. xv) Documentation of procedures (operating, restoration)

### b) Scheduling and Despatch on day-ahead and real-time basis

i) Day ahead security studies factoring all outages ii) Unit commitment iii) Day ahead optimization and scheduling 'iv) Shift Crew Resource Management v) Anticipating and mitigating congestion vi) Preparation for speciat events vii) -Handling requests for emergency/urgent outages unforeseen In operational planning horizon

### c) Reat Time Operation

i) Frequency Control ii) Voltage control iii) Tie line loading control iv)•Congestion management v) Ensuring security at all times vi) Ancillary -Services vii) Balancing Services, Automatic Generation Control viii) Real Time Contingency Analysis ix) Dynamic Security Assessment x) Monitoring weather updates xi) Handling emergency outage requests xii) Restoration of network after tripping xiii) Rescheduling of generation xiv) Reporting of a grid disturbance (GD)/grid incident(GI) xv) Periodic communication with stakeholders and sensitizing in case of emergency xvi) De-briefing after an extreme event

### d) After the Fact or Post Despatch Analysis.

i) Analysis of frequency and voltage ii) Analysis of Grid Code violations and follow up with agencies iii) Analysis of Grid Events (GD/GI) iv) Evaluating primary response viz. computation of Frequency Response Characteristics (FRC) of individual control areas v) Low Frequency Oscillations (IFO) monitoring and analysis vi) Detailed reports of Grid Disturbances/Grid Events vii) Simulation of events and learnings thereof viii) Event replay, lessons learnt and dissemination of same ix) Taking up shortcomings with stakeholders Submission of Operational feedback to policy makers/regulators/planners f) Information dissemination

### 2. Market Operation functions

Market Operation function includes but shall not be limited to the following functions: (a) facilitating grid access to new entities including but not limited to first time charging of elements (b) feedback in respect of electricity market design, • for complementing reliability and causing economy (c) open access administration, (d) finalization of Interchange schedules for energy accounting (e) Day Ahead Market, (f) Real Time Market, (g) Ancillary Services Market (h) Interface Energy Metering (i) energy accounting and settlement.

### 3. System Logistics functions

System Logistics functions includes designs operations and maintenance of but shall not be limited to the Engineering of new SCADA/EMS/WAMS/RÉMC upgrades (b) Maintenance of- SCADA/EMS/WAMS/REMC infrastructure (c) Synchro- ' phasor technologies (d) Real time software applications (e) Off-line software applications (f) Big Data •Analytics tools (g) ' k Decision Support Systems Information Technology Networking and Communication systems Including websites; Wi-Fi access security and other related systems (i) conference and meeting related facilities including audio-visual equipment such as video conference equipment etc., (j) Power supp(y system. firefighting and alarm systems (l) Ergonomic systems (m) Public Address System. Annexure II: Training and Certification Program for capacity building

SN	Name of the Training Program	Level	Duration of the Training Pro rams	Remarks
1	Basic Level Programme on power System Operation	Basic	03 weeks (Full Length) 3 Days (Refresher)	Mandatory
2	Power Market	Specialist	02 weeks	Desirable
3	Regulatory Framework in Power Sector	Specialist	02 weeks	Desirable
4	Power System Logistics	Specialist	02 weeks	Desirable
5	Power System Reliability	Specialist	02 weeks (Full Length) 03 Days Refresher	Desirable
6	RE source and Grid Integration	Specialist	02 weeks	Desirable
7	Familiarization on Despatcher Training Simulator		02 weeks	Desirable
C	yber Security (Training cum	Certification)		
8	Training and Certification Program on Cyber Security	Basic	02 weeks	Mandatory
9	Training and Certification Program on Cyber Security	Intermediate	02 weeks	Desirable
10	Training and Certification Program on Cyber Security	Advance	02 weeks	Desirable

1. System Operator Training Programmes

### 2. System Operator Certification

SN	Name of the Certification	Level	Validity of Certification	Remarks
1	BasicLevelPowerSystemOperationCertification	Basic	03 Years	Mandatory

2	Specialist Level Power			Desirable
	System Reliability	Specialist	03 Years	
	Certification			
3	Specialist Level Regulatory			Desirable
	Framework in Power	Specialist	03 Years	
	Sector Certification			
4	Specialist Level Power			Desirable
	System Logistics	Specialist	03 Years	
	Certification			

### Annexure-III: Short Term Exposure Program

A Short-Term Exposure Programme to facilitate rotation of System Operators, to enhance cohesion and exposure among System Operators in LDCs is being implemented for all State Load Despatch Centres, Regional Load Despatch Centres and National Load Depatch Centre. The objective of this programme is to propagate best-practices, facilitate peer-to-peer learning from each other and propagate best-practices through hands on exposure of real time working of other LDCs This will be beneficial for new and emerging SLDCs, where resource adequacy concerns for multi-tasking executive's have been expressed. The planned programme comprises of rotation of LDC officials to other LDCs for a duration of Two to Ten Days.

- 1. Modalities
  - a. Rotational assignments will be done on reciprocity basis. Generally the ratio of requirement and number of persons to be rotated will endeavored to be kept as 1 :
    1; however, .in certain cases especially for emerging LDCs this can be relaxed
  - b. All LDCs will analyse their own requirement, work out number of officers they wish to post' to other LDCs for exposure, clearly specifying periods of assignments in both cases. Each LDC can prepare an Annual Rotation Plan for— (i) officials they wish to rotate to other LDCs and (ii) officials they can host in their LDC keeping in mind their Human Resource Adequacy.
  - c. The host organization may design specific programme Including a few-class-room Sessions to facilitate the learning delivery in share with the visiting organization beforehand
  - d. In order to leverage familiarity and already established sense of comfort, initially the rotation will be within the same
  - e: The Rotation will be in the areas of System Operation; Market Operation, Logistics and REMC Functions.
  - f. Any short-term assignment will be for a minimum period of 2 working days but not exceeding 10 working days in total.
- 2. Eligibility:
  - a. All LDC officials working in System Operation, Market Operation, Logistics and REMC functions will be eligible to be rotated to other LDCs-
  - b. LDC officials should have minimum 1 year or regular service in an LDC before they can be considered for the exposure programme.
- 3. Execution
  - a. LDCs can send their Annual Rotation Plan to the Forum of Load Despatchers (FOLD) Secretariat at the beginning of the financial year.
  - b. FOLD secretariat will compile requirements and assist in devising a Region-wise rotational plan on round-robin basis so that Human Resource adequacy is maintained at all Load Despatch Centres.
  - c. This programme is focused on increasing capacity building of SLDCs, therefore, the focus must be on giving exposure to SLDC officials. However, to kickstart the

programme, RLDCs and NL-DC will start by posting their officers out to SLDCs and host officers from other LDCs in their region. FOLD Secretariat will coordinate the liasoning with LDCs, if require. Travel arrangement including accommodation & logistics will be done by respective LDCs.

4. TADA including accommodation expenses will be borne by the parent organization as per their rules. Host organization wilt not be obligated to provide ,any facility to the visiting officer.\*

### Annexure to Short Term Exposure Programme:- Requirement Detail Format

Name of the LDC

-Total number of Job Roles identified for officers from other LDCs Details of the rotes identified for officers from other LDCs

<sup>st.</sup> No.	Department	Area of the task/ project	Proposed Assignment Details (To which the officer from LDCs will be deputed)	Proposed Period of the Assignment (Start Date & End Date)
		1		

### References

- 1 Central Electricity Authority (Measures relating to Safety and Electric Supply) Regulations, 2022 -- Draft regulation,
- MOP 0M No. 13/3/2019-OM-Part(1) dated 23<sup>rd</sup> March, 2022- Mandatory certification for personnel posted in Load Despatch Centres (NLDC/ RLDCs / SLDCs).
- NPTI Letter NPTI/PSTI/PSO/2022-23 dated 26<sup>th</sup> April, 2022 & 1 <sup>st</sup> September, 2022 Training & Certification of System Operators. Capacity Building of Indian Load Despatch Centres (CABIL) Report 2018 - Report of the Forum of Regulators Technical Committee sub-group.
- 5. Dhiman Committee Report, 2010 (Report of the Combined Committee for Training and Certification of System Operators, March 2010).
- 6 Reports of task Force headed by Chairperson, CEA on Manpower Selection and Recruitment Procedure and Tenures for Personnel in SLDCs, June 2009 (Rakesh Nath Committee Report 2009).
- 7. Pradhan Committee Report 2008 GoI (Report of the Committee on Manpower Certification; Incentives for System Operators and Ring Fencing Load Despatch Centres).

# Transmission system for evacuation of power from Rajasthan REZ Ph-IV (Part-2 :7.5GW) (Jaisalmer/Barmer Complex)

S. No.	Items	Details
1.	Name of Scheme	Transmission system for evacuation of power from Rajasthan REZ Ph-IV (Part-2 : 7.5GW) (Jaisalmer/Barmer Complex)
2.	Scope of the scheme	Transmission system for evacuation of power from Rajasthan REZ Ph-IV (Part-2 :7.5GW) <b>(Jaisalmer/Barmer Complex)</b>
		Fatehgarh-IV : 4GW (4GW Solar, 4GW Wind, 2GW BESS) and Barmer-I : 3.5GW (3 GW Solar, 3 GW Wind, 1 GW BESS)
		A. Fatehgarh-IV : 4 GW (4 GW Solar + 4GW Wind + 2 GW BESS)
		<ul> <li>Establishment of 4x1500 MVA, 765/400 kV &amp; 5x500 MVA<sup>^</sup>, 400/220 kV Fatehgarh- IV (Section-2) Pooling Station along with 2x240 MVAr (765 kV) Bus Reactor &amp; 2x125 MVAr (400 kV) Bus Reactor<sup>*</sup></li> </ul>
		<ul> <li>Fatehgarh-IV (Section-2) PS – Bhinmal (PG) 400 kV D/c line (Twin HTLS) along with 50 MVAr switchable line reactor on each ckt at each end (~200 km)</li> </ul>
		<ul> <li>LILO of both ckts of 765 kV Fatehgarh-III- Beawar D/c line(2<sup>nd</sup>) at Fatehgarh-IV (Section-2) PS along with 330 MVAr switchable line reactors at Fatehgarh-IV PS end of each ckt of 765 kV Fatehgarh-IV- Beawar D/c line** (formed after LILO) (~15 km)</li> </ul>
		<ul> <li>Beawar- Mandsaur PS 765 kV D/c line along with 240 MVAr switchable line reactor on each circuit at each end (~250 km)</li> </ul>
		<ul> <li>Augmentation by 1x1500 MVA, 765/400 kV ICT at Fatehgarh-II PS (7<sup>th</sup>)</li> </ul>
		<ul> <li>6 nos. of 220 kV line bays at Fatehgarh-IV PS (for RE connectivity)</li> </ul>
		<ul> <li>220kV Sectionalization bay (1 set) along with BC (2 nos.) and TBC (2 nos.) at Fatehgarh- IV (Section-2) Pooling Station</li> </ul>
		Future provisions at Fatehgarh-IV PS is already approved in 8 <sup>th</sup> NCT meeting dated 25.03.22 ^incl 1x500MVA ICT to fulfill 'N-1' requirement
		*Incl. spare one ICT unit (500MVA) and spare one reactor unit (80MVAr) at Fatehgarh-IV PS **Incl spare one reactor unit (110MVAr) at Fatehgarh-IV PS
		B. Barmer-I : 3.5 GW (3 GW Solar + 3GW Wind + 1 GW
		<ul> <li>BESS)</li> <li>Establishment of 4x1500 MVA, 765/400 kV &amp; 5x500 MVA<sup>^</sup>, 400/220 kV Barmer-I Pooling Station along with 2x240 MVAr (765 kV) Bus Reactor &amp; 2x125 MVAr (400 kV) Bus Reactor<sup>*</sup></li> </ul>
		Future provisions at Barmer-I S/s:

S. No.	Items	Details
		<ul> <li>Space for</li> <li>765/400kV ICT along with bays- 2 no.</li> <li>765 kV line bays along with switchable line reactors – 4 nos.</li> <li>765kV Bus Reactor along with bay: 1 no.</li> <li>400 kV line bays –4</li> <li>400 kV line bays along with switchable line reactor –4 nos.</li> <li>400/220kV ICT along with bays -5 nos.</li> <li>400 kV Bus Reactor along with bay: 1 no.</li> <li>400 kV Bus Reactor along with bay: 2 sets</li> <li>220 kV line bays for connectivity of RE Applications -8 nos.</li> <li>220kV Sectionalization bay: 2 sets</li> <li>BC (2 nos.) &amp; TBC (2 nos.)</li> <li>STATCOM (2x±300MVAr) along with MSC (4x125 MVAr) &amp; MSR (2x125 MVAr)</li> </ul>
		<ul> <li>Fatehgarh-III (Section-2) PS – Barmer-I PS 400 kV D/c line (Quad)(~50 km)</li> <li>6 nos. of 220 kV line bays at Barmer-I PS (for RE connectivity)</li> <li>220kV Sectionalization bay (1 set) along with BC (2 nos.) and TBC (2 nos.) at Barmer-I PS</li> </ul>
		^incl 1x500MVA ICT to fulfill 'N-1' requirement *Incl. spare one ICT unit (500MVA) and spare one reactor unit (80MVAr) at Barmer-I PS
		C. Common Transmission System for Fatehgarh-IV and Barmer-I in NR
		<ul> <li>Establishment of 2x1500 MVA, 765/400 kV Substation at suitable location near Jalore PS along with 2x240 MVAr (765 kV) &amp; 2x125 MVAr (400 kV) Bus Reactor *</li> </ul>
		<ul> <li>Future provisions at Jalore S/s: Space for</li> <li>765/400kV ICT along with bays- 4 no.</li> <li>765 kV line bays along with switchable line reactors – 4 no.</li> <li>765kV Bus Reactor along with bay: 1 no.</li> <li>400 kV line bays along with switchable line reactor –4 no.</li> <li>400 kV line bays –4 no.</li> <li>400 kV Bus Reactor along with bay: 1 no.</li> <li>400 kV Bus Reactor along with bay: 1 no.</li> <li>400 kV Bus Reactor along with bay: 1 no.</li> <li>400 kV Bus Reactor along with bay: 1 no.</li> <li>400 kV Bus Reactor along with bay: 1 no.</li> <li>200 kV ICT along with bay: 2 sets</li> <li>400/220kV ICT along with bay - 6 no.</li> <li>220kV line bays -10 no.</li> <li>220kV Sectionalization bay: 2 sets</li> <li>BC (3 nos.) &amp; TBC (3 nos.)</li> <li>STATCOM (2x±300MVAr) along with MSC (4x125 MVAr) &amp; MSR (2x125 MVAr)</li> </ul>
		<ul> <li>Fatehgarh-IV (Section-2) PS – Jalore PS 765 kV D/c line along with 240 MVAr switchable line reactor for each circuit at each end(~200 km)</li> <li>Barmer-I PS– Jalore PS 765 kV D/c line along with 330 MVAr switchable line reactor for each circuit at Jalore PS end **(~165 km)</li> </ul>

S. No.	Items	Details			
		<ul> <li>Jalore PS-Chittorgarh (PG) 400 kV D/c line along with 50 MVAr switchable line reactor for each circuit at each end (Quad) (~200 km)</li> <li>Jalore PS- Mandsaur PS 765 kV D/c line along with 330 MVAr switchable line reactor for each circuit at each end(~320 km)</li> </ul>			
		*Incl. spare one ICT unit (500MVA) and spare one reactor unit (80MVAr) at Jalore PS			
		**Incl spare one reactor unit (110MVAr) at Jalore PS end			
		In addition to the above, following transmission scheme is also required in Western region for further dispersal of power for above RE complexes (Fatehgarh-IV and Barmer-I)			
		<ul> <li>D. Common Transmission System for Fatehgarh-IV (4GW) and Barmer-I (3.5GW) in Western Region</li> <li>Establishment of 765kV Mandsaur Pooling Station along with 2x330MVAr (765kV) Bus Reactors (with 1x110MVAr &amp; 1x80MVAr, 765kV spare single phase reactor unit for line/bus reactor)</li> </ul>			
		Future Scope:			
		Space for			
		<ul> <li>765/400kV ICT along with bays- 6 no.</li> <li>765 kV line bays along with switchable line reactors – 6 nos.</li> </ul>			
		<ul> <li>765kV Bus Reactor along with bay: 2 no.</li> <li>765kV Sectionaliser bay: 1 -set</li> </ul>			
		> 400 kV line bays along with switchable line reactor – 12			
		<ul> <li>Nos.</li> <li>400/220kV ICT along with bays -8 nos.</li> <li>400 kV Bus Reactor along with bay: 2 no.</li> <li>400kV Sectionalization bay: 1- set</li> <li>220 kV line bays: 16 nos.</li> <li>220kV Sectionalization bay: 2 sets</li> <li>220kV BC and TBC: 3 nos.</li> <li>STATCOM (±300MVAr) along with MSC (2x125 MVAr) &amp; MSR (1x125 MVAr): 1 no.</li> </ul>			
		<ul> <li>Mandsaur PS – Indore(PG) 765 kV D/c Line (200km) along with 1x330MVAr switchable line reactor (SLR) on each ckt at Mandsaur end</li> </ul>			
		<ul> <li>Establishment of 765/400 (2x1500MVA) 400/220 (2x500MVA) &amp; 220/132kV (3x200MVA) Kurawar S/s (with 1x500MVA spare single phase transformer unit) with 2x330MVAr 765kV bus reactor and 1x125MVAr 420kV bus</li> </ul>			

S. No.	Items	Details
S. No.	Items	Details         reactor (with 1x110MVAr & 1x80MVAr, 765kV spare single phase reactor unit for line/bus reactor)         Future Scope:         Space for         > 765/400kV ICT along with bays- 4 no.         > 765 kV line bays along with switchable line reactors – 8 nos.         > 765kV Bus Reactor along with bay: 2 no.         > 765kV Sectionaliser bay: 1 -set         > 400 kV line bays along with switchable line reactor – 10 nos.         > 400 kV Bus Reactor along with bays -6 nos.         > 400 kV Bus Reactor along with bay: 2 no.         > 400 kV Bus Reactor along with bays -6 nos.         > 400 kV Bus Reactor along with bay: 2 no.         > 400 kV Bus Reactor along with bay: 2 no.         > 400 kV Bus Reactor along with bay: 2 no.         > 400 kV Bus Reactor along with bay: 2 no.         > 220 kV line bays: 12 nos.         > 220 kV line bays: 12 nos.         > 220kV Sectionalization bay: 2 sets         > 220kV BC and TBC: 3 nos.         > 220/132kV ICT along with bays: 3 nos.         > 132kV line bays: 8         > 132kV line bays: 8
		<ul> <li>220/132kV ICT along with bays: 3 nos.</li> <li>132kV line bays: 8</li> </ul>
		<ul> <li>moose equivalent) line (~65km)</li> <li>LILO of one circuit of Indore – Itarsi 400kV D/c line at Astha (LILO route length ~ 30km.)</li> <li>Shujalpur – Kurawar 400kV D/c (Quad ACSR/AAAC/AL59 moose equivalent) line (~40km)</li> </ul>
3.	Depiction of the scheme on Transmission Grid Map	Attached at Exhibit-I
4.	Upstream/downstream system associated with the scheme	765/400/220kV Fatehgarh-III PS and Beawar S/s is under bidding as part of Rajasthan REZ Ph-III system and proposed to be interconnected with Ph-II/Ph-III system whereas 765/400kV Chittorgarh S/s and 400/220kV Bhinmal S/s are existing S/s. 765/400kV Chittorgarh S/s is connected with Banaskantha
		(WR) and Ajmer (Proposed to be LILOed at Beawar) S/s through 765kV D/c lines and 400V interconnection with Chittorgarh (RVPN) S/s. 400/220kV Bhinmal S/s is connected

S. No.	Items	Details					
		with Zerda (WR) and Kankroli S/s (to be bypassed in future)					
		as well as Barmer (RVPN) S/s.					
5.	Objective / Justification	<ol> <li>as well as Barmer (RVPN) S/s.</li> <li>The transmission scheme shall faciliatate evacuation of about 7.5GW power from Rajasthan REZ Ph-IV (Part-2) envisaged in Jaisalmer/Barmer Complex.</li> <li>Ministry of Power vide letter No. 15-3/2017-Trans (part 1) dated 7<sup>th</sup> December, 2021, had constituted a Committee on Transmission Planning for RE under the Chairmanship of Chairperson, CEA, for planning of the requisite Inter- State Transmission System required for the targeted RE capacity by 2030.</li> <li>Renewable Energy Zones (REZs) were identified by MNRE/SECI with a total capacity of 181.5 GW for likely benefits by the year 2030 in eight states, which includes 75 GW REZ potential in Rajasthan comprising of 15 GW Wind and 60 GW Solar.</li> <li>Accordingly, a Comprehensive transmission scheme was evolved for evacuation of 181.5 GW RE power including 75GW from Rajasthan. As part of committee report as well as MNRE/SECI inputs, 12GW potential (Wind: 6GW, Solar: 6GW) along with 4GW BESS envisaged at Fatehgarh-IV in Jaisalmer complex by 2030. Out of 12GW potential, 8GW potential (Wind: 4GW, Solar: 4GW) along with 2GW BESS considered by 2027 at Fatehgarh-IV PS. Similarly, 7GW potential (Wind: 3GW, Solar: 4GW) along with 1.5GW BESS envisaged at Barmer-I in Barmer complex by 2030. Out of 7GW potential, 6GW potential (Wind: 3GW, Solar: 3GW) along with 1GW BESS considered in Barmer-I by 2027.</li> <li>BESS of 3GW (Fatehgarh-IV : 2GW, Barmer-I : 1GW) is considered for net dispatch at Fatehgarh-IV PS and Barmer-I PS while evolving the evacuation scheme</li> </ol>					
		Pooling Station		E Potential 2030)	RE Potential	Net (Max) Dispatch	
		Otation	(Dy	2000)	(by 2027)	Considered	
			Source	Capacity (GW)	Capacity (GW)	by 2027(GW)	
		Fatehgarh-IV	Wind	6	4	4	
			Solar BESS	6 4	4		
		Barmer-I	Wind	3	3	3.5	
			Solar	4	3		
		BESS         1.5         1           Total (GW)         7.5					
	<ol> <li>As part of Rajasthan REZ Ph-III (20GW system, 400/220kV Fatehgarh-IV PS a transmission system is already under evacuation system planned earlier in 400/220kV Fatehgarh-IV PS is adequate of about 2 GW RE capacity. Considering provision for separate 765/400//220kV</li> </ol>					nd associated bidding. The Ph-III from for evacuation above, space	

S. No.	Items	Details
		Fatehgarh-IV PS was already approved in 8th NCT
		meeting held on 25.03.22
		<ol> <li>At present, St-II Connectivity for about 2.8 GW RE, against the potential of 2.1 GW (under Ph-III), is already received at Fatehgarh-IV PS and Stage-II connectivity</li> </ol>
		received has already exceeded the envisaged potential of Fathegrah-IV PS [Ph-III potential: 2.1 GW).
		Considering grant of connectivity to new RE generators
		at Fatehgarh-IV PS as well as for evacuation of power from Fatehgarh-IV PS beyond 2 GW in Jaisalmer Complex and Barmer-I PS in Barmer complex, 765kV high capacity corridors will be required from above
		<ul><li>pooling stations</li><li>8. Accordingly, system studies were carried out and study</li></ul>
		plots along with network files were sent to all stakeholders
		dated 30.11.22. A Joint Study Meeting was held in virtual mode on 05.12.22 with NRPC, CEA, GRID-INDIA
		(Formerly known as POSOCO), RVPN, HVPN, UPPTCL
		PSTCL and other STUs of Northern region to finalize the Transmission system for evacuation of power from
		Rajasthan REZ Ph-IV (Part-2 :7.5GW) (Jaisalmer/Barmer
		Complex). Minutes of above Joint study meeting is
		enclosed in Annexure-1.
		<ol><li>In the meeting, GRID-INDIA/NRLDC stated that switching on/off of 330MVAr bus reactor may cause large voltage</li></ol>
		variation on ISTS pooling station under various operating
		condition. To minimize this impact, bus reactors of lower
		capacity i.e. 240MVAr may be considered in place of
		330MVAr on new pooling stations proposed in this scheme. Accordingly, based on studies, CTU reviewed
		and modified the bus reactor capacity from 330MVAr to
		240MVAr at Fatehgarh-IV PS, Barmer-I PS and Jalore
		PS in the revised proposal. GRID-INDIA/NRLDC also requested to provide evening peak (summer season) and
		off peak file (winter season) with proposed system.
		10. In the meeting, RVPN stated that Rajasthan is facing high
		voltage issues in night off peak time due to integration of large RE generation at Intra state as well as inter state
		level. Therefore, HVDC corridors may be planned in
		future to control power flow as well as voltages in RVPN
		system. It was deliberated that adequate reactive
		commiseration (bus+line) as well as STATCOMs (with MSC+MSR) planned at inter state level, however reactive
		MVAr shall flow from intra state system to ISTS network.
		In view of that it was stated that RVPN may also plan
		suitable static/ dynamic compensation in existing and proposed RVPN system. It was also stated that in
		subsequent phases HVDC Corridors will be planned from
		Jaisalmer/Barmer complex.
		11. RVPN also enquired that with proposed interconnection of Fatehgarh-IV with Bhinmal S/s may cause loading
		issues in underlying network of Bhinmal S/s after
		bypassing scheme. CTU stated that in studies, loading of
		Bhinmal ICTs as well as underlying network is in order in

S. No.	Items	Details
S. No.	Items	<ul> <li>Details <ul> <li>all scenarios after considering bypassing scheme. It was also stated that Bypassing scheme at Bhinmal along with reconductoring (Jodhpur-Kankroli) is already agreed with implementation timeframe progressively from Nov'23 with a provision of suitable switching arrangement inside the Bhinmal substation.</li> <li>12. PSTCL in the meeting as well as their mail dated 08.12.22 stated to increase the intra state generation and load of Punjab in winter and summer solar maximized scenario along with inclusion of solar capacity connected at intra state generation of UP system in both the scenarios. Accordingly, CTU reviewed the load generation of Punjab and UP and modified in the revised study files circulated on 16.12.22. HVPN stated that they do not have any observations on proposal as well as on studies.</li> <li>13. Based on observations received from Stakeholders as well as discussion held in joint study meeting, CTU shared the revised study files along with evening peak/off peak files to all constituents on 16.12.22 incorporating the suggestions and inputs from UP, Punjab &amp; GRID-INDIA/NRLDC. Result of system studies enclosed in Exhibit-II.</li> <li>14. In Feb solar maximized scenario (revised case) loading of 400kV RAPP- Shujalpur D/c line is marginally higher (about 910MW) in N-1 contingency. The loading of above line will be reviewed with progress of RE generation projects at Rajasthan and strengthening requirement will be identified later, if required. In revised and additional cases, line loadings of other lines in above RE complex were found to be in order as well as voltages were within limits on all substations.</li> </ul> </li> <li>15. Subsequently, the scheme is being taken up for approval in 14<sup>th</sup> CMETS-NR scheduled to be held on 23.12.22. Detailed scope of the scheme is mentioned in S. No. 2 (as agreed in Joint study meeting)</li> <li>16. The transmission system for WR portion was discussed in a meeting amongst CEA, CTUIL, MPPTCL and GRID-INDIA on 01.12.2022, wherein the above</li></ul>
6.	Estimated Cost	awaited) Total: Rs. 19,623.17 Cr. • Rs. 13656.05 Cr. (NR Portion)
		• Rs. 5967.12 Cr. (WR Portion)
7.	Need of phasing, if any	Not Applicable
8.	Implementation timeframe	24 months from allocation of project
9.	System Study for evolution of the proposal	<ul><li>Studies discussed and agreed in following meetings</li><li>NR Joint study meeting held on 05.12.22 (Minutes of</li></ul>
		meeting enclosed in <b>Annexure-I</b> )

S. No.	Items	Details
		<ul> <li>13<sup>th</sup> CMETS-WR meeting held on 07.12.2022 (Minutes of meeting awaited</li> <li>The scheme is being taken up for approval in 14<sup>th</sup> CMETS-NR meeting scheduled to be held on 23.12.22</li> </ul>
		Load flow results is attached at <b>Exhibit-II</b>
		Study assumptions are enclosed in Annexure-II

### Annex-I

## सेंट्रल ट्रांसमिशन यूटिलिटी ऑफ इंडिया लिमिटेड

(पावर ग्रिड कॉपोरेशन ऑफ इंडिया लिमिटेड के स्वामित्व में)

(भारत सरकार का उदयम)

### CENTRAL TRANSMISSION UTILITY OF INDIA LTD.

(A wholly owned subsidiary of Power Grid Corporation of India Limited) (A Government of India Enterprise)

### Ref: C/CTU/N/ REZ Ph-IV (Part-2)

## Date:16th December,2022

### As per distribution list

# Sub: Minutes of Joint Study Meeting held on 05.12.2022 to finalize the Transmission system for evacuation of power from Rajasthan REZ Ph-IV (Part-2 :7.5GW) (Jaisalmer/Barmer Complex)

Dear Sir,

Please find enclosed the Minutes of Joint Study Meeting held on 05.12.2022 to finalize the Transmission system for evacuation of power from Rajasthan REZ Ph-IV (Part-2 :7.5GW) (Jaisalmer/Barmer Complex) through virtual mode.

Thanking you,

Yours Faithfully,

(Kashish Bhambhani)

GM (CTU)

**Encl : Minutes of Meeting** 

## **Distribution List:**

Chief Engineer (PSP&A – I)	Member Secretary
Central Electricity Authority	Northern Regional Power Committee
	18A, Shaheed Jeet Singh
Sewa Bhawan, R.K.Puram,	
New Delhi-110 066	Sansanwal Marg, Katwaria Sarai,
	New Delhi – 110 016
Director (SO)	CGM I/c
Grid Controller of India Ltd.	Northern Regional Load Despatch
9 <sup>th</sup> Floor, IFCI Towers, 61,	Centre
Nehru Place, New Delhi-110 016	18-A, Qutab Institutional Area,
	Shaheed Jeet Singh Sansanwal Marg,
	Katwaria Sarai, New Delhi- 110 016
Director (P & C)	Director(W&P)
HPPTCL, Headoffice, Himfed	UP Power Transmission Company Ltd.
Bhawan, Panjari, Shimla-171005	Shakti Bhawan Extn,
Himachal Pradesh	3rd floor, 14, Ashok Marg,
	Lucknow-226 001
Director (Technical)	Director (Projects)
Punjab State Transmission Corporation	Power Transmission Corporation of
Ltd.	Uttrakhand Ltd.
Head Office, The Mall,	Vidyut Bhawan,
Patiala 147001, Punjab	Near ISBT Crossing,
	Saharanpur Road, Majra, Dehradun.
Development Commissioner (Power)	Director (Technical)
Power Development Department	Rajasthan Rajya Vidyut Prasaran
Grid Substation Complex,	Nigam Ltd.
Janipur, Jammu	Vidyut Bhawan, Jaipur,
	Rajasthan-302005.
Director (Operations)	Superintending Engineer (Operation)
Delhi Transco Ltd.	Electricity Circle, 5 <sup>th</sup> Floor,
	UT Secretariat,
Shakti Sadan, Kotla Road,	
New Delhi-110 002	Sector-9 D, Chandigarh - 161009
Director (Technical)	
Haryana Vidyut Prasaran Nigam Ltd.	
Shakti Bhawan, Sector-6,	
Panchkula-134109, Haryana	

12

## <u>Minutes of Joint Study Meeting held on 05.12.22 to finalize the Transmission</u> system for evacuation of power from Rajasthan REZ Ph-IV (Part-2 :7.5GW) (Jaisalmer/Barmer Complex)

A Joint Study Meeting was held in virtual mode on 05.12.22 with CEA, GRID-INDIA (Formerly known as POSOCO), RVPN, HVPN, UPPTCL, PSTCL and other STUs of Northern region to finalize the Transmission system for evacuation of power from Rajasthan REZ Ph-IV (Part-2 :7.5GW) (Jaisalmer/Barmer Complex). **List of participants is enclosed at Annexure A.** 

## Gist of the discussions is given as below:

- CTU stated that Renewable Energy Zones (REZs) were identified by MNRE/SECI with a total capacity of 181.5 GW for likely benefits by the year 2030 in eight states, which includes 75 GW REZ potential in Rajasthan comprising of 15 GW Wind and 60 GW Solar. In this regard a Committee on Transmission Planning for RE was constituted by MOP for planning of the requisite Inter State Transmission System required for the targeted RE capacity by 2030.
- 2. In this regard, a Comprehensive transmission plan for evacuation of 75GW RE potential from Rajasthan is evolved. As part of committee report as well as MNRE/SECI inputs, 12GW potential (Wind: 6GW, Solar: 6GW) along with 4GW BESS envisaged at Fatehgarh-IV in Jaisalmer complex by 2030. Out of 12GW potential, 8GW potential (Wind: 4GW, Solar: 4GW) along with 2GW BESS considered by 2027 at Fatehgarh-IV PS.

Similarly, 7GW potential (Wind: 3GW, Solar: 4GW) along with 1.5GW BESS envisaged at Barmer-I in Barmer complex by 2030. Out of 7GW potential, 6GW potential (Wind: 3GW, Solar: 3GW) along with 1GW BESS considered in Barmer-I by 2022.

S.No	Pooling Station			RE Potential (by 2027)	Net (Max) Dispatch Considered	Application Status
		Source	Capacity (GW)	Capacity (GW)	by 2027(GW)	
1	Fatehgarh-	Wind	6	4	4	At present St-II
	IV	Solar	6	4		Connectivity
		BESS	4	2		for 2.8 GW RE, against the potential of 2.1 GW (under Ph- III), is already received at Fatehgarh-IV (Section-1).
2	Barmer-I	Wind	3	3	3.5	No application
		Solar	4	3		received yet
		BESS	1.5	1		
				Total (GW)	7.5	

Solar Dispatch considered @100%, Wind dispatch considered @50% in June Solar Max Scenario

- 3. It was deliberated that as part of Rajasthan REZ Ph-III (20GW) transmission system, 400/220kV Fatehgarh-IV PS and associated transmission system is already under bidding. The evacuation system planned earlier in Ph-III from 400/220kV Fatehgarh-IV PS is adequate for evacuation of about 2 GW RE capacity. Considering above, space provision for separate 765/400//220kV (Section-2) at Fatehgarh-IV PS was already approved in 8<sup>th</sup> NCT meeting held on 25.03.22
- 4. CTU stated that at present, St-II Connectivity for about 2.8 GW RE, against the potential of 2.1 GW (under Ph-III), is already received at Fatehgarh-IV PS and Stage-II connectivity received has already exceeded the envisaged potential of Fathegrah-IV PS [Ph-III potential : 2.1 GW).
- 5. Considering grant of connectivity to new RE generators at Fatehgarh-IV PS as well as for evacuation of power from Fatehgarh-IV PS beyond 2 GW in Jaisalmer Complex and Barmer-I PS in Barmer complex, 765kV high capacity corridors will be required from above pooling stations
- 6. Accordingly, system studies were carried out and study plots along with network files were sent to all stakeholders dated 30.11.22. It was stated in the meeting that loading of 400kV RAPP- Shujalpur D/c line is marginally higher in Feb solar maximized scenario (about 910MW) in N-1 contingency. The loading of above line will be reviewed with progress of RE generation projects at Rajasthan and strengthening requirement will be identified later, if required.
- 7. GRID-INDIA/NRLDC stated that it was observed that switching on/off of 330MVAr bus reactor may cause large voltage variation on ISTS pooling station under various operating condition. To minimize this impact, bus reactors of lower capacity i.e. 240MVAr may be considered in place of 330MVAr on new pooling stations proposed in this scheme. CTU stated that they will review the bus reactor capacity (330MVAr or 240MVAr) on new pooling stations as per voltages in solar max as well as night off peak scenario. Accordingly, based on studies, CTU modified the bus reactor capacity from 330MVAr to 240MVAr at Fatehgarh-IV PS, Barmer-I PS and Jalore PS in the revised proposal. GRID-INDIA/NRLDC also requested to provide evening peak (summer season) and off peak file (winter season) with proposed system.
- 8. RVPN stated that Rajasthan is facing high voltage issues in night off peak time due to integration of large RE generation at Intra state as well as inter state level. Therefore, HVDC corridors may be planned in future to control power flow as well as voltages in RVPN system. CTU replied that they have planned adequate reactive commiseration (bus+line) as well as STATCOMs (with MSC+MSR) at inter state level, however reactive MVAr shall flow from intra state system to ISTS network. In view of that it was stated that RVPN may also plan suitable static/ dynamic compensation in existing and proposed RVPN system. CTU also stated that in subsequent phases HVDC Corridors will be planned from Jaisalmer/Barmer complex.
- 9. RVPN also enquired that with proposed interconnection of Fatehgarh-IV with Bhinmal S/s may cause loading issues in underlying network of Bhinmal S/s after bypassing scheme. CTU stated that in studies, loading of Bhinmal ICTs as well as underlying network is in order in all scenarios after considering bypassing scheme. It was also stated that Bypassing scheme at Bhinmal along with reconductoring (Jodhpur-Kankroli) is already agreed with implementation timeframe progressively from Nov'23 with a provision of suitable switching arrangement inside the Bhinmal substation.

- 10. PSTCL in the meeting as well as their mail dated 08.12.22 stated to increase the intra state generation and load of Punjab in winter and summer solar maximized scenario along with inclusion of solar capacity connected at intra state level. In meeting UPPTCL also stated to review the intra state generation of UP system in both the scenarios as generation in summer is on lower side whereas in winters generation is on higher side. CTU stated that they will review the load generation of Punjab and UP and incorporate it suitably in revised file. Accordingly, CTU incorporated inputs from UP and Punjab in the revised study files circulated on 16.12.22. HVPN stated that they do not have any observations on proposal as well as on studies.
- 11. Based on observations received from Stakeholders as well as discussion held in joint meeting, CTU shared the revised study files to all constituents on 16.12.22 incorporating the suggestions and inputs from UP, Punjab & GRID-INDIA/NRLDC. In revised and additional cases, line loadings in above RE complex were found to be in order as well as voltages were within limit. With above observations the scheme was agreed and to be taken up in ensuing CMETS-NR meeting. The agreed comprehensive Transmission scheme is as under:

## Proposed Transmission system for evacuation of power from Rajasthan REZ Ph-IV (Part-2 : 7.5 GW)

## Northern Region

- A. Fatehgarh-IV PS: 4 GW (4GW (Solar) + 4GW (Wind) + 2 GW BESS)
- Establishment of 4x1500 MVA, 765/400 kV & 5x500 MVA<sup>^</sup>, 400/220 kV Fatehgarh- IV (Section-2) Pooling Station along with 2x240 MVAr (765 kV) Bus Reactor & 2x125 MVAr (400 kV) Bus Reactor
- Fatehgarh-IV (Section-2) PS Bhinmal (PG) 400 kV D/c line (Twin HTLS) along with 50 MVAr switchable line reactor at each end (~200 km)
- LILO of both ckts of 765 kV Fatehgarh-III- Beawar D/c line (2<sup>nd</sup>) at Fatehgarh-IV (Section-2) PS along with 330 MVAr switchable line reactors at Fatehgarh-IV PS end of each ckt of 765 kV Fatehgarh-IV PS Beawar D/c line (formed after LILO) (~15 km)
- Beawar- Mandsaur PS 765 kV D/c line along with 240 MVAr switchable line reactor for each circuit at each end (~250 km)
- > Augmentation by 1x1500 MVA, 765/400 kV ICT at Fatehgarh-II PS (7th)
- > 6 nos. of 220 kV line bays at Fatehgarh-IV PS (for RE connectivity)
- 220kV Sectionalization bay (1 set) along with BC (2 nos.) and TBC (2 nos.) at Fatehgarh- IV PS

## Future provisions at Fatehgarh-IV PS is already approved in 8<sup>th</sup> NCT meeting dated 25.03.22

^incl 1x500MVA ICT to fulfill 'N-1' requirement

## B. Barmer-I PS: 3.5GW (3GW (Solar) + 3GW (Wind) +1 GW BESS)

- Establishment of 4x1500 MVA, 765/400 kV & 5x500 MVA<sup>^</sup>, 400/220 kV Barmer-I Pooling Station along with 2x240 MVAr (765 kV) Bus Reactor & 2x125 MVAr (400 kV) Bus Reactor
- Fatehgarh-III (Section-2) PS Barmer-I PS 400 kV D/c line (Quad) (~50 km)
- > 6 nos. of 220 kV line bays at Barmer-I PS (for RE connectivity)
- 220kV Sectionalization bay (1 set) along with BC (2 nos.) and TBC (2 nos.) at Barmer-I PS

## Future provisions at Barmer-I PS:

## Space for

- > 765/400kV ICT along with bays- 2 no.
- > 765 kV line bays along with switchable line reactors -4 nos.
- > 765kV Bus Reactor along with bay: 1 no.
- ➢ 400 kV line bays −2 no.
- ➤ 400 kV line bays along with switchable line reactor –4 nos.
- > 400/220kV ICT along with bays -5 nos.
- > 400 kV Bus Reactor along with bay: 1 no.
- > 400kV Sectionalization bays: 2 sets
- > 220 kV line bays for connectivity of RE Applications -6 nos.
- > 220kV Sectionalization bay: 2 sets
- ➢ BC (2 nos.) & TBC (2 nos.)
- STATCOM (2x±300MVAr) along with MSC (4x125 MVAr) & MSR (2x125 MVAr)

## ^incl 1x500MVA ICT to fulfill 'N-1' requirement

## C. Common Transmission System for Fatehgarh-IV and Barmer-I in NR

- Establishment of 2x1500 MVA, 765/400 kV Substation at suitable location near Jalore PS along with 2x240 MVAr (765 kV) & 2x125 MVAr (400 kV) Bus Reactor
- Fatehgarh-IV (Section-2) PS Jalore PS 765 kV D/c line along with 240 MVAr switchable line reactor for each circuit at each end (~200 km)
- Barmer-I PS– Jalore PS 765 kV D/c line along with 330 MVAr switchable line reactor for each circuit at Jalore PS end (~165 km)
- Jalore PS-Chittorgarh (PG) 400 kV D/c line along with 50 MVAr switchable line reactor for each circuit at each end (Quad) (~200 km)
- Jalore PS- Mandsaur PS 765 kV D/c line along with 330 MVAr switchable line reactor for each circuit at each end (~320 km)

## Future provisions at Jalore PS:

## Space for

- > 765/400kV ICT along with bays- 4 no.
- > 765 kV line bays along with switchable line reactors -4 no.
- > 765kV Bus Reactor along with bay: 1 no.
- > 400 kV line bays along with switchable line reactor –4 no.
- > 400 kV line bays –4 no.
- > 400 kV Bus Reactor along with bay: 1 no.
- 400kV Sectionalization bay: 2 sets
- > 400/220kV ICT along with bay 6 no. \*
- > 220kV line bays -10 no.\*
- > 220kV Sectionalization bay: 2 sets
- BC (3 nos.) & TBC (3 nos.)
- STATCOM (2x±300MVAr) along with MSC (4x125 MVAr) & MSR (2x125 MVAr)

\* RVPN may confirm the drawl requirement from Jalore PS in future

## Estimated Cost : Rs 14000 Cr (NR Portion)

### Implementation Time-frame: 24 months from SPV transfer/ OM

The agreed transmission scheme Map is attached at Exhibit-I

In addition to above, following transmission scheme is also required in Western region for further dispersal of power for above RE complexes (Fatehgarh-IV and Barmer-I).

## Western Region

## Common Transmission System for Fatehgarh-IV (4GW) and Barmer-I (3.5GW) in Western Region

- Establishment of 765kV Mandsaur Pooling Station along with 2x330MVAr (765kV) Bus Reactors
- Mandsaur PS Indore(PG) 765 kV D/c Line (200km) along with 1x330MVAr switchable line reactor (SLR) on each ckt at Mandsaur end
- Establishment of 765/400 (2x1500MVA) 400/220 (2x500MVA) & 220/132kV (3x200MVA) Kurawar S/s with 2x330MVAr 765kV bus reactor and 1x125MVAr 420kV bus reactor
- Mandsaur Kurawar 765kV D/c line (~235km.) with 240MVAr switchable line reactors at both ends
- > LILO of Indore Bhopal 765kV 765kV S/c line at Kurawar (LILO length 15km.)
- Kurawar Ashtha 400kV D/c (Quad ACSR/AAAC/AL59 moose equivalent) line (65km.)
- > LILO of one circuit of Indore Itarsi 400kV D/c line at Astha (LILO length 30km.)
- Shujalpur Kurawar 400kV D/c (Quad ACSR/AAAC/AL59 moose equivalent) line (40km.)

### Implementation Time-frame: 24 months from SPV transfer/ OM

### Estimated Cost : Rs 6000 Cr (WR Portion)

The transmission system for WR portion was discussed in a meeting amongst CEA, CTUIL, MPPTCL and GRID-INDIA on 01.12.2022, wherein the above system was in-principally agreed. The scheme was further agreed in 13th CMETS-WR meeting held on 07.12.2022

-----X------X------

### Exhibit-l

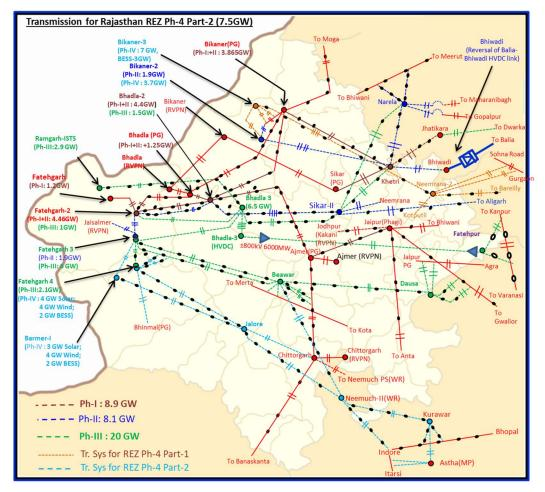


Fig 1: Transmission system for evacuation of power from Rajasthan REZ Ph-IV (Part-2) (Jaisalmer/Barmer Complex)

## Annexure A

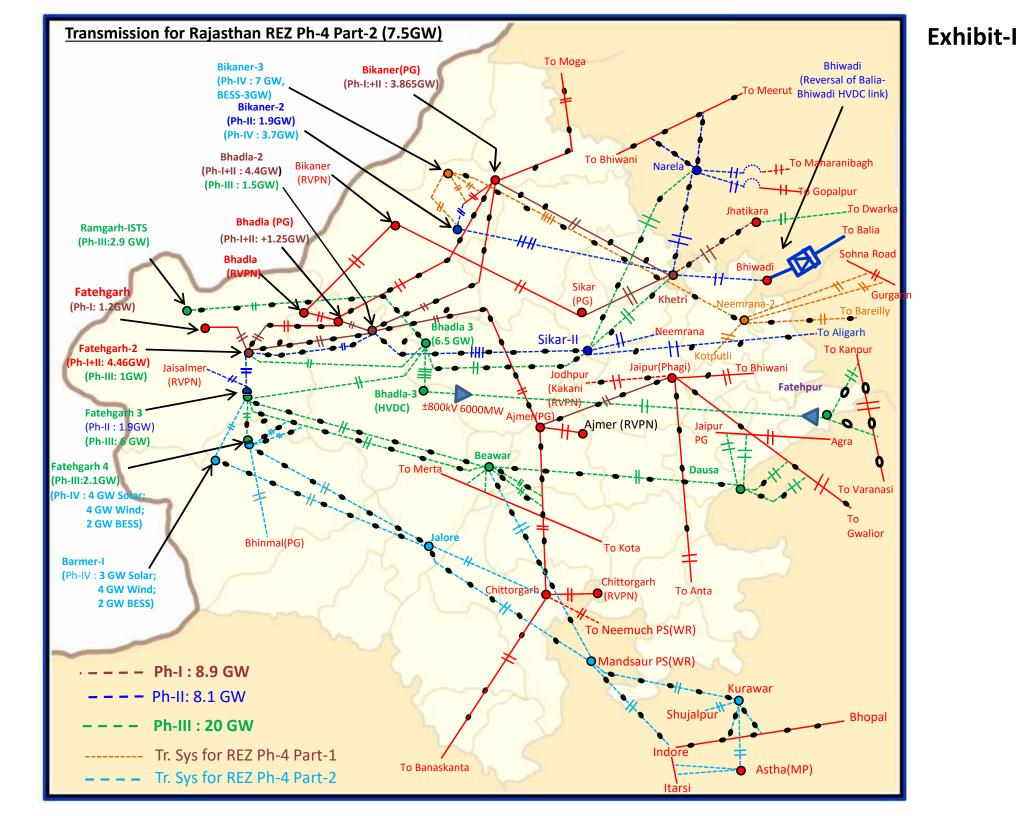
S.No	Name /Designation	Organization
1	Sh. Rajat Dixit	NRPC
2	Ms. Komal	CEA
3	Sh Kanhaiya Singh Kushwaha	CEA
4	Sh Nitin Deswal	CEA
5	Sh. Asif	NRLDC
6	Sh. Gaurav Singh	NRLDC
7	Sh. Sanjay Mathur	RVPN
8	Sh. Rajesh Kumar Jangra	HVPNL
9	Sh. Satyendra Kumar Kumar	UPPTCL
10	Sh. Vivek Khanna	PSTCL
11	Sh. Nitin	PSTCL
12	Sh. Lovleen Singh	DTL
13	Sh. Kashish Bhambhani	CTUIL
14	Sh. Sandeep Kumawat	CTUIL
15	Ms. Ankita Singh	CTUIL
16	Sh. R. Narendra Sathvik	CTUIL

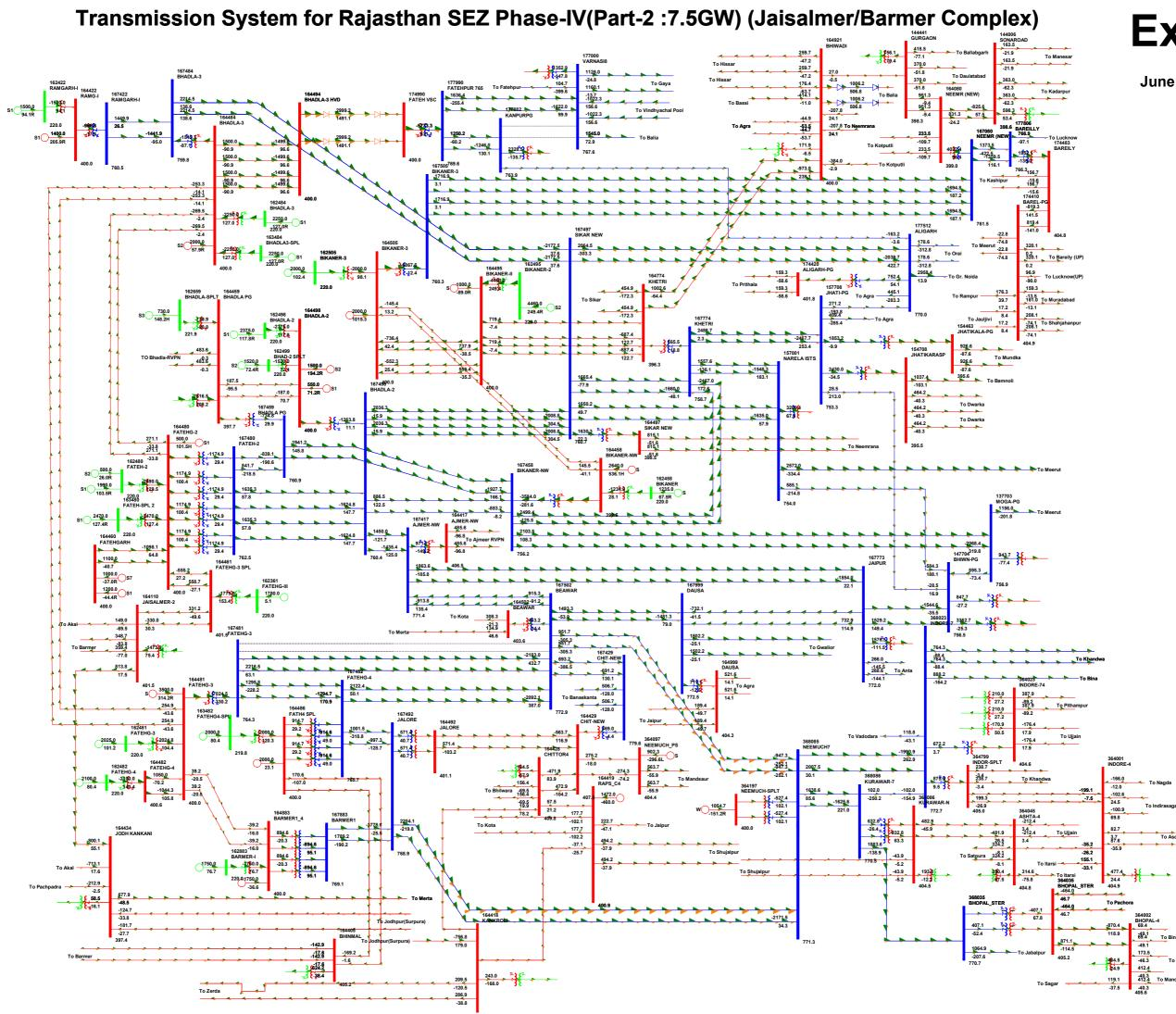
## List of Participants

## **Annexure-II**

## **Study Assumptions**

- Studies were carried out for 2027 time frame for solar maximized scenario (afternoon peak) in June and February seasons. Further, studies were also carried out for June Evening peak & Feb Night Off Peak scenarios based on NR stakeholders request.
- For evacuation studies,100% Solar dispatch for ISTS solar generation and 80% for intra state solar is considered in Northern region. Solar generation in other regions is considered 90-95%. In evening peak & night off peak scenarios, no solar generation is considered.
- 3. During solar maximized scenario of June season, wind Generation of NR is considered as 50% whereas wind generation of other regions is considered 50-55%. During evening peak of June season, wind Generation of NR is considered as 70% whereas wind generation of other regions is considered 70-75%. In Feb Season (Winter), low dispatch (up to 10%) of wind generation is considered in in all regions and all scenarios (solar max and night off peak)
- 4. During solar maximized scenario, Hydro Generation of NR, ER & NER is considered 60-70% and in other regions 30-40% is considered in June season. In Feb season, hydro generation is considered as 30% in all regions.
- During evening peak scenario, Hydro Generation of NR, ER & NER is considered 90-95 % and in other regions 60-70% is considered in June season.
- All India projected Peak Demand by 2027 is considered as per the 19th EPS of CEA as well as based on NR constituents' inputs.
- Central sector/IPP Thermal generation is taken based on merit order dispatch with 55% technical minimum. State sector units dispatched to variable dispatch (55-85%) in a way that maximum thermal units will be available for generation in evening peak.
- In the studies, all India transmission network up to 220kV level has been simulated.
   It includes, existing as well as under construction transmission network

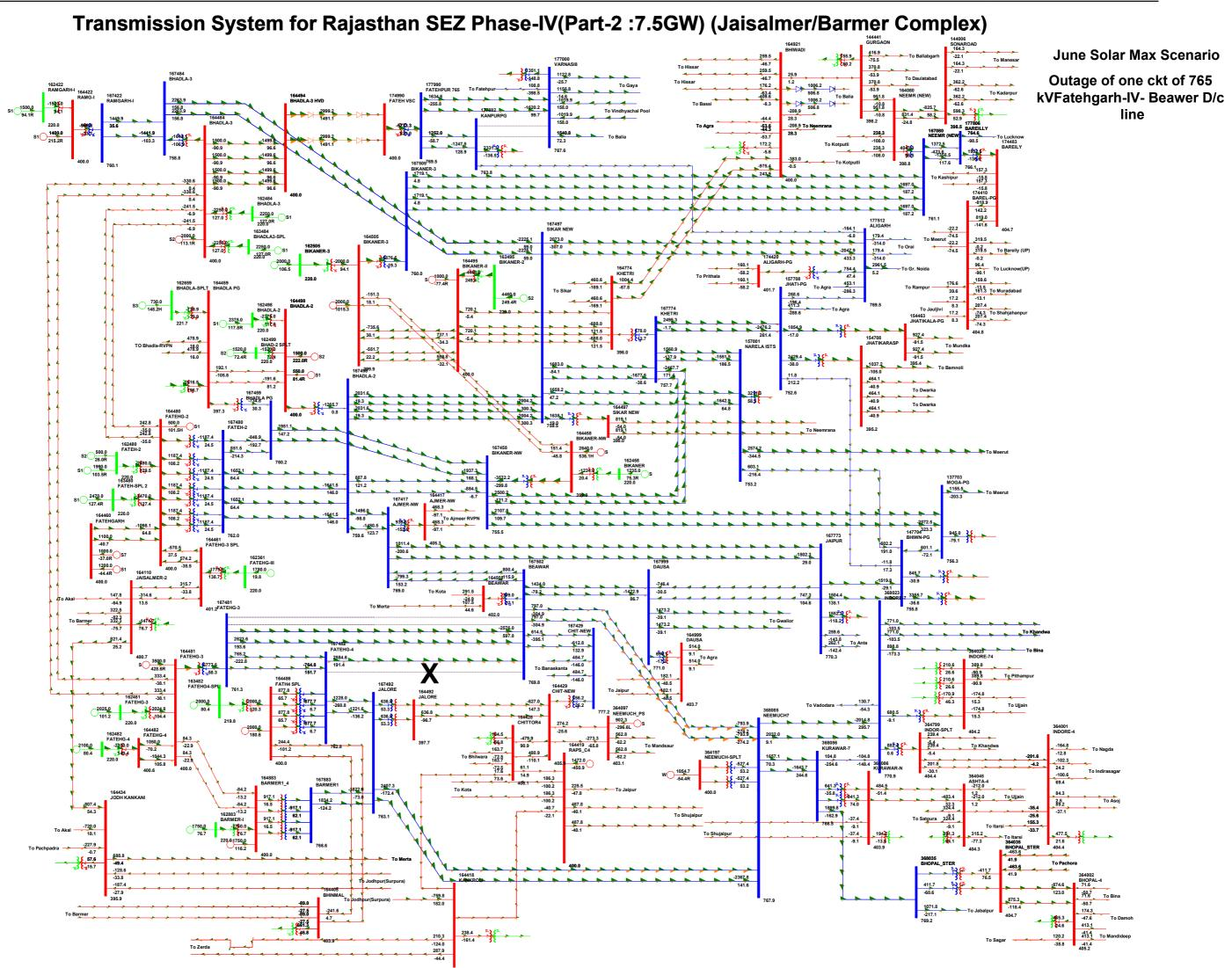


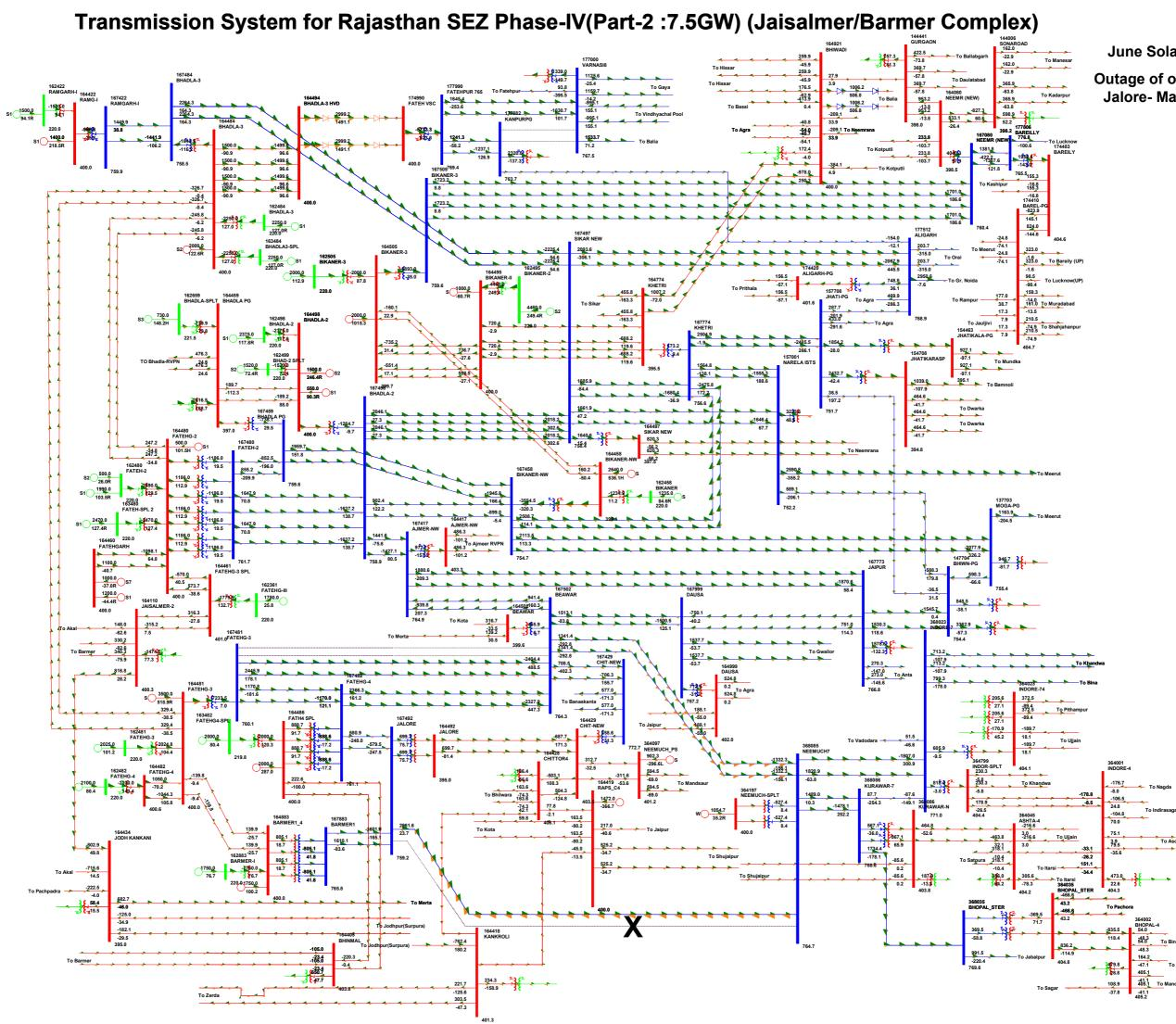


# **Exhibit-II**

## June Solar Max Scenario

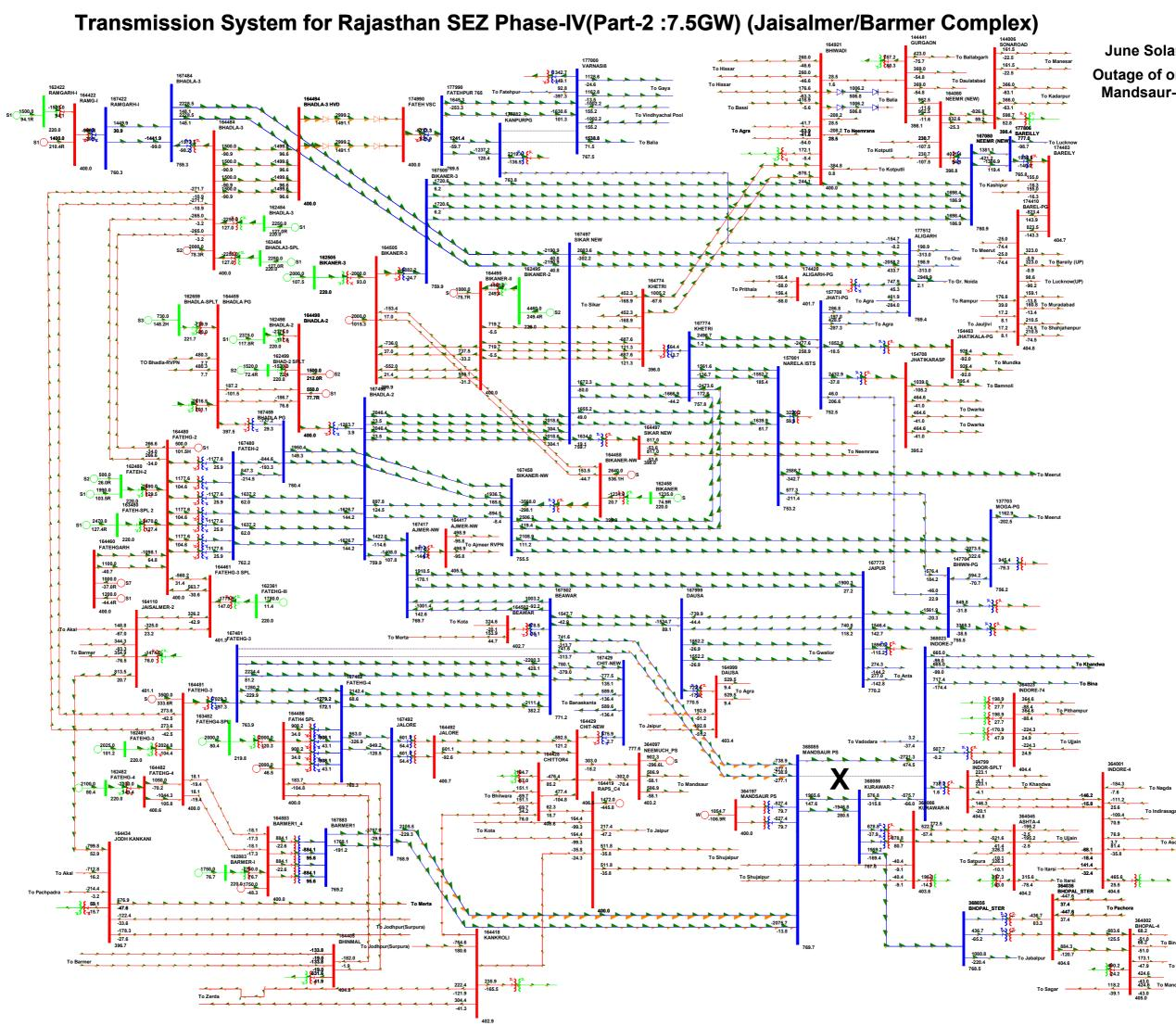
Base Case



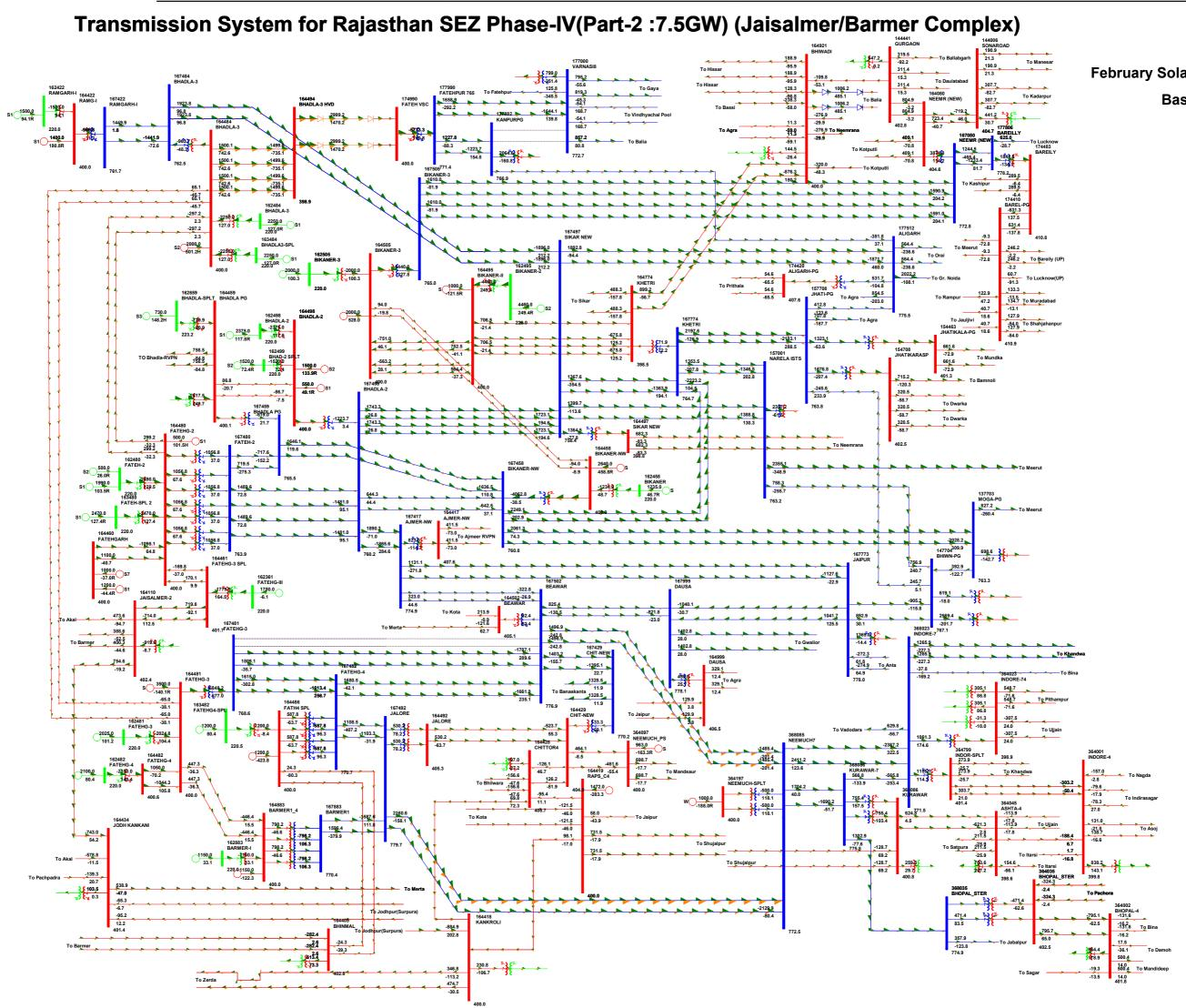


## June Solar Max Scenario

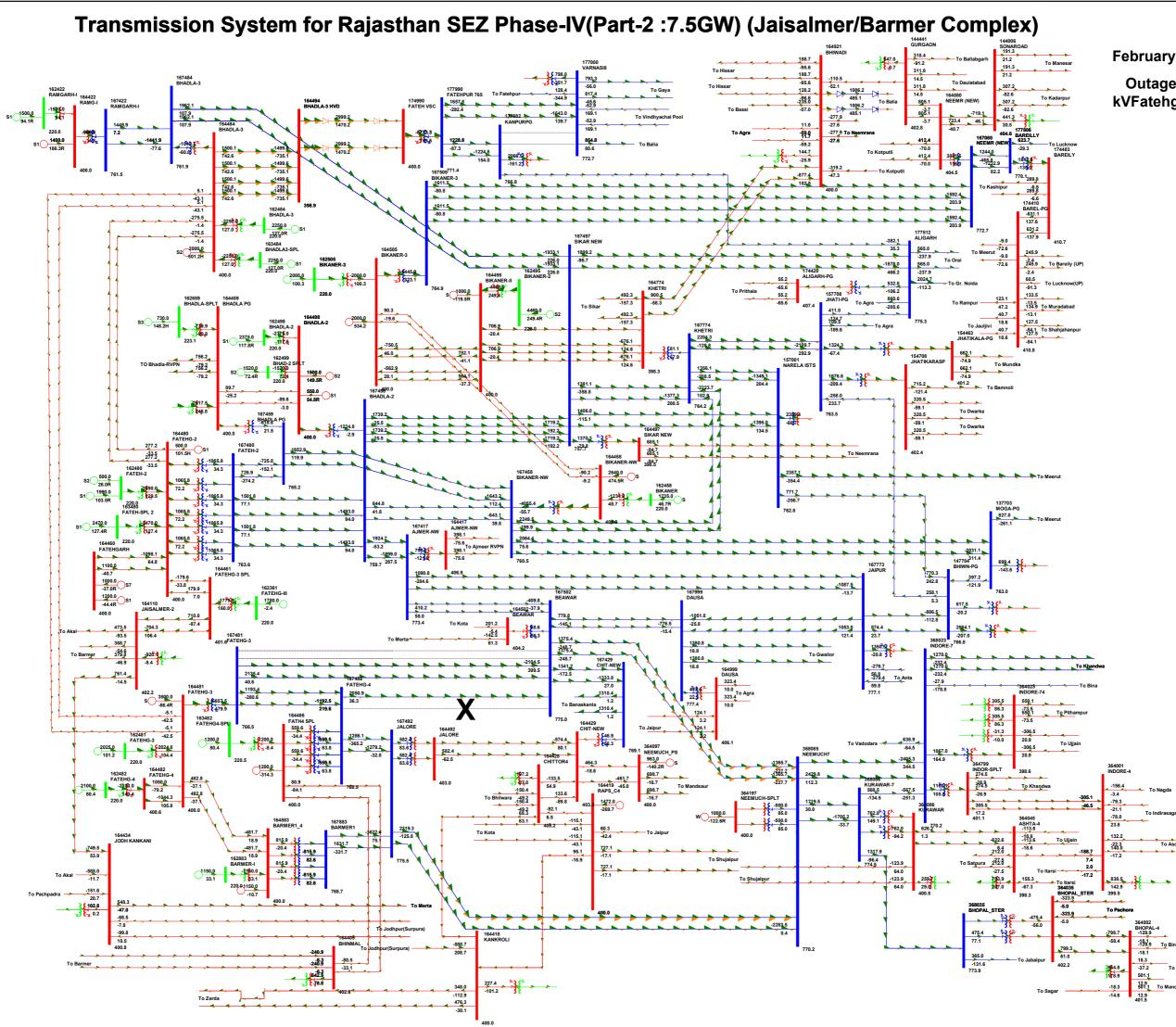
## Outage of one ckt of 765 kV Jalore- Mandsaur D/c line



## June Solar Max Scenario Outage of one ckt of 765 kV Mandsaur- Indore D/c line

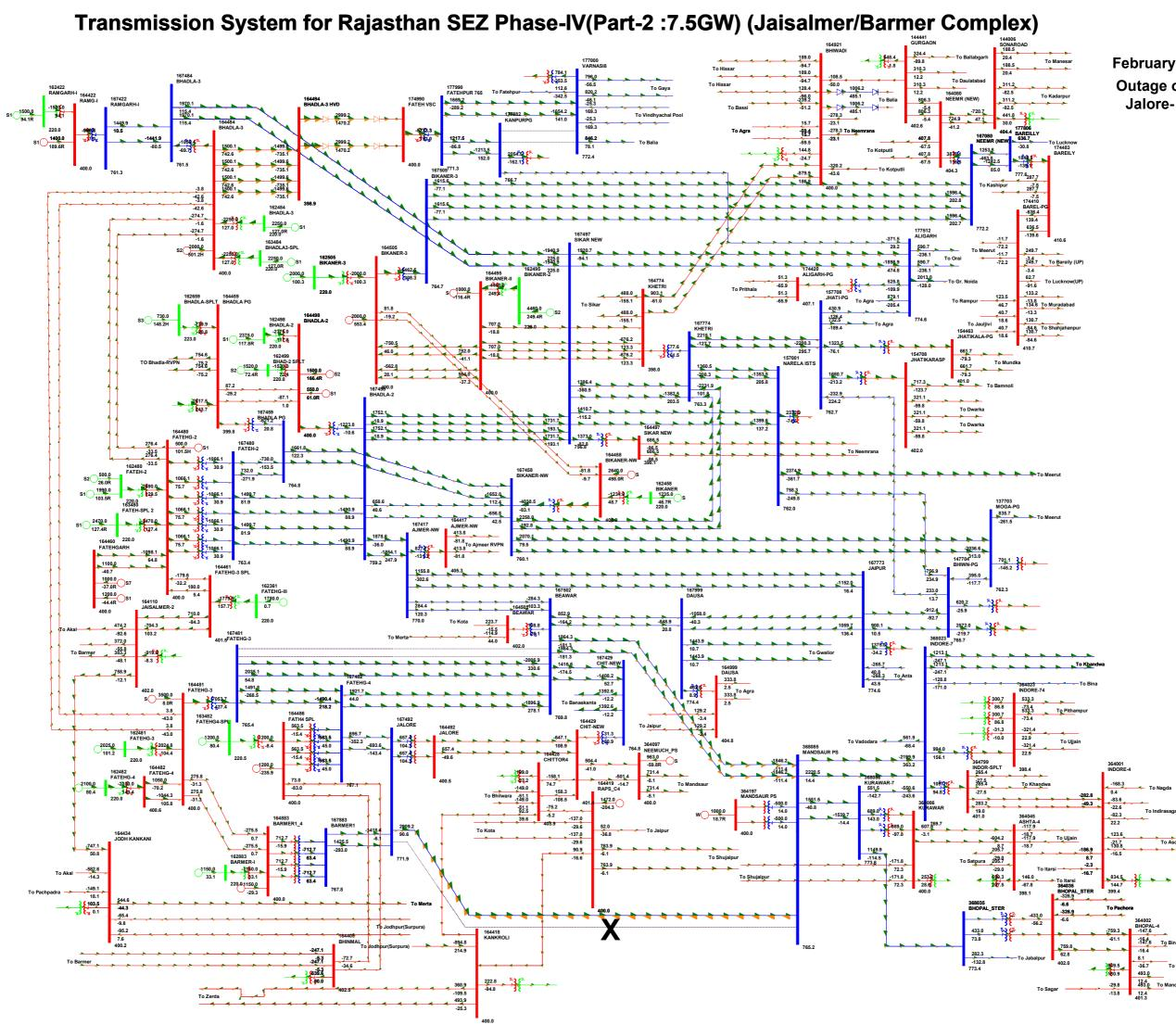


## February Solar Max Scenario Base Case

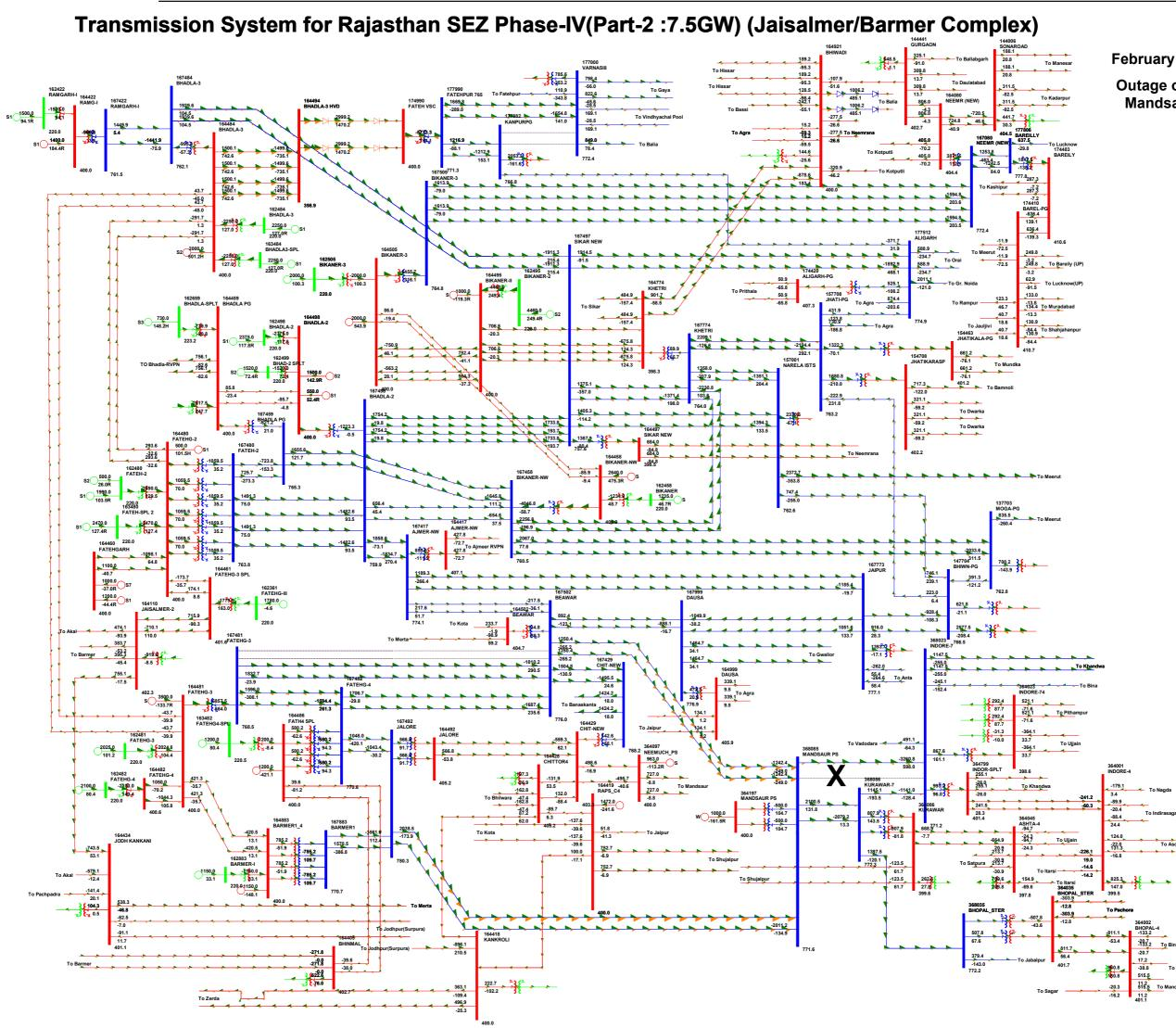


## February Solar Max Scenario

# Outage of one ckt of 765 kVFatehgarh-IV- Beawer D/c line

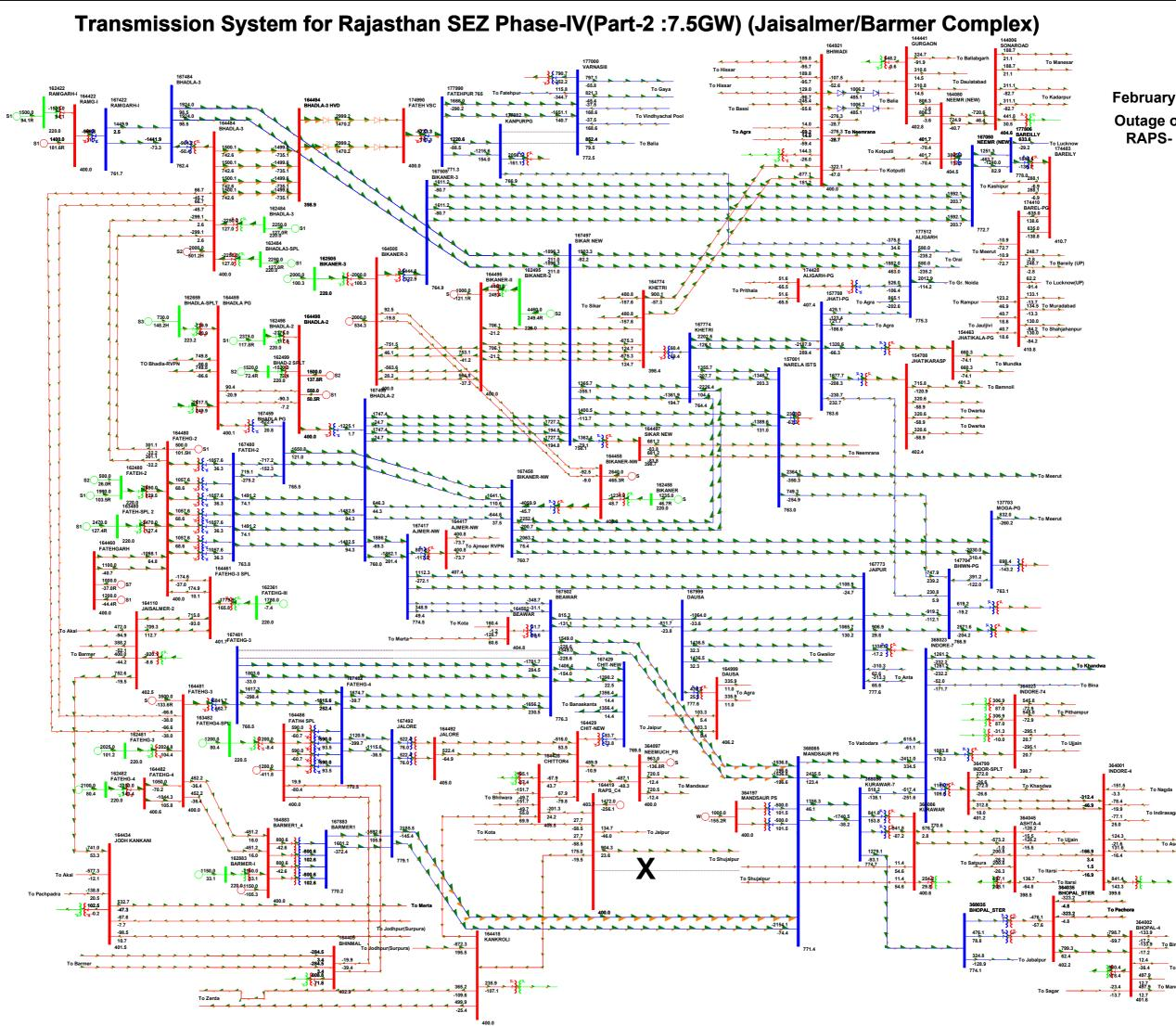


## February Solar Max Scenario Outage of one ckt of 765 kV Jalore- Mandsaur D/c line



## February Solar Max Scenario

## Outage of one ckt of 765 kV Mandsaur- Indore D/c line



## February Solar Max Scenario Outage of one ckt of 400 kV RAPS- Shujalpur D/c line

## Rajasthan Rajya Vidyut Prasaran Nigam Ltd.

(Project, Planning & Monitoring Wing)



## **DETAILED PROJECT REPORT**

## FOR

## 33KV CAPACITOR BANK INSTALLTION/ RE-SHUFFLING PROGRAMME (2021-22)

## JUSTIFICATION OF THE SCHEME

The demand for active power in the transmission system is met by the power generated from the electrical generating stations. Although in alternating power system, reactive power also plays a major role. The demand for this reactive power is mainly originated from the inductive load connected to the system. These inductive loads are generally electromagnetic circuits of electric motors, electrical transformers, the inductance of transmission and distribution networks, induction furnaces, fluorescent lightings, etc. This reactive power should be properly compensated otherwise, the ratio of actual power consumed by the load, to the total power i.e. vector sum of active and reactive power, of the system becomes quite less.

This ratio is alternatively known as the electrical power factor, and a lower ratio indicates a poor power factor of the system. If the power factor of the system is poor, the ampere burden of the transmission, distribution network, transformers, alternators and other types of equipment connected to the system, becomes high for required active power. And hence reactive power compensation becomes so important. This is commonly done by a capacitor bank.

At present the peak load of State of Rajasthan is 14690MW against which total installed capacity of the capacitor banks is 4347MVAR. As per the load profile, the load of the State is growing at 6.54% annual growth rate. This increase load also require additional reactive power compensation using installation of capacitor banks at various substations to maintain power factor and also to maintain a good voltage profile in the transmission system.

Further, the Govt. of Rajasthan has announced to feed the agriculture load through 3phase supply in two block supply arrangement. During the last winter peak season (agriculture season) due to sudden rise in the agriculture load, high reactive power was observed in some districts of Rajasthan. This had resulted in low voltage issue and low power factor at many locations. Further, to supply the power in two blocks, the transmission system is to be strengthen to a great extent with installation of additional transformers & reactors, transmission lines etc. For this increase in the reactive load sufficient reactive power compensation shall be required.

The installation of additional capacitor banks will not only improve the voltage profile and the power factor but will also reduce the transmission & distribution losses in the State which in turn reflected in savings.

In view of achieve above mentioned benefits, to avoid the power cuts and for providing reliable un-interrupted power supply to the industrial and domestic consumers, farmers; zonewise requirement of installation of additional capacitor banks have been planned as per following details:

### 1. **REQUIREMENT OF CAPACITOR BANK IN AJMER ZONE:**

S.	Name of Circle	No.	of	Name of GSS where Cap. Bank is
No.		Bank	of	required
		5.43		
		MVAR		
1.	SE (T&C), Ajmer	3		220 KV GSS Jethana and 132 KV GSS
				Roopangarh & Sawar

### A) New Capacitor Banks:

2.	SE (T&C), Sikar	6	220 KV GSS Danta Ramgarh, Dhod &
			132 KV GSS Kundan, W/W (Sanwali
			Road), Ranoli, Piprali
3.	SE (T&C), Merta	4	220 KV GSS Khinvsar & 132 KV GSS
			Heesaba, Gogelaw, Narwa.
4.	SE (T&C), Babai	1	132 KV GSS Nangli
5.	SE (T&C),	6	132 KV GSS Baroli, Begun, Dhoriya
	Chittor		Choraha, Kanera & Mokhampur
			(Pratapgarh), Chhoti Sadri
6.	SE (T&C),	2	132 KV GSS Kotri, Beegod
	Bhilwara		
	TOTAL	22	22X5.43MVAR

## B) Diversion/Shifting of already installed Capacitor Banks:

S.No	Diverted fro	om	Diverte	ed to
	Name of GSS	Present	Name of GSS	Cap. Bank to be
		Existing		Diverted
		Shunt		
		Capacity		
1.	132 KV GSS	3*5.43	132 KV GSS	1*5.43 MVAR,
	Pilani (T&C	MVAR	Mahapalwas (T&C	Make- Universal
	Babai)		Babai)	
2.	132 KV GSS	2*5.43	220 KV GSS	1*5.43 MVAR,
	Bidiyad (T&C	MVAR	Kuchhera (T&C)	Make-Shreem
	Merta)			
3.	132 KV GSS	2*5.43	132 KV GSS Merta	1*5.43
	Bagot (T&C	MVAR	Road (T&C Merta)	MVAR, Make-
	Merta)			Universal
4.	220 KV GSS	2*5.43	132 KV GSS	1*5.43 MVAR,
	Hamirgarh (T&C	MVAR	Kachola (T&C	Make-Shreem
	Bhilwara)		Bhilwara)	
5.	132 KV GSS	2*5.43	132 KV GSS Dalot	1*5.43 MVAR,
	Bagidora (T&C,	MVAR	(T&C Chittor)	Make ABB
	Chittor)			
6.	132 KV GSS	2*5.43	132 KV GSS	1*5.43 MVAR,
	Rishabhdeo	MVAR	Bhopalsagar(T&C,	Make-Universal
	(T&C, Udaipur)		Chittor)	
7.	220 KV GSS	3*5.43	220 KV GSS Sawa	1*5.43 MVAR,
	Madri	MVAR	(T&C Chittor)	Make-BHEL
8.	132 KV GSS	3*5.43	220 KV GSS Chittor	1*5.43 MVAR,
	Pratapnagar	MVAR	(T&C Chittor)	Make-ABB
	(T&C Udaipur)			
		TOTAL		8x5.43 MVAR

## 2. REQUIREMENT OF CAPACITOR BANK IN JAIPUR ZONE:

A) New Capacitor Banks:

S.	Name of Circle	No. of	Name of GSS where Cap. Bank is
No.		Bank of	required
		5.43	
		MVAR	
1.	SE (T&C), Kota	6	220 KV GSS Bhawanimandi, Baran and
			132 KV GSS Kishanganj, Mangrol,
			Bapawar & Mamoni
2.	SE (T&C), Alwar	8	220 KV GSS Bansur, 132 KV GSS
			Govindgarh, Kherli, Laxmangarh,
			Ramgarh, Pinan, Thanagazi, Telco
3.	SE (T&C), Hindaun	5	132 KV GSS Nangal Sherpur, RIICO
			Dholpur, Bari, Marena.
4.	SE (T&C), SWM	8	220 KV GSS Gangapurcity, 132 KV
			GSS Bamanwas, Keshoraipatan, Bundi,
			Dabi, Baler, Dablana
5.	SE (T&C), Jaipur	2	220 KV GSS Manoharpur, Niwana
	Rural		
TOTAL		29	29X5.43MVAR

## 3. **REQUIREMENT OF CAPACITOR BANK IN JODHPUR ZONE:**

A) New Capacitor Banks:

S.	Name of Circle	No. of	Name of GSS where Cap. Bank is
No.		Bank of	required
		5.43	
		MVAR	
1.	SE (T&C)	8	132 KV GSS S S Nagar, Bapini, Dechu,
	JODHPUR		Chamu, Setrawa, Kalau, Lohawat
2.	SE (T&C) KANKANI	4	132 KV GSS Nathdau, Bana ka Bas,
			Bera, Hatundi
3.	SE (T&C) SIROHI	9	220 KV GSS Sayala, 132 KV GSS
			Reodar, Paladar, Bhadroona, Bagora,
			Poonasa, Daspan, Posaliya, ,
			Swaroopganj
4.	SE (T&C) BARMER	8	220 KV GSS Dhorimanna, 132 KV GSS
			Sedwa, Sata, Ranasar, Sawa, Mehloo,
			Chouhtan, Gadra road
5.	SE (T&C) BIKANER	10	132 KV GSS Chhattargarh, 132 KV
			GSS Bajju, Bhamattsar, Dulchasar,
			Deshnok, Kitasar, Lalandesar,
			Mundsar, Sherera
6.	SE (T&C)	6	132 KV GSS Chandan, Sangarh,
	JAISALMER		Jhinjhiali, Ajasar
7.	SE(T&C),	4	220 KV GSS Bhadra, 132 KV GSS
	Hanumanarh		Fatehgarh, TIBBI, Pallu,
8.	SE (T&C)	1	220 KV GSS Halasar
	Ratangarh		
	TOTAL		50X5.43MVAR

DPR- CAPACITOR BANK RE-SHUFFLING

### B) Diversion/Shifting of already installed Capacitor Banks:

S.	Diverted from	Diverted	Capacitor Bank	Remark
No		to	details	
	Name of GSS	Present	Name of GSS	Cap. Bank to
		Existing		be Diverted
		Shunt		
		Capacity		
1	132 KV GSS Banar	2x5.43	132 KV GSS	1x5.43 MVAR
	(T&C Jodhpur)	MVAR	Kirmarsariya (T&C	BHEL Make
			Jodhpur)	
2	132 KV GSS Barmer	2x5.43	132 KV GSS Juna	1x5.43 MVAR
	(T&C Barmer)	MVAR	Meetha Khera	ABB Make
			(T&C Barmer)	
3	132 KV GSS Pugal	2x5.43	132 KV GSS RD-	1x5.43 MVAR
	Road (T&C Bikaner)	MVAR	710 (T&C Bikaner)	BHEL Make
	3x5.43 MVAR			

As elaborated above, there is a total requirement of installation of **548.43 MVAR (101x5.43 MVAR)** of new 33 kV Shunt Capacitor Banks for the FY 2021-22 and also diversion of **59.73 MVAR (11x5.43 MVAR)** capacitor banks to newly identified substations.

## ESTIMATED COST OF SCHEME

The tentative estimated cost for the scheme of capacitor bank installation/ re-shuffling program 2021-22 works out to **Rs. 3887.37 lacs** as per the abstract cost estimate of the scheme is given at **Annex.-I**. The zone-wise breakup of the estimated cost has been given at **Annex-II**, **III & IV**. The estimation has been made as per the standard layout and quantity of the material required for installation of capacitor bank at a substation which is placed at **Annex-V** and estimate for diversion of an existing capacitor bank has been given at **Annex-VI**.

### **PROVISION IN ANNUAL PLAN**

A tentative provision of Rs. 600 lacs has been kept in the Annual Plan 2021-22 in the head of installation of capacitor banks, which shall be utilised for starting the execution of this scheme. Sufficient provisions (if required) shall be made for this scheme during revision of the Annual Plan 2021-22 by diversion of budget from the other schemes in which there is slow progress of work. The balance provision required for completion of this scheme shall be made as per progress of this scheme.

Requisite approval of the Govt. of Rajasthan under section- 68 of the Electricity Act, 2003 shall be obtained. A copy of the project scheme shall also be sent to the RERC as per regulation 3(1) of the "Investment Approval Regulations" after approval of the scheme by the WTDs.

## APPROVAL OF SCHEME

The Whole Time Director (WTDs) of RVPN on dated 02.07.2021 have considered the proposal and accorded administrative and financial approval for the scheme of capacitor bank installation/ re-shuffling program 2021-22 at total estimated cost of **Rs. 3887.37 lacs** as per following details:

S.NO.	ZONE	COST OF NEW	COST OF	TOTAL
		BANK	DIVERTED	(RS. LACS)
		INSTALLTION	CAPACITOR	
			BANKS	
1	JAIPUR	1053.86	-	1053.86
2	AJMER	799.48	157.84	957.32
3	JODHPUR	1817.00	59.19	1876.19
	TOTAL	3670.34	217.03	3887.37

The Whole Time Director (WTDs) of RVPN accorded its administrative & financial sanction of said scheme subjected to the approval of funding of the scheme from the Power System Development Fund (PSDF) through NLDC, POSOCO.

\*\*\*\*\*



RAJASTHAN RAJYA VIDYUT PRASARAN NIGAM LIMITED. [Corporate Identity Number (CIN):U40109RJ2000SGC016485] (Regd. Office: Vidyut Bhawan, Jan Path, Jyoti Nagar, Jaipur - 302 005) OFFICE OF THE SUPERINTENDING ENGINEER (PROJECT & PLANNING) ① +91-141-2740623, Fax:+91-141-2740794; e-mail: se.pp@rvpn.co.in; website:www.rvpn.co.in



No. RVPN/SE(P&P)/XEN -2/AE-III/ F. 197[A] /D 1499 Jaipur, Dt. 10 11/2022

## **Member Secretary**

Northern Regional Power Committee, 18-A, Shaheed Jeet Singh Marg, Katwaria Sarai, New Delhi-110016

**Sub:**- Submission of "Detailed Justification Note" with adopted methodology for calculation for 33 kV Capacitor Banks Installation/Re-shuffling programme of RVPN for FY 2021-22.

Ref:- Meeting discussion dated 03.11.2022 with NRPC.

Dear Sir,

This is in reference to meeting held on 03.11.2022 regarding Capacitor Banks Installation/Re-shuffling programme of RVPN for FY 2021-22. As per the discussion, a detailed justification note with methodology adopted for calculation of capacitor banks is being submitted to supplement the DPR, already submitted to your office for kind consideration and early appraisal of the scheme.

Yours sincerely,

K.Meena)

Chief Engineer (PP&D)

Copy submitted to the following for information and further necessary action:-

1. The Chief Engineer (LD), RVPN, Heerapura, Jaipur.

Chief Engineer (PP&D)

## Rajasthan Rajya Vidyut Prasaran Nigam Ltd.

(Project, Planning & Monitoring Wing)



# DETAILED JUSTIFICATION FOR DPR for 33 kV CAPACITOR BANK INSTALLTION/ RE-SHUFFLING PROGRAMME (2021-22)

A meeting was convened through video conferencing on 03.11.2022 with NRPC regarding 33 kV Shunt Capacitor Installation/Re-Shuffling programme of RVPN. As per the discussion in the meeting, detailed justification note along with adopted methodology is being submitted to supplement the DPR for consideration & approval of the NRPC-

It is well established fact that any power system requires adequate rective power compensation not only to improve the voltage profile and the power factor but also to reduce the transmission & distribution losses in the State which in turn reflects in the savings. In Rajasthan, being an agrarian & renewable energy surplus state, there exists multi dimensional power system which is in dire need of adequate reactive power compensation. Installation of capacitor banks will help Rajasthan in managing multiple issues such as-

- <u>Increasing Peak Load</u>- As per the recent study, Rajasthan's peak demand of 16012 MW has been registered in June-22 with 9.6% growth as compared to last year. In winters, due to agriculture season, it is expected to further rise to 16500-17000 MW. This load will also require additional reactive power compensation using installation of capacitor banks at various substations.
- 2. <u>Two Block Supply-</u> Government of Rajasthan, in its commitment to help farmers meet out their load demand, has announced feeding the agricultural load through 2 block supply arrangement. This shift from 3-block supply arrangement to 2-block supply arrangement will require system strengthning i.e. installation of additional transformers, reactors & laying of more EHV lines etc. This will require more units of capacitor banks for reactive power compensation. Furthermore, in last winter season due to sudden rise in the agriculture load, high reactive power was observed in some districts of Rajasthan. This had resulted in low voltage issue and low power factor at many locations. To counter this issue, sufficient reactive compensation is required.
- 3. <u>Connectivity of RVPN's grids with Solar/Wind gerenation-</u> Presently, Rajasthan has approximately 14.5 GW of solar generation & 4.5 GW of wind gerenation connected with RVPN's grid. Seasonal & diurnal changes in RE generation causes changes in voltage profile of the substations which in turn causes fluctuations in the power system. These fluctuations may result into severe low voltage problems at various ends disrupting the balance of power system. Further, reactive power compensation at solar level has been inadequate so far, hence RVPN urgently needs capacitor bank units at various substations to overcome the extreme low voltage problems due to RE generation.
- 4. <u>Absence of adequate reactive compensation at DISCOMs level-</u> Reactive power compensation at 33kV or 11 kV level is very poor, which enables reactive power to travel to EHV systems and cause severe voltage problems. This issue can be addressed with installation of adequate capacitor banks at EHV level as well as at 33kV/11kV level.

5. <u>Control of Power Factor & low volatge problems</u>- As per the guidelines, power factor should be close to unity but must not be less than 0.95, wherever possible. In order to achieve that, installation of capacitor banks is necessary.

## Methodology adopted for calculation of requirement of Capacitor banks

- Firstly, peak load of the FY 19-20 & 20-21 for individual grid substations was collected along with registered power factor and voltages at that instant for 33 kV level. It is noteworthy that Rajasthan being an agriculture dependent state, most of substations' peak load is registered in the month of January during Rabi season. Peak load data of FY 21-22 was incorporated later to show the continuous load growth in the region and to justify the demand of capacitor banks as proposed.
- Using the data collected, maximum MVAR drawl was calculated at that GSS; & comparing the data for last three years, it is evident that MVAR drawl is increasing per year with increasing load. Also, it is assumed that maximum MVAR drawl was at the same time at which peak load has been registered because historically, both the peak load data and maximum MVAR drawl has been registered in the month of January only.
- Further, to increase the the power factor above 0.95 and near to unity, effect of proposed shunt capacitor bank was taken into consideration to arrive at the anticipated power factor. Resultantly, power factor have improved considerably due to proposed shunt capacitor banks.
- This methodology was applied on various proposals received from the field and after due evaluation, 101 Nos. of shunt capacitor banks of 5.43 MVAR capacity were proposed to be installed and 11 Nos. of existing capacitor banks were proposed to be diverted to another location for improved power factor correction.

The Whole Time Director (WTDs) of RVPN on dated 02.07.2021 have considered the proposal and accorded administrative and financial approval for the scheme of capacitor bank installation/ re-shuffling program 2021-22 at total estimated cost of Rs. 3887.37 lacs as per following details:

S.NO.	ZONE	COST OF NEW BANK INSTALLTION	COST OF DIVERTED CAPACITOR BANKS	TOTAL (RS. LACS)
1	JAIPUR	1053.86	-	1053.86
2	AJMER	799.48	157.84	957.32
3	JODHPUR	1817.00	59.19	1876.19
	TOTAL	3670.34	217.03	3887.37

## ESTIMATED COST OF SCHEME

The tentative estimated cost for the scheme of capacitor bank installation/ re-shuffling program 2021-22 works out to **Rs. 3887.07 lacs** as per the abstract cost estimate of the scheme.

## Detailed Justification for capacitor banks under Jodhpur Zone

50 Nos. of capacitor banks have been identified to be installed at 46 Nos. of locations along with 04 Nos. of capacitor banks to be diverted from one location to another as detailed hereunder-

A) New Capacitor Banks:

S.	Name of Circle	No. of	Name of GSS where Cap. Bank is
No.		Bank of	required
		5.43	
		MVAR	
1.	SE (T&C)	8	132 KV GSS S S Nagar, Bapini, Dechu,
	JODHPUR		Chamu, Setrawa, Kalau, Lohawat
2.	SE (T&C) KANKANI	4	132 KV GSS Nathdau, Bana ka Bas,
			Bera, Hatundi
3.	SE (T&C) SIROHI	9	220 KV GSS Sayala, 132 KV GSS
			Reodar, Paladar, Bhadroona, Bagora,
			Poonasa, Daspan, Posaliya, ,
			Swaroopganj
4.	SE (T&C) BARMER	8	220 KV GSS Dhorimanna, 132 KV GSS
			Sedwa, Sata, Ranasar, Sawa, Mehloo,
			Chouhtan, Gadra road
5.	SE (T&C) BIKANER	10	132 KV GSS Chhattargarh, 132 KV
			GSS Bajju, Bhamattsar, Dulchasar,
			Deshnok, Kitasar, Lalandesar,
			Mundsar, Sherera
6.	SE (T&C)	6	132 KV GSS Chandan, Sangarh,
	JAISALMER		Jhinjhinyali, Ajasar
7.	SE(T&C),	4	220 KV GSS Bhadra, 132 KV GSS
	Hanumanarh		Fatehgarh, TIBBI, Pallu,
8.	SE (T&C)	1	220 KV GSS Halasar
	Ratangarh		
	TOTAL	50	50X5.43MVAR
	n/Shifting of already inc		

B) <u>Diversion/Shifting of already installed Capacitor Banks:</u>

S.	Diverted from	Diverted	Capacitor Bank	Remark
No		to	details	
	Name of GSS	Present	Name of GSS	Cap. Bank to
		Existing		be Diverted
		Shunt		
		Capacity		
1	132 KV GSS Banar	2x5.43	132 KV GSS	1x5.43 MVAR
	(T&C Jodhpur)	MVAR	Kirmarsariya (T&C	BHEL Make
			Jodhpur)	

2	132 KV GSS Barmer (T&C Barmer)	2x5.43 MVAR	132 KV GSS Juna Meetha Khera (T&C Barmer)	1x5.43 MVAR ABB Make
3	132 KV GSS Pugal	2x5.43	132 KV GSS RD-	1x5.43 MVAR
	Road (T&C Bikaner)	MVAR	710 (T&C Bikaner)	BHEL Make
	T	OTAL		3x5.43 MVAR

Corresponding calculations have been attached as Annexure-A. Key outcomes are mentioned as follows-

- Jodhpur zone, due to its topology & terrain, is heavily dependent on agriculture. Coupled with scanty rainfall, irrigation become major source of water for crops and that makes the electricity a chief component of their livlihood. As such, year by year agriculture load is increasing on grid substations forcing RVPN to enhance their transformer capacities. This increased load has resulted in increased MVAR drawl which needs to be compensated by installing capacitor banks.
- 2. Being a renewable energy surplus area, seasonal & diurnal changes in RE generation causes changes in voltage profile of the substations which in turn causes fluctuations in the power system. These fluctuations may result into severe low voltage problems at various ends disrupting the balance of power system. Further, reactive power compensation at solar level has been inadequate so far, hence RVPN urgently needs capacitor bank units at various substations to overcome the extreme low voltage problems due to RE generation.
- 3. Moreover, as per recent directions of Government of Rajasthan, agriculture load is to be supplied through two block supply instead of earlier given three block supply, which has directly caused increase in load upto 1.5 times of the existing load.
- 4. Effect of these factors is seen on the voltage profiles of the substations where severe low voltages have been recorded and transformer tap operations need to be performed to maintain voltages near 33 kV/132 kV level.
- 5. In those areas, where new substations have been constructed nearby the existing ones diverting their load, capacitor banks due to redundency have been diverted to new locations. i.e. 132 kV GSS Barmer to 132 kV GSS Juna Metha Khera & 132 kV GSS Pugal to 132 kV GSS RD 710.
- As 132 kV GSS Banar is being upgraded to 220 kV level, its 33/11 kV yard is getting dismantled. Due to this, already existing 02 Nos. of capacitor banks at Banar have been diverted to 132 kV GSS Kirmarsariya & 132 kV GSS Bana Ka Bas.

# Detailed Justification for capacitor banks under Ajmer Zone

22 Nos. of capacitor banks have been identified to be installed at 22 Nos. of locations along with 08 Nos. of capacitor banks to be diverted from one location to another as detailed hereunder-

## A) New Capacitor Banks:

S.	Name of Circle	No.	of	Name of GSS where Cap. Bank is
No.		Bank	of	required
		5.43		

		MVAR	
1.	SE (T&C), Ajmer	3	220 KV GSS Jethana and 132 KV GSS
			Roopangarh & Sawar
2.	SE (T&C), Sikar	6	220 KV GSS Danta Ramgarh, Dhod &
			132 KV GSS Kundan, W/W (Sanwali
			Road), Ranoli, Piprali
3.	SE (T&C), Merta	4	220 KV GSS Khinvsar & 132 KV GSS
			Heesaba, Gogelaw, Narwa.
4.	SE (T&C), Babai	1	132 KV GSS Nangli
5.	SE (T&C),	6	132 KV GSS Baroli, Begun, Dhoriya
	Chittor		Choraha, Kanera & Mokhampur
			(Pratapgarh), Chhoti Sadri
6.	SE (T&C),	2	132 KV GSS Kotri, Beegod
	Bhilwara		
	TOTAL	22	22X5.43MVAR

B) Diversion/Shifting of already installed Capacitor Banks:

S.No	Diverted fro	om	Diverte	d to
	Name of GSS	Present	Name of GSS	Cap. Bank to be
		Existing		Diverted
		Shunt		
		Capacity		
1.	132 KV GSS	3*5.43	132 KV GSS	1*5.43 MVAR,
	Pilani (T&C	MVAR	Mahapalwas (T&C	Make- Universal
	Babai)		Babai)	
2.	132 KV GSS	2*5.43	220 KV GSS	1*5.43 MVAR,
	Bidiyad (T&C	MVAR	Kuchhera (T&C)	Make-Shreem
	Merta)			
3.	132 KV GSS	2*5.43	132 KV GSS Merta	1*5.43
	Bagot (T&C	MVAR	Road (T&C Merta)	MVAR, Make-
	Merta)			Universal
4.	220 KV GSS	2*5.43	132 KV GSS	1*5.43 MVAR,
	Hamirgarh (T&C	MVAR	Kachola (T&C	Make-Shreem
	Bhilwara)		Bhilwara)	
5.	132 KV GSS	2*5.43	132 KV GSS Dalot	1*5.43 MVAR,
	Bagidora (T&C,	MVAR	(T&C Chittor)	Make ABB
	Chittor)			
6.	132 KV GSS	2*5.43	132 KV GSS	1*5.43 MVAR,
	Rishabhdeo	MVAR	Bhopalsagar(T&C,	Make-Universal
	(T&C, Udaipur)		Chittor)	
7.	220 KV GSS	3*5.43	220 KV GSS Sawa	1*5.43 MVAR,
	Madri	MVAR	(T&C Chittor)	Make-BHEL
8.	132 KV GSS	3*5.43	220 KV GSS Chittor	1*5.43 MVAR,
	Pratapnagar	MVAR	(T&C Chittor)	Make-ABB
	(T&C Udaipur)			
		TOTAL		8x5.43 MVAR

Corresponding calculations have been attached as Annexure-B.

Key outcomes are mentioned as follows-

- Ajmer zone is a combination of Agriculture, urban & industrial load along with renewable energy inputs at few grid substations. Seasonal & diurnal changes in RE generation causes changes in voltage profile of the substations which in turn causes fluctuations in the power system. These can be ovecome by adequate compensation at places like 132 kV GSS Dalot.
- 2. Moreover, as per recent directions of Government of Rajasthan, agriculture load is to be supplied through two block supply instead of earlier given three block supply, which has directly caused increase in load upto 1.5 times of the existing load.
- 3. Effect of these factors is seen on the voltage profiles of the substations where severe low voltages have been recorded and transformer tap operations need to be performed to maintain voltages near 33 kV/132 kV level.
- 4. In those areas, where new substations have been constructed nearby the existing ones diverting their load, capacitor banks due to redundency have been diverted to new locations.

# Detailed Justification for capacitor banks under Jaipur Zone

29 Nos. of capacitor banks have been identified to be installed at 27 Nos. of locations along as detailed hereunder-

4.	SE (T&C), SWM	8	Dholpur, Bari, Marena. 220 KV GSS Gangapurcity, 132 KV
3.	SE (T&C), Hindaun	5	Ramgarh, Pinan, Thanagazi, Telco 132 KV GSS Nangal Sherpur, RIICO
2.	SE (T&C), Alwar	8	220 KV GSS Bansur, 132 KV GSS Govindgarh, Kherli, Laxmangarh,
			132 KV GSS Kishanganj, Mangrol, Bapawar & Mamoni
1.	SE (T&C), Kota	6	220 KV GSS Bhawanimandi, Baran and
		5.43 MVAR	
S. No.	Name of Circle	No. of Bank of	Name of GSS where Cap. Bank is required

A) New Capacitor Banks:

Corresponding calculations have been attached as Annexure-C.

Key outcomes are mentioned as follows-

1. Jaipur zone is highly industrialized and urban centered along with vast patches of agricultural field with renewable energy inputs at few grid substations. Seasonal

& diurnal changes in RE generation causes changes in voltage profile of the substations which in turn causes fluctuations in the power system. The pace at which industrialization is taking place in Jaipur zone specially NCR forces RVPN to enhance transformer capacities at various places.

- 2. Moreover, as per recent directions of Government of Rajasthan, agriculture load is to be supplied through two block supply instead of earlier given three block supply, which has directly caused increase in load upto 1.5 times of the existing load.
- 3. Effect of these factors is seen on the voltage profiles of the substations where severe low voltages have been recorded and transformer tap operations need to be performed to maintain voltages near 33 kV/132 kV level.

							REQUI						FOR THE	FY 202	1-22										Annexure-C
										Zone : Zo FY 2019-2		RVPN J	AIPUR		м	aximun	1 recoi	rded lo	ad FY	2020-21					
S N	Name of Circle	Name of GSS	132/ 33 KV Tran sfor mer MVA Capa city	Approv ed 132/33 KV Transfo rmer Aug. MVA Capacit y	Total 132/33 KV Transfo rmer Capacit y after Augume ntion	Capacit y (MVAR)	Max MVAR	Load in MW	Voltage	At Maxim Corresp onding Voltage at 132 kV level	Corresp onding Voltage at 220 kV level (For 220 kV GSS)	R P.F.	Swiched on capacity of Shunt Capacito r (MVAR)	Antici pated P.F.	Max. MVAR	spond	g volta	g Volt age	age at 220 kV level (For	Corres pondin g PF	Swic hed on capa city of Shun t Capa citor (MVA R)	Antici pated P.F.	Shunt Capacitor proposed for financial year 2021-22 (MVAR)	Qty of shunt capacitor banks after proposed	Remarks
1		220 KV GSS BHAWANIMANDI	25	25	50	0	11.46	20.22	33.8	133	219	0.87	0	0.958	12.68	19.64	33	132	203	0.84	0	0.938	5.43	1	Power factor is improving considerably after installation of 01 No. of capacitor bank.
2	2	220 KV GSS Baran	25		25	0	4.60	8.32	33.5	133	206	0.97	0	0.995	3.45	13.75	32.5	132	206	0.97	0	0.990	5.43	1	Looking to the future load growth in nearby Kota-Baran-Chabra area, capacitor bank is proposed.
	3	132 KV GSS Kishanganj	50		50	5.43	4.78	23.54	33	129.7		0.98	5.43	1.000	13.92	38.36	33.3	129		0.94	5.43	0.976	5.43	2	With existing one capacitor bank, power factor has dropped to 0.94 in 20-21. Also, new 20/25 MVA Trf-II augmented on 08.10.2020. A new Capacitor Bank of 5.43 MVAR Required as Mostly the load is agricultural.
4	KOTA	132 kV GSS RVPN, Mangrol	25		25	0	4.21	9.24	32	126		0.91	0	0.991	8.71	17.01	33.5	133		0.89	0	0.982	5.43	1	Capacitor bank is required as pf is hovering around 0.9.
5		132 KV GSS BAPAWAR	37.5		37.5	5.43	16.60	34.28	33	129.5		0.9	5.43	0.951	16.60	34.28	33	130		0.9	5.43	0.951	5.43	2	Power factor is improving considerably after installation of 01 No. of capacitor bank.
		132KV GSS RVPN Mamoni (Baran)	50		50	5.43	6.21	24.78	33	125	-	0.97	5.43	1.000	12.96	42.22	33.9	125	-	0.96	5.43	0.984	5.43	2	The 132KV Kelwara- Mamoni Line is Radial feeder and voltage received at mamoni in the Agriculture season is low up to 112 KV and PF is also low position variable, therefore for 01 No. 33KV ,5.43 MVAR Capacitor bank must be required.
	,	132 KV GSS,GOVINDGARH(ALWA R)	50		50	5.43	10.63	19.8	33	126.5		0.881	O	1.000	8.13	23.50	33.4	128		0.95	5.43	0.993	5.43	2	Due to its location in NCR and presence of high urban & industrial load, further growth is expected in future, thus proposing a new capacitor bank.

										1	FY 2019-2	20				м	aximun	n recor	ded lo	ad FY	2020-21	L				
				132/	Approv	Total	Installe				At Maxin	num MVAF	2				_			COIL		_				
s	_ I P	lame of Circle	Name of GSS	132/ 33 KV Tran sfor mer MVA Capa city	ed 132/33 KV Transfo rmer Aug. MVA Capacit y	120/22	Capacit or Capacit y (MVAR)	Max MVAR	Load in MW	Voltage in kV	Corresp onding Voltage at 132 kV level	Corresp onding Voltage at 220 kV level (For 220 kV GSS)	P.F.	Swiched on capacity of Shunt Capacito r (MVAR)	Antici pated P.F.	Max. MVAR	Corre spond ing load in MW	ndin g volta ge in kV	espo ndin g Volt age	espo ndin g Volt age at 220 kV level (For	Corres pondin g PF	Swic hed on capa city of Shun t Capa citor (MVA R)	Antici pated P.F.	Shunt Capacitor proposed for financial year 2021-22 (MVAR)	Qty of shunt capacitor banks after proposed	Remarks
:	3		132 KV GSS, RVPN, Kherli (Alwar)	75		75	10.86	11.66	46.52	32.5	132		0.97	10.86	0.991	13.89	47.62	33	130		0.96	5.43	0.998	5.43	3	Due to its location in NCR and presence of high urban & industrial load, further growth is expected in future, thus proposing a new capacitor bank.
	,		132 KV GSS, Laxmangarh	100		100	16.29	22.77	69.29	32.80	130		0.95	16.29	0.970	34.43	80.83	33.2	133		0.92	0	0.988	5.43	4	Due to its location in NCR and presence of high urban & industrial load, further growth is expected in future, thus proposing a new capacitor bank.
1	0	ALWAR	132 KV GSS Ramgarh	75	25	100	16.29	20.33	61.84	33	131.5		0.95	10.86	0.988	18.18	62.33	33	128		0.96	16.3	0.980	5.43	4	1x20/25 MVA Transformer is under augumentation & will be replaced by 40/50 MVA. So Total capacity will be increased from 75 MVA to 100 MVA.
1	1		132 KV GSS,Pinan	50		50	5.43	15.74	36.96	132	129		0.92	5.43	0.963	15.95	37.44	128	128		0.92	5.43	0.963	5.43	2	Power factor is improving considerably after installation of 01 No. of capacitor bank.
1	2		132 KV GSS Thanagazi	62.5		62.5	10.86	11.37	45.37	32.5	128.8		0.97	10.86	0.992	6.85	48.04	33	132		0.99	8.15	1.000	5.43	3	Due to its location in NCR and presence of high urban & industrial load, further growth is expected in future, thus proposing a new capacitor bank.
1	3		132 KV TELCO CIRCLE ALWAR	25		25	0	G	SS COMM	IERCIAL (	CHARGE (	ON DATED	20.05.2	020		9.38	18.30	####			0.89	0	0.978	5.43	1	Recorded power factor is very low, hence capacitor bank is required.
1	4		220 KV GSS, RVPN, Bansur (Alwar)	75		75	5.43	4.87	19.44	32	128	212	0.97	5.43	1.000	5.81	23.2	32.5	130	214	0.97	5.43	1.000	5.43	2	Due to its location in NCR and presence of high urban & industrial load, further growth is expected in future, thus proposing a new capacitor bank.

										:	FY 2019-2	20				м	aximun	n recor	ded la	ad FY	2020-21	L				
					Approv		Installe				At Maxin	num MVA	R													
	S. Ni Io (	ame of Circle	Name of GSS	132/ 33 KV Tran sfor mer MVA Capa city	ed 132/33 KV Transfo rmer Aug. MVA Capacit y	Total 132/33 KV Transfo rmer Capacit y after Augume ntion	d Shunt Capacit or Capacit y (MVAR)	Max MVAR	Load in MW	Voltage in kV	Corresp onding Voltage at 132 kV level	Corresp onding Voltage at 220 kV level (For 220 kV GSS)	P.F.	Swiched on capacity of Shunt Capacito r (MVAR)	Antici pated P.F.	Max. MVAR	spond ing	ndin g volta ge in kV	espo ndin g Volt age at	Volt age at 220 kV level (For	Corres pondin g PF		Antici pated P.F.	Shunt Capacitor proposed for financial year 2021-22 (MVAR)	Qty of shunt capacitor banks after proposed	Remarks
1	.5		132 KV GSS Nangal Sherpur	50		50	5.43	7.10	34.96	33	122		0.98	0	0.994	7.15	35.22	32.5	120		0.98	5.43	0.999	5.43	2	Being an agricultural area, load growth is expected more than others, thus in future capacitor bank is required.
1	.6 H	indaun	AEN(132 KV GSS) RVPN RIICO DHOLPUR	25	25	50	0	7.07	19.49	31.5	114.2		0.940	0	0.996	5.42	18.59	32.5	125		0.96	0	1.000	5.43	1	Being an industrial area, load growth is expected more than others, thus in future capacitor bank is
1	7		132 KV GSS RVPN BARI	25	9	34	0	9.08	19.93	33	129		0.910	0	0.996	10.34	20.19	33	122		0.890	0	1.000	10.86	1	Power factor is improving considerably after installation of 01 No. of capacitor bank.
1	.8		132 KV GSS, Marena	25		25	5.43	6.16	14.07	33.1	118.5		0.916	0	0.949	7.42	22.58	33	123		0.95	5.43	0.996	5.43	2	Being an agricultural area, load growth is expected more than others, thus in future capacitor bank is
1	.9		220 KV GSS Gangapur City	25		25	0	3.99	11	33.15	132.2	220.1	0.94	0	0.992	4.69	11.00	33.2	132	220	0.92	0	0.998	5.43	1	Being an agricultural area, load growth is expected more than others, thus in future capacitor bank is
2	20		132 KV GSS Bamanwas	25		25	0	3.36	7.37	33	131		0.91	0	0.963	3.36	7.37	33	131		0.91	0	0.963	5.43	1	CAPACITOR BANK REQUIRED due to power factor improvement.
2	21		132 KV GSS , Keshoraipatan	50		50	0	8.14	22.43	32.5	132		0.94	0	0.993	8.47	23.34	34	130		1	0	0.995	10.86	2	CAPACITOR BANK REQUIRED due to power factor improvement.
2		Sawai adhopur	132 KV GSS , Bundi	75		75	10.86	29.16	64	33	132		0.91	0	0.980	26.60	67.31	33	131		0.930	10.9	0.954	5.43	3	CAPACITOR BANK REQUIRED due to power factor improvement.
2	23		132 KV GSS DABI	25		25	0	3.80	8.34	32.3	129		0.91	0	0.981	3.42	8.03	33.3	131		0.92	0	0.970	5.43	1	CAPACITOR BANK REQUIRED due to power factor improvement.

											FY 2019-2					м	aximun	1 recor	ded lo	ad FY	2020-21	L				
SN		lame of Circle	Name of GSS	132/ 33 KV Tran sfor mer MVA Capa city	Approv ed 132/33 KV Transfo rmer Aug. MVA Capacit y	Total 132/33 KV Transfo rmer Capacit y after Augume ntion	Installe d Shunt Capacit y (MVAR) (As on 31.01.2 1)	Max MVAR	Load in MW	Voltage in kV	At Maxim Corresp onding Voltage at 132 kV level	Corresp onding Voltage at 220 kV level (For 220 kV GSS)		Swiched on capacity of Shunt Capacito r (MVAR)	Antici pated P.F.	Max. MVAR	Corre spond ing load in MW	ndin g volta	espo ndin g Volt age at 132 kV		Corres pondin g PF	Swic hed on capa city of Shun t Capa citor (MVA R)	Antici pated P.F.	Shunt Capacitor proposed for financial year 2021-22 (MVAR)	Qty of shunt capacitor banks after proposed	Remarks
2	4		132 KV GSS Baler	25		25	0	0.00	0	0	128		0	0	0.000	4.23	16.61	####	128		0.969	0	0.997	5.43	1	Due to two block supply , load is expected to increase 1.5 times.
2	5		132 KV GSS DABLANA	50		50	0	11.72	19.75	32.9	127.5	NA	0.86	0	0.953	11.98	20.19	32.7	128	NA	0.86	0	0.951	5.43	1	Capacitor Bank Not installed since commissining of GSS & NOW total installed capacity is 20/25MVA +20/25MVA=40/50 MVA from 04.02.2021
2			220 KV GSS, RVPN, Manoharpur	100		100	10.86	21.86	68	33	133	212	0.952	10.86	0.972	17.21	59	33	132	211	0.960	5.43	0.994	5.43	3	01. Approx. 200 A (15MW) load in 33 KV Side 1*5.43 MVAR Capacitor bank is ON as per guidelines of capacitor wing of RVPNL 02. Presently the max. load of GSS is 59 mw & two block supply system in under process by O&M Wing which may increase the 10% load
2	7		220 KV GSS NIWANA	25		25	0	11.33	20	33	131	224	0.87	0	0.959	9.43	18.4	33	132	226	0.89	0	0.977	5.43	1	01 No. capacitor bank is required due to MVAR flow in power system and low power flow due to agriculture / industiral load.

			RE	QUIREME	NT OF	NEW SI	IUNT CA	PACITOR BANKS	FOR THE F	Y 2021-	22 1	Name o	f Zone	: Jodhp	our							Annexure-A
S No	Name of Circle	Name of GSS	MVA Capa city (As on 31.01.2 021	Installed Shunt Capacito r Capacity (MVAR) (MVAR) (As on 31.01.21)	Max MVA R	Load in MW	Vol in kV	FY 2019-20 At Maximum MV/ pondin onding Voltage Voltage at 220 at 132 kV level	Swie capa PF of S		nticip ated P.F.	Max. MVAR	Load in MW		Corres pondi	Corres pondin g Voltage at 220 kV	AR PF	Swiched on capacit y of Shunt Capacit	Anticip ated P.F.	Shunt Capacito r propose d for financia l year 2021-22 (MVAR) Yes or No	Qty c capacit bank after	itior iks er
								kV (For 220 level kV GSS		VAR)					kV level	level (For 220 kV		or (MVAR)			propos	I. FURELY AGRICULTURE LOAD AREA     2. CAP BANK PROPOSED AS PER 2 BLOCK SUPPLY INSTEAD OF 3 BLOCK
1		132 KV GSS Kiramsariya	50	5.43	4.39	21.62	32.50	127.00	0.98 5.	.43	1.00	12.98	39.49	32.50	130.00		0.95	5.43	0.98	5.43	2	A. SPER TWO BLOCK SUPPLY, LOAD IS ALMOST 1.5 TIMES OF THIS MAX. LOAD OF 3 BLOCK     DISCOM WILL RELEASE MORE AG-CONNECTIONS IN PRESENT AND COMING YEARS AND LOAD IS BOUNT DO INCREASE     GROUNG WATER DEPLETION- LEVELS GOING DOWN INTURN INCREASING UN AUTHORISED LOAD OF MOTORS.     G. COMMISSIONING OF THIS PROPOSED CAP BANK WILL TAKE ALMOST 1 TO 1.5 YEARS, LOAD WILL INCREASE BY THEM 7. POWER FACTOR IN 2021-22 IS <u>0.93 LAG.</u>
2		132 KV GSS S S NAGAR	: 75	0.00	22.07	38.95	32.40	129.00	0.87 N	AN	0.92	20.10	33.88	32.50	129.00		0.86	0.00	0.92	5.43	1	1. PURELY AGRICULTURE LOAD AREA     2. CAP BANK PROPOSED AS PER 2 BLOCK SUPPLY INSTEAD OF 3 BLOCK     3. AS PER TWO BLOCK SUPPLY, LOAD IS ALMOST 1.5 TIMES OF THIS MAX. LOAD OF 3     BLOCK     4. DISCOM WILL RELEASE MORE AG-CONNECTIONS IN PRESENT AND COMING YEARS     AND LOAD IS BOUND TO INCREASE     5. GROUND WATER DEPLETION - LEVELS GOING DOWN INTURN INCREASING UN     AUTHORISED LOAD OF MOTORS.     6. COMMISSIONING OF THIS PROPOSED CAP BANK WILL TAKE ALMOST 1 TO 1.5     YEARS, LOAD WILL INCREASE BY THEN     7. POWER FACTOR IS ONLY M 2021-22 0.83 LOA.     8. Ol no. diversion of cap bank from 132 XV GSS CHB Johnpur is also pending for     instlation and commissioning. Of I more required & after installation of both.     capacitor bank, ff will improve to 0.96.     9. Installed capacity has been increased to 75 MVA from 50 MVA in 2022-23.
3		132 KV GSS BAPINI	75	5.43	7.48	36.85	32.70	131.00	0.98 5.	.43	1.00	17.54	32.50	32.70	117.00		0.88	0.00	0.98	5.43	2	I. PURELY AGRECULTURE LOAD AREA     C.CP BANK PEROSEDE AS EVEN. LOAD STATUS     CAP BANK PEROSEDE AS EVEN.     AS PER TWO BLOCK SUPPLY, LOAD IS ALMOST I.S TIMES OF THIS MAX. LOAD OF 3 ELOCK     DISCOM WILL RELEASE MORE AG-CONVECTIONS IN PRESENT AND COMING YEARS     AD LOAD IS BOUND TO INCREASE     S. GROUNG WATER DEPLETION- LEVELS GOING DOWN INTURN INCREASING UN     AUTHORISED LOAD OF MOTORS.     G. COMMISSIONING OF THIS PROPOSED CAP BANK WILL TAKE ALMOST I TO 1.S     YEARS, LOAD WILL INCREASE BY THEM     7. 20/25 MVA transformer has been sugmented to 40/50 MVA in 2022-23. Total     Installed capacity is 73 MVA.
	SE (T&C) JODHPUR	132 KV GSS DECHU	75	16.29	24.83	54.50	33	124	0.91 16	5.29	0.94	27.35	50.67	32.5	126		0.88	10.86	0.95	5.43	4	I. PURELY AGRECULTURE LOAD AREA     CAP BANK FROPOSED AS PER 2 BLOCK SUPPLY INSTEAD OF 3 BLOCK     3. AS PER TWO BLOCK SUPPLY, LOAD IS ALMOST I.5 TIMES OF THIS MAX. LOAD OF 3 BLOCK     4. DISCOM WILL RELEASE MORE AG-CONNECTIONS IN PRESENT AND COMING YEARS     AND LOAD IS BOUNTO TO INCREASE     5. GROUNG WATER DEPLETION- LEVELS GOING DOWN INTURN INCREASING UN     AUTHONSED LOAD OF MOTORS.     6. COMMISSIONING OF THIS PROFOSED CAP BANK WILL TAKE ALMOST I TO 1.5     YEARS, LOAD WILL INCREASE BY THEM     7. Z0/25 MYA transformer is to be sugmented to 40/50 MYA as per plan 2021-22.     Ted Installe capacity will increase to 100 MYA.
5		132 KV GSS CHAMU	100	10.86	34.63	76.00	33.00	126.00	0.91 10	0.86	0.95	50.38	78.00	32.60	125.00		0.84	5.43	0.92	10.86	4	I. PURELY AGRICULTURE LOAD AREA     CAP BANK PROPOSED AS PER 2 BLOCK SUPPLY INSTEAD OF 3 BLOCK     S. AS PER TWO BLOCK SUPPLY, LOAD IS ALMOST 1.5 TIMES OF THIS MAX. LOAD OF 3     BLOCK     4. DISCOM WILL RELEASE MORE AG-CONNECTIONS IN PRESENT AND COMING YEARS     AND LOAD IS BOUND TO INCREASE     S. GROUNG WATER DEPLETION. LEVELS GOING DOWN INTURN INCREASING UN     AUTHORISED LOAD OF MOTORS.     6. COMMISSIONING OF THIS PROPOSED CAP BANK WILL TAKE ALMOST 1 TO 1.5     YEARS, LOAD WILL INCREASE BY THEN
6		132 KV GSS Setrawa	50	5.43	14.00	35.42	32.00	128.00	0.93 5.	.43	0.97	18.71	36.33	32.50	132.00		0.89	0.00	0.98	5.43	2	I. PURELY AGRICULTURE LOAD AREA     CAP BANK PROPOSED AS FER 2 BLOCK SUPPLY INSTEAD OF 3 BLOCK     3. AS PER TWO BLOCK SUPPLY, LOAD IS ALMOST I.5 TIMES OF THIS MAX. LOAD OF 3 BLOCK     4. DISCOM WILL RELEASE MORE AG-CONNECTIONS IN PRESENT AND COMING YEARS     AND LOAD IS BOUNTO TO INCREASE     5. GROUNG WATER DEPLETION- LEVELS GOING DOWN INTURN INCRASING UN     AUTHONSED LOAD OF MOTORS.     6. COMMISSIONING OF THIS PROFOSED CAP BANK WILL TAKE ALMOST I TO 1.5     YEARS, LOAD WILL INCREASE BY THEM     7. 20/25 MVA transformer is to be augmented to 40/50 MVA as per plan 2021-22.     Tetal Installed Capacity will be 75 MVA.

7	132 KV GSS KALAU	100	10.86	16.7	79 46.25	33.00	124.00	0.94	10.86	0.97	21.49	50.44	33.40	131.0	00	0.92	0.00	0.99	5.43	3	I. PURELY AGRICULTURE LOAD AREA     2. CAP BANK PROPOSED AS PER 2 BLOCK     3. AS PER TWO BLOCK SUPPLY INSTEAD OF 3 BLOCK     3. AS PER TWO BLOCK SUPPLY INSTEAD OF 3 BLOCK     4. DISCOM WILL RELASE MORE AG-CONNECTIONS IN PRESENT AND COMING YEARS     AND LOAD IS BOUND TO INCREASE     5. GROUNG WATER DEPLETION- LEVELS GOINN DOWN INTURN INCREASING UN     AUTHORISED LOAD OF MOTORS.     6. COMMISSIONING OF THIS PROPOSED CAP BANK WILL TAKE ALMOST 1 TO 1.5     YEARS, LOAD ULL INCREASE BY THEN     7. 2025 MVA transformer has been augmented to 49/50 MVA in 2022 23. Total     intalled capacity is 100 MVA.
8	132 KV GSS LOHAWAT	100	16.29	17.7	70 87.16	32.50	131.00	0.98	16.29	0.99	26.27	90.08	32.50	129.0	00	0.96	16.29	0.97	5.43	4	1: PURETY AGRICULTURE LOAD AREA     1: PURETY AGRICULTURE LOAD AREA     2: CAP BANK NERVORSED AS PRE 2 BLOCK SUPPLY, INSTEAD OF 3 BLOCK     3: AS PER TWO BLOCK SUPPLY, LOAD IS ALMOST 1.5 TIMES OF THIS MAX. LOAD OF 3 BLOCK     4: DISCOM WILL RELEASE MORE AG-CONNECTIONS IN PRESENT AND COMING YEARS     AND LOAD IS BOUND TO INCREASE     5: GROUNG WATER DEPLETION- LEVELS GOING DOWN INTURN INCREASING UN     AUTHORISED LOAD OF MOTORS.     6: COMMISSIONING OF THIS PROPOSED CAP BANK WILL TAKE ALMOST 1 TO 1.5     YEARS, LOAD WILL INCREASE BY THEN
9	132 KV GSS NATHDAU	50	5.43	10.1	12 14.89	32.88	124.00	0.84	0.00	1.00	10.62	17.9	32.4	125.0	6	0.86	O	1.00	5.43	2	I. PURELY AGRICULTURE LOAD AREA     CAP BANK NEPOROSED AS PRE 2 BLOCK SUPPLY INSTEAD OF 3 BLOCK     3. AS PER TWO BLOCK SUPPLY, LOAD IS ALMOST 1.5 TIMES OF THIS MAX. LOAD OF 3 BLOCK     4. DISCOM WILL RELEASE MORE AG-CONNECTIONS IN PRESENT AND COMING YEARS     AND LOAD IS BOUND TO INCREASE     5. GROUNG WATER DEPLETION- LEVELS GOING DOWN INTURN INCREASING UN     AUTHORISED LOAD OF MATORS.     6. COMMISSIONING OF THIS PROPOSED CAP BANK WILL TAKE ALMOST 1 TO 1.5     YEARS, LOAD WILL INCREASE BY THEN     7. New 20/28 MVA transformer has been installed thus increasing total Capacity to     50 MVA.
10 SE (T&C) KANKANI	132KV GSS Bana ka Bas	50	0.00	12.5	57 18.01	33.81	126.00	0.82	0.00	0.93	12.06	18.67	33.24	125.4	40	0.84	0.00	0.94	5.43	1	1: PURETY AGRICULTURE LOAD AREA     1: CAP BANK NEROPOSED AS PRE 2 BLOCK SUPPLY, INSTEAD OF 3 BLOCK     3. AS PER TWO BLOCK SUPPLY, LOAD IS ALMOST 1.5 TIMES OF THIS MAX. LOAD OF 3 BLOCK     4. DISCOM WILL RELEASE MORE AG-CONNECTIONS IN PRESENT AND COMING YEARS     AND LOAD IS BOUNDT OI NCREASE     5. GROUNG WATER DEPLETION- LEVELS GOIND DOWN INTURN INCREASING UN     AUTHORISED LOAD OF MOTORS.     5. GROUNG WATER DEPLETION- LEVELS GOIND DOWN INTURN INCREASING UN     40. DIAD OF MOTORS.     5. GROUNG WATER DEPLETION- LEVELS GOIND DOWN INTURN INCREASING UN     40. DIAD OF MOTORS.     5. GROUNG WATER DEPLETION- LEVELS GOIND DOWN INTURN INCREASING UN     40. DIAD OF MOTORS.     5. GROUNG WILL INCREASE BY THEN     7. OI no. Cap bank is already sanctioned under diversion programme for year 2022-23     23 from 132 KV GSS Banar.     8. New 20/25 MVA transformer has been installed thus increasing total Capacity to     50 MVA.
11	132KV GSS Bera	25	0.00	4.3	10.10	32.60	129.00	0.92	0.00	0.99	4.69	10.30	32.50	125.0	00	0.91	0.00	1.00	5.43	1	1: PURETY AGRICUTTURE LOAD AREA     1: CAR BANK PROFOSED AS PRE 2 BLOCK SUPPLY INSTEAD OF 3 BLOCK     3: AS PER TWO BLOCK SUPPLY, LOAD IS ALMOST 1.5 TIMES OF THIS MAX. LOAD OF 3     BLOCK     4: DISCOM WILL RELEASE MORE AG-CONNECTIONS IN PRESENT AND COMING YEARS     AND LOAD IS BOUND TO INCREASE     S. GROUNG WATER DEPLETION- LEVELS GOING DOWN INTURN INCREASING UN     AUTHORISED LOAD OF MOTORS.     6: COMMISSIONING OF THIS PROPOSED CAP BANK WILL TAKE ALMOST 1 TO 1.5     YEARS, LOAD WILL INCREASE BY THEN     7. There is no cap bank installed at this QSS.
12	132KV GSS HATUNDI	50	10.86	13.6	62 28.13	32.50	128.00	0.90	2.72	1.00	17.59	32.59	32.60	126.0	00	0.88	2.72	0.99	5.43	3	I. PURELY AGRICULTURE LOAD AREA     CAP BANK PROPOSED AS PRE 2 BLOCK SUPPLY INSTEAD OF 3 BLOCK     3. AS PER TWO BLOCK SUPPLY, LOAD IS ALMOST 1.5 TIMES OF THIS MAX. LOAD OF 3 BLOCK     4. DISCOM WILL RELEASE MORE AG-CONNECTIONS IN PRESENT AND COMING YEARS     AND LOAD IS BOUND TO INCREASE     5. GROUNG WATER DEPLETION- LEVELS GOING DOWN INTURN INCREASING UN     AUTHORISED LOAD OF MATORS ROSED CAP BANK WILL TAKE ALMOST 1 TO 1.5     YEARS, LOAD WILL INCREASE BY THEN
13	132 KV GSS REODAR	75	16.29	20.4	45 70.13	30.00	120.60	0.96	16.29	0.98	19.30	77.02	33.00	109.0	00	0.97	16.29	0.98	5.43	4	I. PURELY AGRICULTURE LOAD AREA     CAP BANK NEPONSED AS HER 2 BLOCK SUPPLY INSTEAD OF 3 BLOCK     S. AS PER TWO BLOCK SUPPLY, LOAD IS ALMOST 1.5 TIMES OF THIS MAX. LOAD OF 3 BLOCK     LISCOM WILL RELEASE MORE AG-CONNECTIONS IN PRESENT AND COMING YEARS     AND LOAD IS BOUND TO INCREASE     S. GROUNG WATER DEPLETION- LEVELS GOING DOWN INTURN INCREASING UN     ALTIONISSION OF OF HIS PROPOSED CAP BANK WILL TAKE ALMOST 1 TO 1.5     YEARS, LOAD WILL INCREASE BY THEN
14	132 KV GSS PALADAR	50	5.43	7.1	6 21.77	33.00	130.00	0.95	5.43	1.00	7.16	21.77	33.00	131.0	00	0.95	5.43	1.00	5.43	2	I. PURELY AGRICULTURE LOAD AREA     CAP BANK PROPOSED AS PRE 2 BLOCK SUPPLY INSTEAD OF 3 BLOCK     3. AS PER TWO BLOCK SUPPLY, LOAD IS ALMOST 1.5 TIMES OF THIS MAX. LOAD OF 3     BLOCK     4. DISCOM WILL RELEASE MORE AG-CONNECTIONS IN PRESENT AND COMING YEARS     AND LOAD IS BOUNDT 0 INCREASE     5. GROUNG WATER DEPLETION- LEVELS COING DOWN INTURN INCREASING UN     AITHORISED LOAD OF MOTORS.     6. COMMISSIONING OF THIS PROPOSED CAP BANK WILL TAKE ALMOST 1 TO 1.5     YEARS, LOAD WILL INCREASE BY THEN     7. OI No. new 20/25 MVA transformer has been installed in 2021-22.
15	132 kv gss bhadroona	62.5	10.86	19.4	48 30.16	32.00	130.00	0.84	0.00	0.99	14.37	39.59	32.00	130.0	00	0.94	10.86	0.98	5.43	3	I. PURELY AGRICULTURE LOAD AREA     CAP BANK NFOROSED AS PRE 2 BLOCK SUPPLY INSTEAD OF 3 BLOCK     3. AS PER TWO BLOCK SUPPLY, LOAD IS ALMOST 1.5 TIMES OF THIS MAX. LOAD OF 3 BLOCK     4. DISCOM WILL RELEASE MORE AG-CONNECTIONS IN PRESENT AND COMING YEARS     AND LOAD IS BOUND TO INCREASE     5. GROUNG WATER DEPLETION- LEVELS GOING DOWN INTURN INCREASING UN     AUTHORISED LOAD OF MOTORS.     6. COMMISSIONING OF THIS ROPOSED CAP BANK WILL TAKE ALMOST 1 TO 1.5     YEARS, LOAD WILL INCREASE BY THEN

Г	_	ſ					_									1	1	1	-					1. PURELY AGRICULTURE LOAD AREA
																								2. CAP BANK PROPOSED AS FER 2 BLOCK SUPPLY INSTEAD OF 3 BLOCK 3. AS PER TWO BLOCK SUPPLY, LOAD IS ALMOST 1.5 TIMES OF THIS MAX. LOAD OF 3 BLOCK
	16		132 KV GSS BAGORA	75	16.29	18.65	56.74	33.00	120.00		0.95	16.29	0.97	26.60	49.28	33.00	118.00		0.88	5.43	0.98	5.43	4	A. DISCOM WILL RELEASE MORE AG-CONNECTIONS IN PRESENT AND COMING YEARS AND LOAD IS BOUND TO INCREASE S. GROUNG WATER EPEPTERION-LEVELS GOING DOWN INTURN INCREASING UN
																								AUTHORISED LOAD OF MOTORS. 6. COMMISSIONING OF THIS PROPOSED CAP BANK WILL TAKE ALMOST 1 TO 1.5
+	-	-																						YEARS, LOAD WILL INCREASE BY THEN  1. PURELY AGRICULTURE LOAD AREA  2. CAP BARK PROPOSED AS PER 2 BLOCK SUPPLY INSTEAD OF 3 BLOCK
																								3. AS PER TWO BLOCK SUPPLY, LOAD IS ALMOST 1.5 TIMES OF THIS MAX. LOAD OF 3 BLOCK
		(T&C)	132KV GSS POONASA	75	10.86	18.25	40.05	33.00	129.00		0.91	10.86	0.95	23.23	54.53	33.00	125.00		0.92	10.86	0.95	5.43	3	4. DISCOM WILL RELEASE MORE AG-CONNECTIONS IN PRESENT AND COMING YEARS AND LOAD IS BOUND TO INCREASE S. GROUNG WATER DEPLETION-LEVELS GOING DOWN INTURN INCREASING UN
	SI	ROHI																						AUTHORISED LOAD OF MOTORS. 6. COMMISSIONING OF THIS PROPOSED CAP BANK WILL TAKE ALMOST 1 TO 1.5 YEARS, LOAD WILL INCREASE BY THEN
		-																						I. FURELY AGRICULTURE LOAD AREA     CAP BANK PROPOSED AS PER 2 BLOCK SUPPLY INSTEAD OF 3 BLOCK
																								3. AS PER TWO BLOCK SUPPLY, LOAD IS ALMOST 1.5 TIMES OF THIS MAX. LOAD OF 3 BLOCK 4. DISCOM WILL RELEASE MORE AG-CONNECTIONS IN PRESENT AND COMING YEARS
	18		132 KV GSS Daspan	50	10.86	14.82	40.84	32.50	126.00		0.94	5.43	1.00	17.74	38.68	32.50	127.00		0.91	5.43	0.98	5.43	3	AND LOAD IS BOUND TO INCREASE 5. GROUNG WATER DEPLETION- LEVELS GOING DOWN INTURN INCREASING UN AUTHORISED LOAD OF MOTORS.
																								6. COMMISSIONING OF THIS PROPOSED CAP BANK WILL TAKE ALMOST 1 TO 1.5 YEARS, LOAD WILL INCREASE BY THEN 7.01 no. 40/50 MVA transformer is to be augmented in place of 20/25MVA as such
	_	-																						total capacity will be 75 MVA.  1. PURELY AGRICULTURE LOAD AREA
																								2. CAP BANK PROPOSED AS PER 2 BLOCK SUPPLY INSTEAD OF 3 BLOCK 3. As PER TWO BLOCK SUPPLY, LOAD IS ALMOST 1.5 TIMES OF THIS MAX. LOAD OF 3 BLOCK
	19		132 KV GSS POSALIYA	50	5.43	0.51	26.21	22.00	124.00		0.94	0.00	0.99	0.51	26.21	33.00	124.00		0.94	0.00	1.00	5.43	2	4. DISCOM WILL RELEASE MORE AG-CONNECTIONS IN PRESENT AND COMING YEARS AND LOAD IS BOUND TO INCREASE 5. GROUNG WATER EDEPLETION-LEVELS GOING DOWN INTURN INCREASING UN
			152 KV 055 105ALITA	50	5.45	9.51	20.21	33.00	124.00		0.94	0.00	0.99	9.51	20.21	33.00	124.00		0.94		1.00	3.45	2	AUTHORISED LOAD OF MOTORS. 6. COMMISSIONING OF THIS PROPOSED CAP BANK WILL TAKE ALMOST 1 TO 1.5
																								VEARS, LOAD WILL INCREASE BY THEN 7. 01 no. new 20/25 MVA transformer has been commissioned in 2021-22. Total capacity is 50 MVA.
																								I. PURELY AGRICULTURE LOAD AREA     2. CAP BANK PROPOSED AS PER 2 BLOCK     3. AS PER TWO BLOCK SUPPLY INSTEAD OF 3 BLOCK     3. AS PER TWO BLOCK SUPPLY, LOAD IS ALMOST 1.5 TIMES OF THIS MAX. LOAD OF 3
	20		220 KV GSS SAYALA	50	5.43	17.4	27.28	33	133	223	0.8	5.43	0.92	17.43	00.06	33	133	209	0.856	0.00	0.98	5.43	2	A STAR WE DECERSIONEL, BOARD STARWEST 1-3 THEFT THE OF THE WARE DOAD OF 3     ELOCK     4. DISCOM WILL RELEASE MORE AG-CONNECTIONS IN PRESENT AND COMING YEARS     AND LOAD IS BOUND TO INCREASE
	20		220 KV GSS SATALA	50	5.45	17.4	27.20	33	155	223	0.8	5.45	0.92	17.45	20.00	33	155	209	0.850	0.00	0.98	3.43	2	5. GROUNG WATER DEPLETION- LEVELS GOING DOWN INTURN INCREASING UN AUTHORISED LOAD OF MOTORS.
		-																						6. COMMISSIONING OF THIS PROPOSED CAP BANK WILL TAKE ALMOST 1 TO 1.5 YEARS, LOAD WILL INCREASE BY THEN 1. PURELY AGRICULTURE LOAD AREA
																								2. CAP BANK PROPOSED AS FER 2 BLOCK SUPPLY INSTEAD OF 3 BLOCK 3. AS PER TWO BLOCK SUPPLY, LOAD IS ALMOST 1.5 TIMES OF THIS MAX. LOAD OF 3 BLOCK
	21		132 KV GSS SWAROOPGANJ	25	0	6.08	15.59	33.3	118.3		0.9	0	1.00	8.66	17.89	33.4	120.8		0.9	0	0.98	5.43	1	4. DISCOM WILL RELEASE MORE AG-CONNECTIONS IN PRESENT AND COMING YEARS AND LOAD IS BOUND TO INCREASE
																								5. GROUNG WATER DEPLETION- LEVELS GOING DOWN INTURN INCREASING UN AUTHORISED LOAD OF MOTORS. 6. COMMISSIONING OF THIS PROPOSED CAP BANK WILL TAKE ALMOST 1 TO 1.5
-	-																							YEARS, LOAD WILL INCREASE BY THEN  1. FURELY AGRICULTURE LOAD AREA
																								2. CAP BANK PROPOSED AS PER 2 BLOCK SUPPLY INSTEAD OF 3 BLOCK 3. AS PER TWO BLOCK SUPPLY, LOAD IS ALMOST 1.5 TIMES OF THIS MAX. LOAD OF 3 BLOCK
	22		220 KV GSS DHORIMANNA	75	10.86	6.34	44.47	33.00	133.00	218.00	0.99	10.86	1.00	15.51	53.17	33.00	134.00	225.00	0.96	10.86	0.98	5.43	3	4. DISCOM WILL RELEASE MORE AG-CONNECTIONS IN PRESENT AND COMING YEARS AND LOAD IS BOUND TO INCREASE 5. GROUNG WATER DEPLETION-LEVELS GOING DOWN INTURN INCREASING UN
																								AUTHORISED LOAD OF MOTORS. 6. COMMISSIONING OF THIS PROPOSED CAP BANK WILL TAKE ALMOST 1 TO 1.5 YEARS, LOAD WILL INCREASE BY THEN
		-																						7. 01 no. new 20/25 MVA transformer is proposed in 2022-23 plan thus by increasing total conactive to 100 MVA 1. PURELY AGRICULTURE LOAD AREA
																								2. CAP BANK PROPOSED AS PER 2 BLOCK SUPPLY INSTEAD OF 3 BLOCK 3. As PER TWO BLOCK SUPPLY, LOAD IS ALMOST 1.5 TIMES OF THIS MAX. LOAD OF 3 BLOCK
	23		132 KV GSS SEDWA	50	5.43	9.59	38.28	32.00	122.00		0.97	5.43	0.99	15.13	38.27	33.00	119.00		0.93	5.43	0.97	5.43	2	4. DISCOM WILL RELEASE MORE AG-CONNECTIONS IN PRESENT AND COMING YEARS AND LOAD IS BOUND TO INCREASE 5. GROUNG WATER DEPLETION-LEVELS GOING DOWN INTURN INCREASING UN
																								COORN WATER DEPLETANT-LEVELS GOING DOWN INFORM INFORM INFORMATION     AUTHORISED LOAD OF MOTORS     6. COMMISSIONING OF THIS PROPOSED CAP BANK WILL TAKE ALMOST 1 TO 1.5     YEARS, LOAD WILL INCREASE BY THEN
╞	$\neg$																							1. PURELY AGRICULTURE LOAD AREA 2. CAP BANK PROPOSED AS PER 2 BLOCK SUPPLY INSTEAD OF 3 BLOCK
																								3. As PER TWO BLOCK SUPPLY, LOAD IS ALMOST 1.5 TIMES OF THIS MAX. LOAD OF 3 BLOCK 4. DISCOM WILL RELEASE MORE AG-CONNECTIONS IN PRESENT AND COMING YEARS
	24		132 KV GSS SATA	37.5	5.43	9.97	30.33	32.00	124.00		0.95	5.43	0.99	10.66	29.38	32.00	120.00		0.94	5.43	0.98	5.43	2	AND LOAD IS BOUND TO INCREASE 5. GROUNG WATER DEPLETION- LEVELS GOING DOWN INTURN INCREASING UN AUTHORISED LOAD OF MOTORS.
																								AC INDIALED LODING OF THIS PROPOSED CAP BANK WILL TAKE ALMOST 1 TO 1.5 YEARS, LOAD WILL INCREASE BY THEN
_		L																						

25	132 KV GSS RANASAR	37.5	5.43	6.20	24.73 32.00	125.00	0.97	4.07	1.00	8.86	26.96	32.00 123.00	0.95	4.07	1.00	5.43	2	I. PURELY AGRICULTURE LOAD AREA     2. CAP BANK PROPOSED AS PER 2 BLOCK SUPPLY INSTEAD OF 3 BLOCK     3. AS PER TWO BLOCK SUPPLY, LOAD 15 ALMOST 1.5 TIMES OF THIS MAX. LOAD OF 3     BLOCK     4. DISCOM WILL RELEASE MORE AG-CONNECTIONS IN PRESENT AND COMING YEARS     AND LOAD 15 BOUND TO INCREASE     5. GROUNG WITER DEPLETION. LEVELS GOING DOWN INTURN INCREASING UN     AUTHORISED LOAD OF MOTORS.     6. COMMISSIONING OF THIS PROPOSED CAP BANK WILL TAKE ALMOST 1 TO 1.5     YEARS, LOAD WILL INCREASE BY THEN
26 SE (T&C) BARMER	132KV GSS Juna Meetha Khera	25	5.43	2.88	20.19 33.10	128.00	0.99	5.43	0.99	4.25	20.92	33.60 130.00	0.98	5.43	1.00	5.43	2	1: PUREUX AGRECULTURE LOAD AREA     2. CAP BANK PROPOSED AS PER 2 BLOCK SUPPLY. INSTEAD OF 3 BLOCK     3. AS PER TWO BLOCK SUPPLY, LOAD IS ALMOST 1.5 TIMES OF THIS MAX. LOAD OF 3 BLOCK     4. DISCOM WILL RELEASE MORE AG-CONNECTIONS IN PRESENT AND COMING YEARS     AND LOAD IS BOUND TO INCREASE     5. GROUNG WATER DEPLETION- LEVELS GOING DOWN INTURN INCREASING UN     AUTHORISED LOAD OF MITORB.     6. COMMISSIONING OF THIS PROFOSED CAP BANK WILL TAKE ALMOST 1 TO 1.5     YEARS, LOAD WILL INCREASE BY THEN     7. OI Do. new 20/25 MVA transformer is proposed in 2022-23 plan thus by     Increasing Ural capacity to 50 MVA.
27	132 KV GSS SAWA	50	10.86	10.84	4 43.24 33.00	126.00	0.97	10.86	0.99	13.21	40.18	33.00 127.00	0.95	10.86	0.98	5.43	3	1: PURELY AGRECULTURE LOAD AREA     2. CAP BANK PROPOSED AS PER 2 BLOCK SUPPLY INSTEAD OF 3 BLOCK     3. AS PER TWO BLOCK SUPPLY, LOAD IS ALMOST 1.5 TIMES OF THIS MAX. LOAD OF 3 BLOCK     4. DISCOM WILL RELEASE MORE AG-CONNECTIONS IN PRESENT AND COMING YEARS     AND LOAD IS BOUNDT OI NCREASE     5. GROUNG WATER DEPLETION- LEVELS GOING DOWN INTURN INCREASING UN     AUTHORISED LOAD OF MOTORS.     6. COMMISSIONING OF THIS PROPOSED CAP BANK WILL TAKE ALMOST 1 TO 1.5     YEARS, LOAD WILL INCREASE BY THEN
28	132 KV GSS MEHLOO	37.5	5.43	6.57	32.37 32.00	133.00	0.98	5.43	1.00	9.35	32.04	33.00 131.00	0.96	5.43	0.99	5.43	2	I. PURELY AGRECULTIVE LADD AREA     C.A.P. BANK PROPOSED AS PER 2 BLOCK SUPPLY INSTEAD OF 3 BLOCK     A.S.P.R.T. WO BLOCK SUPPLY, LOAD IS ALMOST 1.5 TIMES OF THIS MAX. LOAD OF 3 BLOCK     HOLOK SUPPLY, LOAD IS ALMOST 1.5 TIMES OF THIS MAX. LOAD OF 3 BLOCK     HOLOK SUPPLY, LOAD IS ALMOST 1.5 TIMES OF THIS MAX. LOAD OF 3 BLOCK     HOLOK SUPPLY, LOAD IS ALMOST 1.5 TIMES OF THIS MAX. LOAD OF 3 BLOCK     HOLOK SUPPLY, LOAD IS ALMOST 1.5 TIMES OF THIS MAX. LOAD OF 3 BLOCK     HOLOK SUPPLY, LOAD IS ALMOST 1.5 TIMES OF THIS MAX. LOAD OF 3 BLOCK     HOLOK SUPPLY, LOAD IS ALMOST 1.5 TIMES OF THIS MAX. LOAD OF 3 BLOCK     HOLOK SUPPLY, LOAD IS ALMOST 1.5 TIMES OF THIS MAX. LOAD OF 3 BLOCK     HOLOK SUPPLY, LOAD IS ALMOST 1.5 TIMES OF THIS MAX. LOAD OF 3 BLOCK     HOLOK SUPPLY, LOAD IS ALMOST 1.5 TIMES OF THIS MAX. LOAD OF 3 BLOCK     HOLOK SUPPLY, LOAD IS ALMOST 1.5 TIMES OF THIS MAX. LOAD OF 3 BLOCK     HOLOK SUPPLY, LOAD IS ALMOST 1.5 TIMES OF THIS MAX. LOAD OF 3 BLOCK     HOLOK SUPPLY, LOAD IS ALMOST 1.5 TIMES OF THIS MAX. LOAD OF 3 BLOCK SUPPLY AND THE PROPOSED CAP BANK WILL TAKE ALMOST 1 TO 1.5 BLOCK SUPPLY THEN SUPPLY THEN BLOCK SUPPLY THEN SUPPLY AND THE SUPPOSED IS ALMOST 1.5 BLOCK SUPPLY AND THE SUPPOSED IS A BLOCK SUPPLY AND THE SUPLY AND THE SUPPOSED IS A BLOCK SUPPLY AND THE SUPPLY A
29	132 KV GS8 CHOUHTAN	25	0.00	7.34	. 15.16 32.00	124.00	0.90	0.00	0.99	10.76	16.01	32.00 126.00	0.83	0.00	0.95	5.43	1	Increasing trial conactive to 500 MVA.     I. POREY AGRICULTURE COUND AREA     I. COUND AREA
30	132 KV GSS Gadra road	50	5.43	3.01	21.11 33.00	136.00	0.99	5.43	0.99	5.73	28.23	33.00 136.00	0.98	5.43	1.00	5.43	2	Increasing tetal canacity to 50 MVA. 1. FURELY ARTICULTURE LODA AREA 2. CAP BANK PROPOSED AS PER 2 BLOCK SUPPLY INSTEAD OF 3 BLOCK 3. AS PER TWO BLOCK SUPPLY, LOAD IS ALMOST 1.5 TIMES OF THIS MAX, LOAD OF 3 BLOCK 4. DISCOM WILL RELEASE MORE AG-CONNECTIONS IN PRESENT AND COMING YEARS AND LOAD IS BOUND TO INCREASE 5. GROUNG WITER DEPLETION - LEVELS GOING DOWN INTURN INCREASING UN AUTHORISED LOAD OF MOTORS. 6. COMMISSIONING OF THIS PROPOSED CAP BANK WILL TAKE ALMOST 1 TO 1.5 YEARS, LOAD WILL INCREASE BY THEN
31	132 KV GSS BAJJU	75	0.00	16.03	3 37.64 32.50	126.00	0.92	0.00	0.96	17.76	41.70	32.50 120.00	0.92	0.00	0.96	5.43	1	PURELY AGRICULTIVE LOAD AREA     CAP BANK PROPOSED AS PER 2 BLOCK SUPPLY INSTEAD OF 3 BLOCK     A SP FR TWO BLOCK SUPPLY, LOAD IS ALMOST I.5 TIMES OF THIS MAX. LOAD OF 3 BLOCK     A DISCOM WILL RELEASE MORE AG-CONNECTIONS IN PRESENT AND COMING YEARS     AND LOAD IS BOUND TO INCREASE     S. GROUNG WATER DEFLETION-LEVELS GOING DOWN INTURN INCREASING UN     AUTHORISED LOAD OF MOTORE.     C. COMMISSIONING OF THIS PROFOSED CAP BANK WILL TAKE ALMOST I TO 1.5     YEARS, LOAD WILL INCREASE BY THEN     7. Ol no. 40/50 MVA'LT. has been augmented in place of 20/25MVA thus increasing     the capacity to 75MVA.
32	132 KV GSS Bhamattsar	25	0.00	8.64	16.00 32.40	126.00	0.88	0.00	0.98	10.67	13.75	33.50 124.00	0.79	0.00	0.93	5.43	1	PURELY AGRICULTURE LOAD AREA     CAP BANK PROPOSED AS REZ 2 BLOCK SUPPLY INSTEAD OF 3 BLOCK     S. AS PER TWO BLOCK SUPPLY, LOAD IS ALMOST I.5 TIMES OF THIS MAX. LOAD OF 3 BLOCK     4. DISCOM WILL RELEASE MORE AG-CONNECTIONS IN PRESENT AND COMING YEARS     AND LOAD IS BOUND TO INCREASE     S. GROUNG WARER DEPLETION. LEVELS GOIND DOWN INTURN INCREASING UN     AUTHONISM LOAD OF MOTORS.     S. GROUNG WARER DEPLETION. LEVELS GOIND DOWN INTURN INCREASING UN     AUTHONISM LOAD OF MOTORS.     YEARS, LOAD WILL MOREASE BY THEW     YEARS, LOAD WILL INCREASE BY THEW     YEARS, LOAD WILL INCREASE BY THEW     YeARS, LOAD WILL MOREASE BY THEM     YEARS. LOAD WILL MOREASE BY THEM     YEARS MAY A TRANSFORMER IS proposed as the present transformer is     overloaded.

																						1. PURELY AGRICULTURE LOAD AREA
																						2. CAP BANK PROPOSED AS PER 2 BLOCK SUPPLY INSTEAD OF 3 BLOCK 3. AS PER TWO BLOCK SUPPLY, LOAD IS ALMOST 1.5 TIMES OF THIS MAX. LOAD OF 3 BLOCK
33		220 KV GSS Chhattargarh	50	0.00	12.7	8 24.9	5 33.00	119.00		0.89	0.00	1.00	14.47	24.38	32.50	108.00	0.86	0.00	0.99	10.86	2	4. DISCOM WILL RELEASE MORE AG-CONNECTIONS IN PRESENT AND COMING YEARS AND LOAD IS BOUND TO INCREASE
		<u>j</u>																				5. GROUNG WATER DEPLETION- LEVELS GOING DOWN INTURN INCREASING UN AUTHORISED LOAD OF MOTORS. 6. COMMISSIONING OF THIS FROPOSED CAP BANK WILL TAKE ALMOST 1 TO 1.5
																						COMARGEORING OF THIS ROUGHL ON DARK WILL FAR ALMOST FEET 101.5     YEARS, LOAD WILL INCREASE BY THEN     1. PURELY AGRICULTURE LOAD AREA
																						PORELY AUXICULUEE LOAD AREA     CONCLUSIVE LOAD AREA     CONCLUSIV
		132 KV GSS					_															BLOCK 4. DISCOM WILL RELEASE MORE AG-CONNECTIONS IN PRESENT AND COMING YEARS
34		DULCHASAR	75	10.86	21.6	51 50.7	2 33.00	122.00		0.92	10.86	0.95	24.56	50.70	32.00	120.00	0.90	10.86	0.94	5.43	3	AND LOAD IS BOUND TO INCREASE 5. GROUNG WATER DEPLETION- LEVELS GOING DOWN INTURN INCREASING UN AUTHORISED LOAD OF MOTORS.
																						6. COMMISSIONING OF THIS PROPOSED CAP BANK WILL TAKE ALMOST 1 TO 1.5 YEARS, LOAD WILL INCREASE BY THEN
																						PURELY AGRICULTURE LOAD AREA     2. CAP BANK PROPOSED AS PER 2 BLOCK SUPPLY INSTEAD OF 3 BLOCK
	SE (T&C)																					3. AS FER TWO BLOCK SUPPLY, LOAD IS ALMOST 1.5 TIMES OF THIS MAX. LOAD OF 3 BLOCK 4. DISCOM WILL RELEASE MORE AG-CONNECTIONS IN PRESENT AND COMING YEARS
35	BIKANER	132 KV GSS DESHNOK	75	10.86	27.2	8 64.0	32.00	119.00		0.92	10.86	0.95	27.46	60.27	32.00	119.00	0.91	10.86	0.94	5.43	3	AND LOAD IS BOUND TO INCREASE 5. GROUNG WATER DEPLETION- LEVELS GOING DOWN INTURN INCREASING UN
																						AUTHORISED LOAD OF MOTORS. 6. COMMISSIONING OF THIS PROPOSED CAP BANK WILL TAKE ALMOST 1 TO 1.5 YEARS, LOAD WILL INCREASE BY THEN
					-																	1. PURELY AGRICULTURE LOAD AREA     2. CAP BANK PROPOSED AS PER 2 BLOCK SUPPLY INSTEAD OF 3 BLOCK
																						3. AS PER TWO BLOCK SUPPLY, LOAD IS ALMOST 1.5 TIMES OF THIS MAX. LOAD OF 3 BLOCK
36		132KV GSS KITASAR	50	5.43	12.7	2 16.9	6 33.00	124.00		0.80	0.00	0.99	12.10	17.34	33.00	123.00	0.82	0.00	1.00	5.43	2	4. DISCOM WILL RELEASE MORE AG-CONNECTIONS IN PRESENT AND COMING YEARS AND LOAD IS BOUND TO INCREASE 5. GROUNG WATER DEPLETION- LEVELS GOING DOWN INTURN INCREASING UN
																						AUTHORISED LOAD OF MOTORS. 6. COMMISSIONING OF THIS PROPOSED CAP BANK WILL TAKE ALMOST 1 TO 1.5
																						YEARS, LOAD WILL INCREASE BY THEN  1. FURELY AGRICULTURE LOAD AREA
																						2. CAP BANK PROPOSED AS PER 2 BLOCK SUPPLY INSTEAD OF 3 BLOCK 3. AS PER TWO BLOCK SUPPLY, LOAD IS ALMOST 1.5 TIMES OF THIS MAX. LOAD OF 3 BLOCK
37		132 KV GSS LALAMDESAR	50	10.86	6.41	1 31.5	9 33.50	131.00		0.98	10.86	1.00	16.61	25.71	33.00	130.00	0.84	0.00	0.92	5.43	3	4. DISCOM WILL RELEASE MORE AG-CONNECTIONS IN PRESENT AND COMING YEARS AND LOAD IS BOUND TO INCREASE S. GROUNG WATER DEPLETION-LEVELS GOING DOWN INTURN INCREASING UN
																						S. GROUND WATER DEPLETION- LEVELS GOING DOWN INTERN INCREASING ON AUTHORISED LOAD OF MOTORS. 6. COMMISSIONING OF THIS PROPOSED CAP BANK WILL TAKE ALMOST 1 TO 1.5
							_															YEARS, LOAD WILL INCREASE BY THEN  1. PURELY AGRICULTURE LOAD AREA
																						2. CAP BANK PROPOSED AS PER 2 BLOCK SUPPLY INSTEAD OF 3 BLOCK 3. AS PER TWO BLOCK SUPPLY, LOAD IS ALMOST 1.5 TIMES OF THIS MAX. LOAD OF 3 BLOCK
38		132 KV GSS MUNDSAR	25	5.43	10.8	18.2	33.00	129.00		0.86	5.43	0.96	6.75	20.53	33.00	127.00	0.95	5.43	1.00	5.43	2	A. DISCOM WILL RELEASE MORE AG-CONNECTIONS IN PRESENT AND COMING YEARS AND LOAD IS BOUND TO INCREASE
																						5. GROUNG WATER DEPLETION- LEVELS GOING DOWN INTURN INCREASING UN AUTHORISED LOAD OF MOTORS. 6. COMMISSIONING OF THIS PROPOSED CAP BANK WILL TAKE ALMOST 1 TO 1.5
																						COMMISSION OF THIS FROM SELECT PARK WILL TAKE ALMOST FTO 1.3 YEARS, LOAD WILL INCREASE BY THEN     TO 1. no. new 20/25 MVA transformer is sanctioned in plan 2021-22.     1. PURELY AGRICULTURE LOAD AREA
																						2. CAP BANK PROPOSED AS PER 2 BLOCK SUPPLY INSTEAD OF 3 BLOCK 3. AS PER TWO BLOCK SUPPLY, LOAD IS ALMOST 1.5 TIMES OF THIS MAX. LOAD OF 3
39		132KV GSS RD710	25	0.00	2.04	1 74	4 32.70	122.00		0.93		0.95	2.12	10.49	22.70	132.00	0.97		0.98	5.43	1	BLOCK 4. DISCOM WILL RELEASE MORE AG-CONNECTIONS IN PRESENT AND COMING YEARS AND LOAD IS BOUND TO INCREASE Diverted from 132 kV GSS Pugal
39		132KV 035 RD/10	23	0.00	2.9	+ /.+	4 32.70	132.00		0.93		0.95	3.13	12.40	32.10	132.00	0.97		0.98	5.45	1	5. GROUNG WATER DEPLETION- LEVELS GOING DOWN INTURN INCREASING UN AUTHORISED LOAD OF MOTORS.
																						6. COMMISSIONING OF THIS PROPOSED CAP BANK WILL TAKE ALMOST 1 TO 1.5 YEARS, LOAD WILL INCREASE BY THEN
																						PURELY AGRICULTURE LOAD AREA     CAP BANK PROPOSED AS PER 2 BLOCK SUPPLY INSTEAD OF 3 BLOCK     AS PER TWO BLOCK SUPPLY, LOAD IS ALMOST 1.5 TIMES OF THIS MAX. LOAD OF 3
																						BLOCK 4. DISCOM WILL RELEASE MORE AG-CONNECTIONS IN PRESENT AND COMING YEARS
40		132KV GSS SHERERA	50	5.43	5.74	4 22.8	125.00	128.00		0.97	5.43	1.00	8.55	13.24	130.00	125.00	0.84	5.43	0.97	5.43	1	AND LOAD IS BOUND TO INCREASE 5. GROUNG WATER DEPLETION- LEVELS GOING DOWN INTURN INCREASING UN AUTHORISED LOAD OF MOTORS.
																						A COMMISSIONING OF MUTORS. 6. COMMISSIONING OF THIS PROPOSED CAP BANK WILL TAKE ALMOST 1 TO 1.5 YEARS, LOAD WILL INCREASE BY THEN
																						1. PURELY AGRICULTURE LOAD AREA 2. CAP BANK PROPOSED AS PER 2 BLOCK SUPPLY INSTEAD OF 3 BLOCK
																						3. AS FER TWO BLOCK SUPPLY, LOAD IS ALMOST 1.5 TIMES OF THIS MAX. LOAD OF 3 BLOCK 4. DISCOM WILL RELEASE MORE AG-CONNECTIONS IN PRESENT AND COMING YEARS
41		132 KV GSS CHANDAN	100	10.86	37.6	6 73.5	50 118.30	118.30		0.89	10.86	0.94	40.16	74.40	116.60	116.60	0.88	10.86	0.93	10.86	4	AND LOAD IS BOUND TO INCREASE 5. GROUNG WATER DEPLETION- LEVELS GOING DOWN INTURN INCREASING UN
																						AUTHORISED LOAD OF MOTORS. 6. COMMISSIONING OF THIS PROPOSED CAP BANK WILL TAKE ALMOST 1 TO 1.5 YEARS, LOAD WILL INCREASE BY THEN
																						7. Ol no. 40/50 MVL tankso bei inter <u>r. Ol no. 40/50 MVL tankso mer is under augmentation in place of 20/25 MVA thus</u> <u>increasing the total capacity to 125 MVA</u> .
L					1		_	-	1	-				1		1	1					

42 SE (T&C)	132 KV GSS SANGARH	50	0.00	24.25	5 33.49	33.20	128.00		0.81	0.93	29.05 40	.12 33.	20 12	26.00	0.81		0.91	10.86	2	1: PUBELY ACRECULTURE LOAD AREA 2: CAP BANK FROPOSED AS PER 2 BLOCK SUPPLY INSTEAD OF 3 BLOCK 3: AS PER TWO BLOCK SUPPLY, LOAD IS ALMOST 1: 5 TIMES OF THIS MAX. LOAD OF 3 4: DISCOM WILL RELASE MORE AG-CONNECTIONS IN PRESENT AND COMING YEARS AND LOAD IS BOUND TO INCREASE 5: GROUNG WATER DEPLETON- LEVELS GOING DOWN INTURN INCREASING UN AUTHORISED LOAD OF MOTORS. 6: COMMISSIONING OF THIS PROPOSED CAP BANK WILL TAKE ALMOST 1 TO 1.5 YEARS, LOAD WILL INCREASE BY THEN 7: O1 no. new 20/25 WAY transformer is to be installed as per plan thus making total capacity to 75 MVA.
JAISALMER	132 KV GSS JHINJHINYALI	25	0.00	0.00	0.00	0.00	0.00		0.00	0.00	16.47 22	.75 32.	20 11	18.00	0.81		0.90	5.43	1	1. FURELY AGRICULTURE LOAD AREA 2. CAP BANK PROPOSED AS PER 2 BLOCK SUPPLY INSTEAD OF 3 BLOCK 3. AS PER TWO BLOCK SUPPLY, LOAD IS ALMOST 1.5 TIMES OF THIS MAX. LOAD OF 3 BLOCK 4. DISCOM WILL RELEASE MORE AG-CONNECTIONS IN PRESENT AND COMING YEARS AND LOAD IS BOUND TO INCREASE 5. GROUNG WITTER DEPLETION- LEVELS GOING DOWN INTURN INCREASING UN AUTHORISED LOAD OF MOTORS. 6. COMMISSIONING OF THIS PROPOSED CAP BANK WILL TAKE ALMOST 1 TO 1.5 YEARS, LOAD WILL INCREASE BY THEN 7. OI no. new 20/25 WAY transformer is to be installed as per plan thus making. total capacity to 50 MVA.
44	132 KV GSS Ajasar	25	0.00	11.04	16.42	31.50	119.00		0.83	0.95	11.50 17	.11 31.	50 11	19.00	0.83	0.00	0.94	5.43	1	1. FURELY AGRICULTURE LOAD AREA 2. CAP BANK FROPOSED AS PER 2 BLOCK SUPPLY INSTEAD OF 3 BLOCK 3. AS PER TWO BLOCK SUPPLY, LOAD IS ALMOST 1.5 TIMES OF THIS MAX. LOAD OF 3 BLOCK 4. DISCOM WILL RELEASE MORE AG-CONNECTIONS IN PRESENT AND COMING YEARS AND LOAD IS BOUND TO INCREASE 5. GROUNG WATER DEPLETON-LEVELS GOING DOWN INTURN INCREASING UN AUTHORISED LOAD OF MOTORS. 6. COMMISSIONNO OF THIS PROPOSED CAP BANK WILL TAKE ALMOST 1 TO 1.5 YEARS, LOAD WILL INCREASE BY THEM 7. OI no. new 20/25 WAY transformer is to be installed as per plan thus making total capacity to 50 MVA.
45	132 KV GSS Fatehgarh	25	0.00	5.13	8.28	33.00	131.80		0.85	1.00	8.26 15	.30 32.	50 13	30.00	0.88		0.98	5.43	1	L PURELY AGRICULTURE LOAD AREA     2 CAP BARK PROPOSED AS PRE 2 BLOCK SUPPLY INSTEAD OF 3 BLOCK     3. AS PRE TWO BLOCK SUPPLY, LOAD IS ALMOST 1.5 TIMES OF THIS MAX. LOAD OF 3 BLOCK     4. DISCOM WILL RELEASE MORE AG-CONNECTIONS IN PRESENT AND COMING YEARS     AND LOAD IS BOUND TO INCREASE     5. GROUNG WATER DEPLETION- LEVELS GOING DOWN INTURN INCREASING UN     AUTHORISED LOAD OF MOTORS.     6. COMMISSIONING OF THIS PROPOSED CAP BANK WILL TAKE ALMOST 1 TO 1.5     YEARS, LOAD WILL INCREASE BY THEN
46 SE(T&C),	132 KV GSS TIBBI	25	0.00	0.00	0.00	0.00	0.00		0.00	0.00	9.88 19	.28 33.	30 13	30.90	0.89		0.97	5.43	1	I. FURELY AGRICULTURE LOAD AREA         2 CAP BARK PROPOSED AS PRE 2 BLOCK SUPPLY INSTEAD OF 3 BLOCK         3. AS PER TWO BLOCK SUPPLY, LOAD IS ALMOST 1.5 TIMES OF THIS MAX. LOAD OF 3         BLOCK         4. DISCOM WILL RELASE MORE AG-CONNECTIONS IN PRESENT AND COMING YEARS         AND LOAD IS BOUND TO INCREASE         S. GROUNG WATER DEPLETION- LEVELS GOING DOWN INTURN INCREASING UN         AUTHORISED LOAD OF MOTORS.         4. OMMISSIONING OF THIS PROPOSED CAP BANK WILL TAKE ALMOST 1 TO 1.5         YEARS, LOAD WILL INCREASE BY THEN <b>7.0</b> I.e. seve 20/25 MVA transformer is to be installed as per plan thus making <b>total essentive to 50</b> MVA. <b>HOMENDALINE</b>
47	132 KV GSS Pallu	25	0.00	9.63	17.00	32.50	132.00		0.87	0.97	10.65 18	.80 33.:	30 13	34.00	0.87		0.96	5.43	1	I. FURELY AGRICULTURE LOAD AREA         2 CAP BARK PROPOSED AS PER 2 BLOCK SUPPLY INSTEAD OF 3 BLOCK         3. AS PER TWO BLOCK SUPPLY, LOAD IS ALMOST 1.5 TIMES OF THIS MAX. LOAD OF 3         BLOCK         4. DISCOM WILL RELEASE MORE AG-CONNECTIONS IN PRESENT AND COMING YEARS         AND LOAD IS BOUND TO INCREASE         S. GROUND WATER DEPLETION- LEVELS GOING DOWN INTURN INCREASING UN         AUTHORISED LOAD OF MOTORS.         COMMISSIONING OF THIS PROPOSED CAP BARK WILL TAKE ALMOST 1 TO 1.5         YEARS, LOAD WILL INCREASE BY THEN         7. DI no. new 2012 BY MYA transformer is to be installed as per plan thus making.         Stal equacity to 75 MVA.
48	220 KV GSS Bhadra	25	0.00	0.00	0.00	0.00	0.00	0.00	0.00	0.00	4.08 14	.00 33.	78 13	33.00 210.00	0.96		1.00	5.43	1	I. PURELY AGRICULTURE LOAD AREA         2 CAP BARK REPORSED AS PER 2 BLOCK SUPPLY INSTEAD OF 3 BLOCK         3. AS PER TWO BLOCK SUPPLY, LOAD IS ALMOST 1.5 TIMES OF THIS MAX. LOAD OF 3         BLOCK         4. DISCOM WILL RELASE MORE AG-CONNECTIONS IN PRESENT AND COMING YEARS         AND LOAD IS BOUND TO INCREASE         S. GROUNG WATER DEPLETION- LEVELS GOING DOWN INTURN INCREASING UN         AUTHORISED LOAD OF MOTORS.         COMMISSIONING OF THIS PROPOSED CAP BANK WILL TAKE ALMOST 1 TO 1.5         YEARS, LOAD WILL INCREASE BY THEN         VERASE, LOAD WILL INCREASE BY THEN         VERASE OF THIS PROPOSED CAP BANK WILL TAKE ALMOST 1 TO 1.5         YEARS, LOAD WILL INCREASE BY THEN
49 SE (T&C) Ratangarh	220 KV GSS HALASAR	25	0.00	0.00	0.00	0.00	0.00	0.00	0.00	0.00	11.78 23	.00 32.	90 13	37.00 239.00	0.89		0.96	5.43	1	I. FURELY AGRICULTURE LOAD AREA     CAP BANK FROPOSED AS PER 2 ELOCK SUPPLY INSTEAD OF 3 ELOCK     A.S PER TWO BLOCK SUPPLY INSTEAD OF 3 ELOCK     A.DISCOM WILL RELEASE MORE AG-CONNECTIONS IN PRESENT AND COMING YEARS     AND LOAD IS BOUND TO INCREASE     S. GROUNG WATER DEPLETION- LEVELS GOING DOWN INTURN INCREASING UN     AUTHORISED LOAD OF MOTORS.     C. COMMISSIONING OF THIS PROPOSED CAP BANK WILL TAKE ALMOST 1 TO 1.5     YEARS, LOAD WILL INCREASE BY THEN     7. OI no. new 20/25 WAY LANAFORMER IS to be installed as per plan thus making     total capacity to 75 MVA.

								REVISE	D REQUI	REM	ENT OI						ANKS	FOR TH	E FY 202	21-22			
-								FY 2019-	-20			Name	e of Zor	ne : Ajn	ner Zon		020-21						Annexure-B
S.No	Name of Circle	Name of GSS	MVA Capacity (As on 31.01.20 21	Installed Shunt Capacitor Capacity (MVAR) (As on 31.01.21)		Load in MW	voitag	At Maxim Correspond ing Voltage at 132 kV level	Correspond ing Voltage at 220 kV level (For 220 kV GSS)	PF	Switche d on capacity of Shunt Capacito r (MVAR)	Anticipa ted P.F.		pondi ng load in	ponai ng load in	Corres pondi ng P.F.	Corres pondi ng Voltag e at 132 kV level	Correspon ding Voltage at 220 kV level (For 220 kV GSS)	Switched	Anticipa ted P.F.	Shunt Capacitor proposed for financial year 2021-22 (MVAR)	Qty of Capacitor banks after proposed	Remarks / Justification
1		132KV GSS, SAWAR	25	0	4.74	16.71	32.80	131.70	NA	0.96	0.00	1.00	7.16	15.43	32.70	0.91	131.50	NA	0.00	0.99	5.43	1	Power factor in FY 2020-21 has been recorded low i.e. 0.91. Thus for impromevemt of power factor & looking to the future industrial load growth, 5.43 MVAR has been proposed.
2	SE (T&C) AJMER	220 KV GSS Jethana	25	0	8.76	20.56	32.50	133.60	221.60	0.92	0.00	0.99	9.28	21.78	32.70	0.92	131.40	212.30	0.00	0.98	5.43	1	Power factor in FY 2020-21 has been recorded low i.e. 0.92. Thus for impromevemt of power factor & looking to the future industrial load growth, 5.43 MVAR has been proposed.
3		132KV GSS Roopangarh	75	10.86	9.47	37.77	33.00	131.00	NA	0.97	10.86	0.99	10.70	42.68	33.00	0.97	131.00	NA	10.86	0.99	5.43	3	Due to presence of industries near Roopangarh area, inductive load growth has been expected, thus recommending 5.43 MVAR capacitor bank.
4	SE(T&C) BABAI	132KV GSS MAHAPALWAS	50	5.43	14.40	29.74	33.30	130.50	NA	0.90	5.43	0.96	11.86	30.02	32.80	0.93	131.70	NA	5.43	0.98	5.43	2	Agriculture load increasing day by day as area converted from Dark Zone to Normal. Installing 5.43 MVAR will improve power factor considerably.
5		132KV GSS Nangali	50	10.86	6.57	26.22	32.92	131.80	NA	0.97	10.86	1.00	12.91	30.30	32.86	0.92	130.50	NA	5.43	0.998	5.43	3	For improving power factor near to 1 & compensation of 7.5 MVAR is also required.
6		220 KV GSS Khinvsar	100	16.29	26.80	67.81	33.60	126.80	206.20	0.93	14.93	0.96	27.66	69.98	32.60	0.93	127.00	204.80	14.93	0.96	5.43	4	High fertile land, Agriculture inductive load and industrial area is developing, hence for compensation of MVAR, more Bank is required. 1.36 MVAR is presently under outage, which will be rectified soon.
7		132 KV GSS HEESABA	100	10.86	36.76	56.00	33.00	130.00	NA	0.84	0.00	0.94	38.64	75.43	33.00	0.89	128.00	NA	10.86	0.92	5.43	3	The Khinvsar-Heesaba-Narwa region has tendency of increasing agriculture load exponentially due to fertile land. One capacitor bank has been proposed at each GSS i.e Khinvsar, Heesaba & Narwa. Due to nearby vicinity, installation of capacitor banks at Khinvsar & Narwa will definitely have an impact on Heesaba increasing its power factor. Thus only 1 capacitor bank has been proposed at Heesaba.
8	SE(T&C) MERTA	220 KV GSS Kuchera	25	0	9.74	15.08	32.80	131.00	209.00	0.84	0.00	0.96	9.17	18.93	32.10	0.90	117.00	207.00	0	0.98	5.43	1	Since commissioning of GSS i.e. dated 30/12/2015, Capacitor Bank not provided & Augmentation of 20/25 MVA Trf. Proposed in 2022- 23, looking to inductive load in the area Capacitor Banks is Required.
9		132KV GSS Merta Road	75	10.86	18.54	43.51	33.30	131.00	NA	0.92	10.86	0.96	28.83	44.63	32.90	0.84	130.00	NA	0.00	0.96	5.43	3	Power factor will improve considerably after installation of capacitor bank.
10		132KV GSS GOGELAW	25	0	7.86	19.14	33.00	132.00	NA	0.93	0.00	0.99	8.03	20.31	33.00	0.93	131.00	NA	0.00	0.99	5.43	1	Since commissioning of GSS i.e. dated 18/07/2018, Capacitor Bank not provided & Augmentation of 20/25 MVA Trf. Proposed in 2022- 23 & also 3 Nos. of industrial feeders proposed in 2022-23 looking to inductive load in the area Capacitor Banks is Required.
11		132KV GSS Narwa	75	10.86	13.48	41.00	32.50	129.00	NA	0.95	10.86	0.98	13.45	40.91	32.00	0.95	127.00	NA	10.86	0.98	5.43	3	Installed capacity has been increased to 75 MVA in FY 2021-22, thus this GSS will more draw more MVAR in coming time. Hence, despite 0.95 pf, new capacitor bank has been proposed.
12		220KV GSS DANTARAMGARH	75	10.00	11.59	39.73	33.00	131.00	214.70	0.96	10.00	0.99	14.50	36.70	33.50	0.93	131.00	220.30	10.00	0.97	5.43	3	1 no. new fdr. For PHED proposed in 2022-23, hence looking to increasing load Capacitor Bank is required
13		220KV GSS Dhod	100	16.29	7.77	47.69	131.00	132.80	NA	0.99	10.86	1.00	17.07	46.62	33.20	0.94	132.40	214.00	10.86	0.99	5.43	4	Load is expected to increase exponentially in the Dhod-Kudan area in coming times, hence 1 No. of capacitor bank has been proposed.
14	SE(T&C)	132 KV GSS RVPN KUDAN	50	10.86	20.56	29.45	33.00	129.60	NA	0.82	0.00	0.99	10.96	33.36	32.50	0.95	131.30	NA	10.86	0.99	5.43	3	Load is expected to increase exponentially in the Dhod-Kudan area in coming times, hence 1 No. of capacitor bank has been proposed.
15	SIKAR	132 KV GSS, Ranoli	50	10.86	20.40	32.92	33.00	130.00	NA	0.85	0.00	0.99	11.25	34.22	32.50	0.95	130.00	NA	10.86	0.99	5.43	3	25 MVA Trf. Upgradation to 50 MVA Trf. is sanction in 2022-23, there will be total 75 MVA Capacity in Future, looking to increasing load Capacitor Bank is required.
16		132 KV GSS, Water Works, Sikar	75	0	6.54	19.88	32.70	129.80	NA	0.95	0.00	1.00	13.75	30.19	32.50	0.91	131.8	NA	0	0.96	5.43	1	Since commissioning of GSS i.e. dated 31/03/2017, Capacitor Bank not provided, looking to inductive load in the area Capacitor Banks is Required for improvement of pf from 0.91 to 0.96.
17		132KV GSS Piprali	75	10.86	20.42	36.04	32.50	128.10	NA	0.87	0.00	0.99	8.75	34.91	33.30	0.97	129.00	NA	10.86	1.00	5.43	3	For future agriculture & industrial load growth, capacitor bank is needed.
18		132 KV GSS KOTRI	25	0	11.73	18.93	32.80	130.80	NA	0.85	0.00	0.95	9.68	16.31	33.00	0.86	130.00	NA	0	0.97	5.43	1	Since commissioning of GSS in 2019, Capacitor Bank not provided also Augmentation of 25 MVA trf is under progress hence Cap.Bank is required for improving the pf.

								REVISE	ED REQUI	REM	ENT OF	NEW	SHUN	T CAF	PACIT	OR B	ANKS	FOR TH	E FY 20	21-22			
												Name	e of Zor	ne :Ajı	mer Zor								
								FY 2019	-20 num MVAR							FY 20	020-21						Annexure-B
S.No	Name of Circle	Name of GSS	MVA Capacity (As on 31.01.20 21	Installed Shunt Capacitor Capacity (MVAR) (As on 31.01.21)		Load in MW	Voltag e in kV		Correspond ing Voltage	PF	Switche d on capacity of Shunt Capacito r (MVAR)	Anticipa ted P.F.		pondi ng	Corres pondi ng load in KV	Corres pondi ng P.F.	Corres pondi ng Voltag e at 132 kV level	Correspon ding Voltage at 220 kV level (For 220 kV GSS)	Switched on capacity of Shunt Capacitor (MVAR)	Anticipa ted P.F.	Shunt Capacitor proposed for financial year 2021-22 (MVAR)	Qty of	Remarks / Justification
19	SE (T&C) BHILWARA	132 KV GSS RVPN KACHHOLA	25	5.43	5.08	21.02	32.80	128.70	NA	0.97	5.43	1.00	16.20	23.56	32.80	0.82	129.60	NA	5.43	0.91	5.43	2	Power factor in FY 2020-21 has been recorded low i.e. 0.82. Thus for impromevemt of power factor & looking to the future industrial load growth, 5.43 MVAR has been proposed.Also, Augmentation of 25 MVA trf and 6 nos. outgoing feeder is under progress hence Cap.Bank is required.
20		132KV GSS Beegod	50	5.43	8.81	23.85	32.60	131.10	NA	0.94	5.43	0.99	8.25	22.72	32.90	0.94	125.50	NA	5.43	0.99	5.43	2	Complete agriculture load and MVAR is too high during peak time hence Cap.Bank is required.
21		220 KV GSS CHITTORGARH	75	10.86	11.16	26.20	33.30	130.00	207.00	0.92	10.86	0.98	9.70	38.70	33.00	0.97	130.00	206.00	10.86	0.99	5.43	3	For future agriculture & industrial load growth, capacitor bank is needed.
22		132 KV GSS BEGUN	75	10.86	18.23	50.23	33.00	126.00	NA	0.94	10.86	0.97	21.05	58.00	33.00	0.94	125.00	NA	10.86	0.97	5.43	3	Complete agriculture load and 3 nos. bays under progress hence Cap.Bank is required to improve pf from 0.94 to 0.97.
23		132 KV GSS BAROLI	37.5	5.43	6.18	21.18	32.50	130.00	NA	0.96	5.43	1.00	5.99	20.53	32.50	0.96	130.00	NA	5.43	1.00	5.43	2	For future agriculture & industrial load growth, capacitor bank is needed.
24		220 KV GSS SAWA	37.5	5.43	4.59	15.74	32.80	130.20	218.60	0.96	5.43	1.00	8.22	22.66	32.90	0.94	130.50	215.60	5.43	0.99	5.43	2	For future agriculture & industrial load growth, capacitor bank is needed.
25	SE(T&C)	132 KV GSS Dhoriya choraha	25	0	9.12	13.57	32.50	132.50	NA	0.83	0.00	0.96	10.42	20.33	33.30	0.89	131.00	NA	0.00	0.97	5.43	1	Since commissioning of GSS in 2018, Capacitor Bank not provided also Augmentation of 25 MVA trf is under progress hence Cap.Bank is required.
26	CHITTOR	132 KV GSS Bhopalsagar	25	0	8.63	14.54	33.00	130.00	NA	0.86	0.00	0.98	8.66	14.60	32.90	0.86	131.00	NA	0.00	0.98	5.43	1	Since commissioning of GSS in 2018, Capacitor Bank not provided also 1 no. outgoing feeder is under progress hence Cap.Bank is required.
27		132 KV GSS KANERA	25	0	8.61	13.33	32.60	129.20	NA	0.84	0.00	0.97	9.33	14.44	33.00	0.84	122.90	NA	0.00	0.97	5.43	1	Since commissioning of GSS in 2017, Capacitor Bank not provided hence for improving power factor Cap.Bank is required.
28		132 KV GSS Mokhampura	37.5	0	13.71	17.26	31.30	129.40	NA	0.78	0.00	0.90	16.07	26.15	31.42	0.85	128.20	NA	0.00	0.93	5.43	1	Since commissioning of GSS in 2017, Capacitor Bank not provided hence for improving power factor Cap.Bank is required.
29		132 KV GSS Dalot	75	5.43	26.66	38.20	32.70	128.60	NA	0.82	0.00	0.92	31.60	47.02	31.25	0.83	125.00	NA	5.43	0.87	5.43	2	Due to wind power generation p.f. is not maintained hence Cap.Bank is required.
30		132KV GSS Chhoti Sadri	50	10.86	8.55	23.56	33.00	132.50	NA	0.94	5.43	1.00	8.40	28.80	32.20	0.96	127.90	NA	10.86	0.99	5.43	3	Augmentation of 25 MVA trf and 3 nos. outgoing feeder is under progress hence Cap.Bank is required.

	Status	s of repla	acement	t of Porc	elain ins	sulators with F	Polymer insu	lators	As o	n- 09.1	1.202	2
S.No.	Name of Line/voltage/ S/C or D/C	Voltage Level (in kV)	I	ine detail.	S	Polymer (Total target for repalcement despite	be replaced by Polymer (Target for	Progress (Work already completed wrt to present year	Progress (Work already completed wrt to total line)	Schedu comple Replac	tion of	<b>Remarks</b> (If only partial location of the line has planned then may please indicate the location numbers or part kMs of line which have
			Total Length of line (in kM)		Γowers n (Nos)	Total Towers location (Nos)	Total Towers Locations (Nos)	Total Towers Locations (Nos)	Total Towers Locations (Nos)	Start Date	End Date	been planned)
				Tension	Suspensi on							
1	2	3	4	5		6	7	8	9	10	11	12
1												
2												
3												
4												
5												
6 7												
/												

Note:1. Line constructed with Polymer Insulator may please also be indicated in the table

2. Similar separate table shall be formulated for Antifog insulators line as well for line which would be cleaned

3. Lines for whom there is no planning of cleaning or replacement may please also be given in the table but with '--' in planning as well as progress columns

# Annexure VI

Action plan for cleaning of conventional Insulators in polluted stretches_POWERGRID NR-1         Sr       Name of the line       Name of TL Group       Nos. of Locations proposed for cleaning       Nos. of Porcelain Insulator strings to be cleaned (in Nos)       Departmantly/ contract basis.       No. of Days of Outage Required       Tentative Start Date       Tentative Finish Date	2022-23 23.11.2022 Remarks
Sr     Name of the line     Name of TL     Locations     Nos. of Porcelain Insulator strings to be cleaned (in Noc)     Departmantly/     No. of Days of Outage     Tentative Start     Tentative Finish	
	ng/ claeaning completed during SD on
2     400 KV Bassi-Phagi-II     Bassi     37     222     Departmantly     Insulator washindt 22.11.2022	ng/ claeaning completed during SD on
765 kV Gwalior-Phagi I Bassi 9 2/ Departmantly I 15.12.2022 15.12.2022 Diversion work	
765 kV Gwalior-Phagi I     Jaipur     9     14     Departmantly     1     15.12.2022     15.12.2022     Will be done dur Diversion work	ring opportunity Shut down for NHAI
4     765 kV Gwalior-Phagi II     Jaipur     16     64     Departmantly     2     06.12.2022     07.12.2022     Cleaning/ washi	ing shall be done in Dec-22
765 kV Gwalior-Phagi IIBassi1664Departmantly206.12.202207.12.2022Cleaning/ washi	ing shall be done in Dec-22
765 kV Phagi-Bhiwani I     Jaipur     55     20     Departmantly     Not required sin	ice there is no bird in this line area
5 765 kV Phagi-Bhiwani I Bhiwani 52 20 Departmantly 2 11.11.2022 12.11.2022 Cleaning/ washi	ing shall be done in Dec-22
765 kV Phagi-Bhiwani I         Sikar         44         132         Departmantly         2         11.11.2022         12.11.2022         Cleaning/ washing	ing shall be done in Dec-22
	eted in Jul & Aug-22 ing shall be done in Nov-22
	eted in Jul & Aug-22 ing shall be done in Nov-22
	nce there is no pollution in this area
	ce there is no pollution in this area
10     400 kV Sikar-Ratangarh I     Sikar     18     54     Departmantly     Cleaning completion	
11     400 kV Sikar - Ratangarh II     Sikar     18     54     Departmantly     Cleaning completion	
12     400 kV Babai-Sikar-I     Sikar     17     51     Departmantly     Cleaning completion	
	ing shall be done in Dec-22
14     400 kV Nimrana-Sikar-II     Sikar     17     51     Departmantly     Cleaning complete	
15     400 kV Sikar-Bassi I     Sikar     12     36     Departmantly     Cleaning completion	
16     400 kV Sikar-Bassi II     Sikar     12     36     Departmently     Cleaning complete       17     400 kV Sikar-Bassi II     Detail     26     70     Detail     Cleaning complete	
17     400 kV Sikar-Bassi I     Bassi     26     78     Departmently     Cleaning complete       18     400 kV Sikar-Bassi I     Bassi     26     78     Departmently     Cleaning complete	
18     400 kV Sikar-Bassi II     Bassi     26     78     Departmantly     Cleaning completion	eted in Oct-22
19     765 kV Koteshwar-Meerut-I     Roorkee     51     285     Contract basis     4     05.12.2022     08.12.2022	een initated vide E office no
II 201765 kV K oteshwar-Meerut-II I Roorkee I 50 I 275 I Contract basis I 4 I 0912 2022 I 1212 2022 I *	cen initated vide E office no
20         700 kV Robinul Metul II         Robine         50         210         Contract basis         4         0511212022         1211212022         545745           21         400 kV Dehradun-Bagpat TL         Roorkee         50         280         Contract basis         2         13.12.2022         14.12.2022         545745	
22         400 kV Dehradun-Roorkee TL         Roorkee         30         151         Contract basis         1         15.12.2022         15.12.2022	
23         400 kV Saharanpur-Bagpat TL         Roorkee         40         211         Contract basis         2         16.12.2022         17.12.2022	

24	400 kV S/C Hisar-Bhiwadi line-I	Hisar	2	2	Departmantly	1	15.12.2022	1 1612/2022	shall be done during SD for Stringing of 400 kV D/C Mahendragarh-Bhiwani TL at Loc.39/0-40/0
25	220 kV D/C Hisar-Hisar IA I&II	Hisar	1	1	Departmantly				Cleaning completed on 08.09.2022

Note: In addition to above line insulator cleaning also carried out in following lines

26	500KV HVDC Balia- Bhiwadi Pole-1	Bhiwadi	Departmantly		Cleaning/washing of insulators completed in Sept-22 during opportunity SD
		Ballabhgarh	Departmantly		Cleaning/washing of insulators completed in Sept-22 during opportunity SD
27		Bhiwadi	Departmantly		Cleaning/washing of insulators completed in Sept-22 during opportunity SD
	500KV HVDC Balia- Bhiwadi Pole-2	Ballabhgarh	Departmantly		Cleaning/washing of insulators completed in Sept-22 during opportunity SD
28	500KV HVDC Rihand- Dadri Pole-1	Dadri	Departmantly		Cleaning/washing of insulators completed in NOV- 22 during opportunity SD
29	500KV HVDC Rihand- Dadri Pole-2	Dadri	Departmantly		Cleaning/washing of insulators completed in NOV - 22 during opportunity SD

			Updated	I Status o	of Replacem	ent of Por	celain Insu	lators with	Polymer	Insulator	s in Tran	smission	ines of Pov	ver Grid, I	NR-1, Delhi		
A)							Planning	g for Insulat	or Replace	ment as on	date 23.11.	2022					
SI.No.	Name of Line/voltage/S/C or D/C	Name of	Voltage Level (in		Line details		Insulators to b Polymer (Tot replacement des in any	al target for pite completion year)	Polymer (Targ ye	ar)	Progress (V completed wr targ	t present year get)	Progress (Wo completed wr	t total line)	Schedule for Replac	•	Remarks
SI.NO.	Name of Line/Voltage/3/C of D/C	TL Group	kV)	Total	Total Towers I	ocation (Nos)	Total Towe	rs location	Total Towe	ers location	Total Towe	ers location	Total Tower	s location			Reliaiks
			κν)	Length of line (in km)	Susp. Tower (Nos)	Tension Tower (Nos)	Susp. Tower (Nos)	Tension Tower (Nos)	Susp. Tower (Nos)	Tension Tower (Nos)	Susp. Tower (Nos)	Tension Tower (Nos)	Susp. Tower (Nos)	Tension Tower (Nos)	Start Date	End Date	
1	2		3	4	5	6	7	8	9	10	11	12	13	14	15	16	
1	GWALIOR-PHAGI I	Jaipur	765 kV	306.2	1416	424	1416	424	0	0	0	0	1416	424			No procelain Insulator in these line under
2	GWALIOR-PHAGI I & II	Jaipur	765 kV		1242	345	1242	345	0	0	0	0	1242	345			Jaipur South TLM jurisdiction.
3	GWALIOR-PHAGI II	Jaipur	765 kV	311.3	1587	345	1587	345	0	0	0	0	1587	345			
4	PHAGI-BHIWANI I	Sikar	765 kV	271.6	352	84	0	0	0	0	0	0	0	0			Replacement not required as no pollution
5	PHAGI-BHIWANI II	Sikar	765 kV	278.0	352	84	0	0	0	0	0	0	0	0			zone & shall be remained under observation. Cleaning is scheduled in Dec'22
6	AGRA-JAIPUR(S)- I	Bassi	400	254.4	297	113	297	113	0	113	84	0	297	0			Suspension Insulators replaced with polymer. However tension insulator are kept under
7	AGRA-JAIPUR(S)- II	Bassi	400	254.4	297	113	297	113	0	113	84	0	381	0			observation, since there is no history of tripping due to pollution in tension insulators.
8	AGRA-SIKAR-I	Sikar	400	385.8	243	81	0	0	0	0	0	0	0	0			Replacement not required as no pollution zone. Cleaning already done in Aug'22.
9	AGRA-SIKAR-II	Sikar	400	393.9	568	223	0	0	0	0	0	0	0	0			Further in the upcoming S/D again cleaning is scheduled in Nov'22.
10	AGRA-SIKAR-I	Neemrana	400	385.8	152	72	152	72	0	22	152	50	152	50			at present these 22 nos is under observation and replacement will be carried out as per need. However cleaning will be done if any
11	AGRA-SIKAR-II	Neemrana	400	385.8	152	72	152	72	0	22	152	50	152	50			insulator found polluted.
12	BASSI-PHAGI-I	Bassi	400	48.0	355	127	0	0	0	0	0	0	0	0			Replacement not required as no pollution
13	BASSI-PHAGI-II	Bassi	400	48.0	355	127	0	0	0	0	0	0	0	0			zone and shall be kept under observation Cleaning is Completed in Nov'22
14	SIKAR-BASSI I	Sikar	400	170.0	91	30	0	0	0	0	0	0	0	0			Replacement not required as no pollution
15	SIKAR-BASSI II	Sikar	400	170.0	91	30	0	0	0	0	0	0	0	0			zone and shall be kept under observation Cleaning is completed in Oct'22
16	MEERUT-KOTESHWER-I	Meerut	765	178.7	137	34	137	34	0	0	0	0	137	34			Completed
17	MEERUT-KOTESHWER-II	Meerut	765	175.6	141	29	141	29	28	4	0	0	113	25			Replacement not required as no pollution zone and shall be kept under observation
18	MEERUT-KOTESHWER-I	Roorkee	765	178.7	78	103	78	18	0	18	0	0	78	0			Replacement not required as no pollution
19	MEERUT-KOTESHWER-II	Roorkee	765	175.6	86	92	78	24.5	0	24.5	0	0	78	0			zone and shall be kept under observation
20	MEERUT-KOTESHWER-I	Koteshwar	765	178.7	14	90	14 7	25	6	17	0	0	8	8			Replacement not required as no pollution zone and shall be kept under observation
21 22	MEERUT-KOTESHWER-II NIMRANA-BABAI	Koteshwar Neemrana	765 400	175.6 85.3	7 115	93 35	0	38 0	7 0	32 0	0	0	0	6 0			Replacement not required as no pollution zone and shall be kept under observation
23	BABAI-SIKAR-I	Sikar	400	95.2	220	103	0	0	0	0	0	0	0	0			Replacement not required as no pollution
24	NIMRANA-SIKAR-II	Sikar	400	175.9	220	103	0	0	0	0	0	0	0	0			zone and shall be kept under observation Cleaning is completed in Oct'22
25	SIKAR-Ratangarh I	Sikar	400	76.4	150	60	0	0	0	0	0	0	0	0			Replacement not required as no pollution zone and shall be kept under observation
26	SIKAR-Ratangarh II	Sikar	400	76.4	150	60	0	0	0	0	0	0	0	0			Cleaning completed in Sept'22
27	Bagpat-Dehradun	Roorkee	400	164.0	258	97	114	48	114	48	0	0	0	0			Cleaning done under observation

28	Roorki-Dehradun	Roorkee	400	79.5	56	14	56	14	56	14	0	0	0	0		Cleaning uone under observation
1 20	500 kV HVDC B-B P1 (Under Ballabgarh TL jurisdiction)	Ballabgarh	500kV	128.0	276	70	276	70	0	0	276	0	276	0		Suspension Insulators replaced with polymer. However tension insulator are kept under observation, since there is no history of
1 30	500 kV HVDC B-B P2 (Under Ballabgarh TL jurisdiction)		500kV	128.0	276	70	276	70	0	0	276	0	276	0		tripping due to pollution in tension insulators.Cleaning completed in Sept-22

### Status of replacement of Porcelain insulators with Polymer insulators in POWERGRID, NR-2 (as on 09.11.2022)

Annexure-B	.11
Annie Adre D	

S.No.	Name of Line/voltage/ S/C or D/C	Voltage Level (in kV)	Li	ine details		Insulators to be replaced by Polymer (Total target for repalcement despite completion in any year)	be replaced by Polymer (Target for Present year)	Progress (Work already completed wrt to present year target)	(Work already		completion of rement	(If only partial location of the line has planned then may please indicate the location numbers or part kMs of line which have been
			Total Length of line (in kM)	Total Towers location (Nos)		Total Towers location (Nos)	Total Towers Locations (Nos)	Total Towers Locations (Nos)	Total Towers Locations (Nos)	Start Date	End Date	planned)
				Tension	Suspension							
1	2	3	4	5	6	7	8	9	10	11	12	13
1	400kV Banala-Parbati-3 and 400kV Banala - Hamirpur TL simultaneously	400	2.252	7	0	7	7	0	0	01.12.2022	04.12.2022	Only pilot string of both multicircuit towers to be replaced
2	400kV Banala-Koldam and 400kV Banala- Amritsar TL simultaneously	400	0.845	3	0	3	3	0	0	01.12.2022	04.12.2022	on alternate day basis
3	400kV Banala-Nalagarh TL	400	48.078	4	0	4	4	0	0	05.12.2022	08.12.2022	
4	400kV Banala-Parbati-2 TL	400	0.814	4	0	4	4	0	0	05.12.2022	08.12.2022	
5	400kV Banala-Parbati-3	400	2.252	7	0	7	7	0	0	05.12.2022	12.12.2022	
6	400kV Sainj-Parbati-3	400	2.252	7	0	7	7	0	0	05.12.2022	12.12.2022	
7	400kV Banala Amritsar TL	400	251.000			20	20	0		21.12.2022	30.12.2022	
8	400kV Banala Hamirpur TL	400	75.247	728		28	28	0		21.12.2022	30.12.2022	46 nos towers Pilot strings to be replaced.
9	400kV Hamirpur Jalandhar TL	400	137.700			6	6	0	671	26.12.2022	30.12.2022	
10	400 KV Banala-Amritsar TL LILO at Hamirpur	400	Incld in S No. 8			3	3	0		28-12-2022	30-12-2022	02 nos towers Pilot strings to be replaced.
				760		89	89	0	671			

## Status of replacement of Porcelain insulators with Polymer insulators in POWERGRID, NR-3 (as on 09.11.2022)

#### Annexure-B.II

S. No.	Volta Name of Line/voltage/ S/C or D/C Level kV)		n Total Total Towers			Insulators to be replaced by Polymer (Total target for repalcement despite completion in any year)	Insulators to be replaced by Polymer (Target for Present year)	Progress (Work already completed wrt to present year target)	Progress (Work already completed wrt to total line)	Schedule for of Repla		Remarks (If only partial location of the line has planned then may please indicate the location numbers or part kMs of line which have been planned)
			Total Length of line (in kM)			Total Towers location (Nos)	Total Towers Locations (Nos)	Total Towers Locations (Nos)	Total Towers Locations (Nos)	Start Date End Date		
				Tension	Suspension							
1	2	3	4	5		6	7	8	9	10	11	12
1	400kV Allahabad – Fatehpur 1 & 2	400	139.73	86	294	58	58	0	0	21.11.22	30.11.22	LILO portion is planned Loc No - 1-58
2	400kV Fatehpur - Mainpuri 1 & 2	400	260.05	133	476	53	53	0	0	21.11.22	30.11.22	LILO portion is planned Loc No - 1-53
3	765kV Gaya Ballia	765	70.656	80	116	16	16	0	0	Jan'23	Jan'23	
4	400kV Singrauli Allahabad 1	400	225.28	188	425							
5	400kV S/C Kanpur Agra	400	234.21	135	512	5	5	0	0	March'23	March'23	

Note:1. Line constructed with Polymer Insulator may please also be indicated in the table

2. Similar separate table shall be formulated for Antifog insulators line as well for line which would be cleaned

3. Lines for whom there is no planning of cleaning or replacement may please also be given in the table but with '--' in planning as well as progress columns

SI. No.	Name of Transmission Line	Owner Name	Cleaning Status	Plan for replacing the Porcelain Insulators with Polymer Insulator
1	220 kV D/C Hatkoti to Gumma Transmission Line-26 Km	HPPTCL (STU-HP)	Nil.	
2	400kV D/C LILO of Jhakri-Panchkula at Gumma-3 Km	HPPTCL (STU-HP)	Nil.	
3	220 kV D/C D/C Sunda to Hatkoti Transmission Line-23 Km	HPPTCL (STU-HP)	Nil.	
4	220 kV D/C Kashang to Bhaba Transmission Line-39 Km	HPPTCL (STU-HP)	Nil.	
5	220 kV S/C Khodri to Majri Transmission Line- 70 Km	HPPTCL (STU-HP)	Nil.	
6	220 kV D/C Line on 400 kV towers from PGCIL Reru to 220/66 kV Substation at Upperla Nangal -3.3 Km	HPPTCL (STU-HP)	Nil.	
7	220 kV D/C Line from Kunihar to Panchkula-31 Km	HPPTCL (STU-HP)	Nil.	
8	220 kV S/C Lahal to Budhil Transmission Line- 1.8 Km	HPPTCL (STU-HP)	Nil.	
9	220 kV D/C Karian to Rajera Transmission Line (One Circuit)-3.8 Km	HPPTCL (STU-HP)	Nil.	
10	220 kV S/C Thein Dam to Jassure Transmission Line-26 Km	HPPTCL (STU-HP)	Nil.	No
11	220 kV D/C Phojal to Patlikuhal LILO line-7 Km	HPPTCL (STU-HP)	Nil.	
12	220 kV D/C Charor to Banala Transmission Line-18 Km	HPPTCL (STU-HP)	Nil.	
13	220 kV S/C Dehar to Kangoo Transmission Line-4.1 Km	HPPTCL (STU-HP)	Nil.	
14	220KV D/C Uperla Nangal to Baddi.	HPSEBL (DISCOM-HP)		1
15	220KV Baddi to Mandhala	HPSEBL (DISCOM-HP)		
17	220KV D/C Bhaba - Kotla	HPSEBL (DISCOM-HP)	Cleaning done at the time of	
18	220 kV Lilo Line Hamirpur Nehrian	HPSEBL (DISCOM-HP)	preventive maintenance.	
19	220 kV Kangoo Rauri	HPSEBL (DISCOM-HP)		

## Detail of lines having Porcelain Insulator in Himachal Pradesh along with Cleaning Status

PROPOSED SHUTDOWN FOR THE WORK OF WASHING OF INSULATORS STRINGS IN VARIOUS 400kV LINES OF PST	CL
---	----

Sr. No.	Name of Line	Proposed D	ate And Time	No. of Shutdown Days	
51. NO.	indine of Line	From Date	To Date	No. of sholdowil bays	
1	Rajpura-Nakodar Ckt-2	16.11.2022	21.11.2022	6	
2	NPL- Rajpura Ckt-1	22.112022	23.112022	2	
3	NPL- Rajpura Ckt-2	24.112022	25.112022	2	
4	Rajpura- Dhuri Ckt-1	26.112022	29.112022	4	
5	Dhuri- Talwandi Saboo Ckt-1	30.11.2022	03.12.2022	4	
6	Nakodar-Moga	04.12.2022	06.12.2022	3	
7	Muktsar-Makhu Ckt-2	07.12.2022	10.12.2022	. 4	
8	Makhu-Amritsar Ckt-2	11.12.2022	14.12.2022	4	
	Total				

This is for your information pl. Necessary appreil may be got from Occ/wRBC lu \_...

1, Engine P.S.T.C.L., Litura.

S.No.	Name of Line/voltage/ S/C or D/C	Voltage Level (in kV)	Level (in	Level (in	Level (in	Level (in	Level (in	Level (in		Line details	5	Insulators to be replaced by Polymer (Total target for replacement despite completion in any year)	Insulators to be replaced by Polymer (Target for Present year)	Progress (Work already completed wrt to present year target)	Progress (Work already completed wrt to total line)	Schedule for o Replac	•	Remarks (If only partial location of the line has planned then may please indicate the location numbers or part kMs of line which have been
			Total Length of line (in		ers location Suspensio n	Total Towers location (Nos)	Total Towers Locations (Nos)	Total Towers Locations (Nos)	Total Towers Locations (Nos)	Start Date	End Date	planned)						
1	2	3	4		5	6	7	8	9	10	11	12						
1	220 KV PGCIL (Bhiwadi)- Khushkhera D/C line	220	10.775	29	16							Dise Cleaning file up day						
2	220 KV PGCIL (Neemrana)- Khushkhera S/C line	220	56.5	42	134							Disc Cleaning file under process & the work will be completed by 15.12.2022						
3	220 KV Khushkhera Alwar/ Kishaangarh Bas D/C line	220	37.22	39	107							13.12.2022						
4	220 KV Bhiwadi – PGCIL CKT-I S/C	220 KV	7.766	15	20	17	5	0	NIL	01.01.2023	31.12.2026	Shutdown limitations due to load constraints						
5	220 KV Bhiwadi – PGCIL CKT-II S/C	220 KV	10.131	13	25	17	5	0	NIL	01.01.2023	31.12.2026	in this area.Cleaning done on yearly basis for suspension towers						

# Status of replacement of Porcelain insulators with Polymer insulators of Rajasthan State

6	220 KV MIA-BTPS Line	220 KV	131.7	62	370	NIL	NIL	NIL	NIL	_	_	Due to the low ground clearance of live conductor at Delhi, Faridabad and Ballabhgarh area, therefore porcelain insulator can not be replaced with polymer insulator. Cleaning of Disc insulator string will be done upto 31.12.2022
7	220kV D/C Beawar-KTPS	220kV	190	30	108	138	32 nos. (560- 528)					on por line patrolling
8	220kV D/C Beawar- Gulabpura line	220kV	51.5	30	108	160	32 nos. (560- 528)					as per line patrolling under jurisdiction of 220kV GSS, Beawar
9	220kV S/C Beawar- Bhilwara line (D/C +S/C)	220kV	93	22	119	141	22 nos. (228- 250)					

Annexure-B.II

#### Status of replacement of Porcelain insulators with Polymer insulators (as on 09.11.2022)

SI. No.	Name of Line/voltage/ S/C or D/C	Voltage Level (in kV)		Line details		by Polymer (Total target by Polymer (Target for con		Progress (Work already completed wrt to present year target)	Progress (Work already completed wrt to total line)			Remarks (if only partial location of the line has planned then may place indicate the location numbers or part kNP place indicate the location numbers or part kNP	
			Total Length of line (in KM)	Total Tow	ers location (Nos)	Total Towers location (Nos)	Total Towers Locations (Nos)	Total Towers Locations (Nos)	Total Towers Locations (Nos)	Start Date	End Date		
	S			Tension	Suspension		8		S:	5		.C	
1	2	3	4	5		6	7	8	9	10	11	12	
1	765 kV S/C (QUAD) Bara - Mainpuri Transmission Line CKT-II	765 kV	377.415	256	643	0	0	0	0				
2	400 kV D/C (QUAD) Mainpuri-Aligarh Transmission Line CKT-I	400 kV	93.254	52	167	0	0	0	0				
3	400 kV D/C (QUAD) Mainpuri-Aligath Transmission Line CKT-II	400 kV	93.254		1		ò		÷				
3	400 kV D/C (Twin) Mainpuri to Mainpuri PG Transmission Line CKT-I	400 kV	22.66	37	31	0	0	0	0	2	ć	0	
4	400 kV D/C (Twin) Mainpuri to Mainpuri PG Transmission Line CKT-II	400 kV	22.66	2	1.5	2.5	3		8	20	C		
4	400 kV D/C (Twin) Orai - Mainpuri Transmission Line CKT- I	400 kV	23.07	40	27	0	0	0	0	55		<	
5	400 kV D/C (Twin) Orai - Mainpuri Transmission Line CKT- II	400 kV	23.07	6									
5	400 kV D/C (QUAD) Rewa Road-Meja Trannission Line - (Rewa Rd - Meja CKT)	400 kV	34.25	41	50	0	0	0	0		c		
6	400 kV D/C (QUAD) Rawa Road-Meja Tranmission Line (Rewa Rd - Masauli CKT) up to LILO POINT (Total Line	400 kV	32.66	S	34		s		0 %	9	6	0	
7	Length:65.56 KM ) 400 KV D/C (QUAD) Rewa Road-Meja Trammission Line (Masauli LILO Point - Meja) (Total Line Length: 33.66 KM)	400 kV	1.59		12	2			8	2			
8	400 kV D/C (QUAD) Bara - Meja Transmission Line CKT-I	400 kV	32.33	31	52	0	0	0	0	5.			
9	400 kV D/C (QUAD) Bara - Meja Transmission Line CKT-II	400 kV	32.33										
10	400 kV S/C (Twin) Obra-Rewa Road Transmission Line (Total Line Length: 178.9 KM )	400 kV	0.3	2		0	0	0	0				
ii	400 kV S/C (Twin) Rewa Road-Panki Transmission Line (Total Line Length:209.67KM)	400 kV	0.3										
	Total OKT KM Line	0 8	789.143	459	970	0	0	0	0	0	0		

Note: 1. Line constructed with Polymer Insulator may please also be indicated in the table 2. Similar separate table shall be formulated for Antifog insulators line as well for line which would be cleaned 3. Lines for whom there is no planning of cleaning or replacement may please also be given in the table but with '--' in planning as well as progress columns

#### Status of replacement of Porcelain insulators with Polymer insulators (as on 09.11.2022)

S. No.	Name of Line/voltage/ S/C or D/C	Voltage Level (in kV)	Lin Total Length of line (in kM)	e details Total Tc location		Insulators to be replaced by Polymer (Total target for repalcement despite completion in any year) Total Towers location (Nos)	for Present year)	Progress (Work already completed wrt to present year target) Total Towers Locations (Nos)	completed wrt	Schedule for c Replace Start Date		<b>Remarks</b> (If only partial location of the line has planned then may please indicate the location numbers or part kMs of line which have been planned)
				Tension	Suspension							
1	2	3	4	5		6	7	8	9	10	11	12
1	220kV Gopalpur- wazirabad	220	4.3	12	7							
2	220kV Geeta Colony - Patparganj	220	4.4	13	6							
3	220kV IP- RPH	220	1.5	10	0	1						
	220kV IP- Pragati	220	1.9	9	0				N.A.			
5	220kV Pragati- GT	220	0.2	2	0	1			1 4.2 1.			
6	220kV Gopalpur - Subzi Mandi	220	7.3	34	0							

Note:1. Line constructed with Polymer Insulator may please also be indicated in the table

2. Similar separate table shall be formulated for Antifog insulators line as well for line which would be cleaned

220

220

3. Lines for whom there is no planning of cleaning or replacement may please also be given in the table but with '--' in planning as well as progress columns

23

49

3

9

Remark:

7

8

1) All other lines except these 8 has already been converted with polymer insulators.

2)Washing has been done on all these lines before 15 of November.

3) 220kv kV IP-PPG and Gopalpur – Subzi Mandi lines will be converted to HTLS with polymer insulators in year 2023-24.

5.7

6.4

4) For other lines data may be taken from planning deptt.

220kV Wazirabad- Kashmeri Gate

220kV Mehrauli- Vasant kunj

#### Annexure-B.II

Name of Station	Installed Capacity (MW)	Average Error as compared with schedule (Act-Schd) *100/AVC	% of time error is more than 15% as compared with schedule	Average Error as compared with forecast (Act-Frcst) *100/AVC	% of time error is more than 15% as compared with forecast
Azure Power Forty Three	600	15.06%	33.84%	12.45%	31.48%
AHEJ4L_S_FTG1	600	1.72%	0.00%	58.71%	95.56%
ASEJOPL_S_FTG2	420	54.43%	95.70%	60.18%	91.26%
NTPC Kolayat	400	20.30%	50.35%	18.63%	47.30%
AHEJOL_S_FTG2	360	17.90%	52.43%	57.31%	92.09%
ASunceEPL_BKN	350	85.59%	89.74%	90.45%	96.67%
Bhadla Clean Solar Power	300	28.66%	55.89%	20.28%	66.16%
Tata Power Renewable Energy	300	19.99%	65.88%	19.18%	55.20%
SBE6PL	300	21.04%	60.06%	18.87%	57.42%
ERCPL_FTG2	300	16.93%	48.82%	18.09%	62.69%
RSWPL3_FTG2	300	16.83%	50.49%	16.64%	59.78%
RSEJ3L	300	17.54%	57.28%	15.35%	47.71%
AHEJ2L_S_FTG2	300	16.24%	45.77%	15.01%	42.44%

AHEJ3L_S_FTG2	300	18.28%	62.14%	13.89%	37.45%
A41PL_BHDL	300	23.00%	56.31%	23.44%	71.15%
RSBPL_FTG2	300	18.84%	54.51%	16.04%	52.01%
ARP1PL_BKN	300	17.09%	44.38%	14.28%	40.92%
RSUPL_FTG2	300	16.96%	45.08%	15.20%	49.51%
AvSusRJPPL_BKN	300	15.97%	43.00%	12.62%	33.01%
TS1PL	300	11.47%	31.48%	12.29%	32.18%
AHPPL	300	17.60%	44.80%	16.38%	41.75%
ABC Renewables	300	20.74%	46.32%	19.82%	48.96%
ASEPL	300	20.73%	51.60%	18.20%	53.95%
NTPC Nidaan	296	22.55%	73.51%	16.01%	48.68%
Azure Maple	257	9.35%	23.16%	10.01%	26.49%
ACME POWER	250	21.79%	51.32%	17.45%	43.13%
Renew Bikaner	250	15.46%	41.75%	12.60%	34.12%
Mahindra Renewable Energy	250	21.26%	71.15%	20.17%	52.84%
CSP Jodhpur	250	20.63%	53.54%	19.60%	47.57%
MSUPL	250	18.98%	53.81%	16.76%	41.05%
Avada Rjhns	240	14.83%	39.25%	11.26%	30.65%
DSNTPC_FTG2	240	37.11%	67.27%	12.56%	31.62%
TPGEL	225	27.31%	56.73%	19.94%	41.61%

SBSRPC11PL_FTG2	212.5	17.10%	40.92%	16.31%	40.78%
Bhadla Adani Azure Power	200	20.49%	54.92%	16.53%	51.32%
Bhadla Soft Bank Power	200	28.32%	71.43%	20.28%	60.75%
ARERJL	200	40.70%	100.00%	40.92%	100.00%
RSRPL_BKN	150	11.62%	28.29%	10.90%	21.64%